U.S. Department of Justice Office of Justice Programs Bureau of Justice Statistics



Drugs and Crime Facts, 1988

Drug use and criminal offenders 3

Trends in offender drug use 4

Arrests and seizures 5

Prosecution and sentencing of drug law violators 6

Time served in prison by drug offenders 8

Drug offenders in correctional populations 9

Drug offender profiles 10

Public opinion about drugs 11

Drug use in the general population 14

Source notes 16

BJS mailing lists 17

For more information call

Drugs & Crime Data

Data Center & Clearinghouse for Drugs & Crime



Illicit drugs— Cultivation to consequences

The worldwide drug business

Cultivation & production Foreign Domestic

Distribution
Export
Transshipment
Import into U.S.

Finance Money laundering Profits

The fight against drugs

Enforcement
Border interdiction
Investigation
Seizure & forfeiture
Prosecution

Consumption reduction Prevention Education Treatment

Consequences of drug use

Abuse Addiction Overdose Death

Crime
While on drugs
For drug money
Trafficking

Impact on justice system

Social disruption

The Data Center & Clearinghouse for Drugs & Crime is funded by the Bureau of Justice Assistance and directed by the Bureau of Justice Statistics of the U.S. Department of Justice.

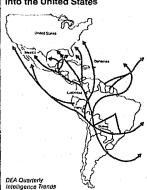
Major heroin smuggling routes into the United States DEA Quarterly Intelligence Trends

One free phone call can give you access to a growing data base on drugs & crime

The new Data Center & Clearinghouse for Drugs & Crime is managed by the Bureau of Justice Statistics To serve you, the center will —

- Respond to your requests for drugs and crime data.
- Let you know about new drugs and crime data reports.
- . Send you reports on drugs and crime.
- Conduct special bibliographic searches for you on specific drugs and crime topics.
- Refer you to data on epidemiology, prevention, and treatment of substance abuse at the National Clearinghouse for Alcohol and Drug Information of the Alcohol, Drug Abuse, and Mental Health Administration.
- Publish special reports on subjects such as assets forfeiture and seizure, economic costs of drug-related crime, drugs and violence, drug laws of the 50 States, drug abuse and corrections, and innovative law enforcement reactions to drugs and crime.
- Prepare a comprehensive, concise report that will bring together a nch array of data to trace and quantify the full flow of Illicit drugs from cultivation to consequences.

Major cocaine smuggling routes into the United States



Call now and speak to a specialist in drugs & crime statistics:

1-800-666-3332

Or write to the Data Center & Clearinghouse for Drugs & Crime 1600 Research Boulevard Rockville, MD 20850



Drugs and Crime Facts, 1988

Drug use and criminal offenders 3
Trends in offender drug use 4
Arrests and seizures 5
Prosecution and sentencing
of drug law violators 6
Time served in prison by drug offenders 8
Drug offenders in correctional populations 9
Drug offender profiles 10
Public opinion about drugs 11
Drug use in the general population 14
Source notes 16
BJS mailing lists 17

For more information call or write:

Data Center and Clearinghouse for Drugs and Crime 1600 Research Boulevard Rockville, MD 20850 1-800-666-3332 NCJRS

OCT 24 1989

ACQUISITIONS

U.S. Department of Justice
Office of Justice Programs
Bureau of Justice Statistics

Joseph M. Bessette Acting Director

Single copies of any report cited here or any other BJS publications can be ordered from the Data Center and Clearinghouse, for Drugs and Crime, 1600 Research Boulevard, Rockville, MD 20850, toll-free 800-666-3332 (local number 301-251-5500). Please order using NCJ numbers listed in the sources, page 16. Postage and handling are charged for bulk orders.

Public-use tapes for BJS data sets and other criminal justice data are available from the National Archive of Criminal Justice Data, P.O. Box 1248, Ann Arbor, MI 48106 (313-763-5010).

The Assistant Attorney General, Office of Justice Programs, coordinates the activities of the following program offices and bureaus: the Bureau of Justice Statistics, National Institute of Justice, Bureau of Justice Assistance, Office of Juvenile Justice and Delinquency Prevention, and the Office for Victims of Crime.

NCJ-118312 September 1989 U.S. Department of Justice

National Institute of Justice

National Institute of Justice

This document has been reproduced exactly as received from the person or organization originating it. Points of view or opinions stated in this document are those of the authors and do not necessity.

person or organization originating it. Points of view or opinions stated in this document are those of the authors and do not necessarily represent the official position or policies of the National Institute of Justice.

Permission to reproduce this contain has been granted by Public Domain/OJP/BJS

U.S. Department of Justice to the National Criminal Justice Reference Service (NCJRS).

sion of the converges owner

Further reproduction outside of the NCJRS system requires permis

BJS reports on . . .

Drugs

Many BJS programs produce data on drug law enforcement, drug offenders, and drugs and crime. For example —

- court processing studies compare sentences given to drug offenders with those given to other offenders
- reports on State prisoners, jail inmates, and incarcerated youth include data on their histories of drug use and drug offenses
- the second edition of Report to the Nation on crime and justice adds drug statistics not covered in the first edition
- the annual BJS Sourcebook of criminal justice statistics presents data on drug use in the general population and on public opinion toward drugs and enforcement of drug laws
- the National Conference on Punishment for Criminal Offenses, November 1987, released findings from a BJS public opinion poll of American attitudes on the seriousness of various drug and non-drug crimes and on appropriate punishment for persons committing them.

During fiscal 1988 BJS published five Special Reports and one Bulletin with information on drug use and crime and on drug law enforcement:

- Time served in prison and on parole, 1984 (BJS Special Report, December 1987) compared the amount of time served by drug offenders vs. other offenders.
- Profile of State prison inmates, 1986 (BJS Special Report, January 1988) revealed that more than a third of State prison inmates had been under the influence of a drug at the time of their offense.
- Tracking offenders, 1984 (BJS Bulletin, January 1988) presented Offender-Based

Transaction Statistics (OBTS) data on criminal justice processing of felony offenders, including drug offenders, in 11 States. The States supplying OBTS data for this report were Alaska, California, Delaware, Georgia, Minnesota, Missouri, Nebraska, New York, Ohio, Pennsylvania, and Virginia.

- Drug law violators, 1980-86: Federal offenses and offenders (BJS Special Report, June 1988) reported a 134% increase from 1980 to 1986 in the number of defendants convicted of Federal drug law violations in Federal courts.
- Drug use and crime: State prison inmate survey, 1986 (BJS Special Report, July 1988) reported on the temporal progression of inmates' drug and criminal careers.
- Survey of youth in custody, 1987 (BJS Special Report, September 1988) found that half the drug-using offenders in State juvenile institutions began using drugs at age 12 and younger.

In fiscal 1988, with funding from the Bureau of Justice Assistance, BJS established the Data Center & Clearinghouse for Drugs & Crime to provide policymakers, criminal justice practitioners, researchers, and the general public with ready access to understandable information on drug law violations and drug-related law enforcement. The clearinghouse is a central source of data from diverse Federal, State, and local agencies as well as the private sector.

The Data Center & Clearinghouse is coordinating with, and referring persons to, the National Clearinghouse for Alcohol and Drug Information (NCADI) established by the Alcohol, Drug Abuse, and Mental Health Administration (ADAMHA), which focuses on epidemiological, prevention, and treatment

BJS reports on ...

aspects of the substance abuse problem. The Data Center & Clearinghouse for Drugs & Crime has two major components: Data user services and data analysis and evaluation.

Data user services include ---

- determining the specific needs of policymakers, government micials, and others in need of drug data
- assembling drug enforcement data reports and announcing their availability through the clearinghouse
- maintaining a toll-free 800 number staffed with qualified statistical personnel
- filling requests for specific drug enforcement data reports
- advising users of the availability of the data they seek and suggesting alternative sources when the requested data are not available.

Data analysis and evaluation include —
evaluating existing drug data for statistical
quality and utility for policymaking and reporting on methodological flaws

- · identifying gaps in drug data
- preparing special analyses of existing drug data to inform Federal policymakers on topics of immediate Federal drug policy concern
- preparing a comprehensive report (modeled on the BJS Report to the Nation on crime and justice) that will assemble drug data from various sources into a single, easy-to-understand, comprehensive, and readily available reference volume.

During fiscal 1988 the Data Center

- & Clearinghouse ---
- prepared *Drugs and crime: A guide to*BJS data (February 1988); it presents exist-

ing BJS data on the subject from diverse BJS reports

- developed a conference display for use at professional meetings
- produced and widely distributed a brochure describing the Data Center & Clearinghouse
- developed and widely distributed a Rolodex card with the clearinghouse address and toll-free telephone number
- mailed personalized letters announcing the opening of the clearinghouse to all governors, State atterneys general, State criminal justice planning and statistical agencies, criminal justice editors, and public interest groups
- held meetings of potential clearinghouse users and researchers and statisticians working with drug and crime data
- made courtesy calls to Federal drug agencies
- developed an outline for the Report to the Nation on drugs and crime, selected authors and reviewers, and began research and writing.

The Data Center & Clearinghouse began operations on October 1, 1987. The toll-free line, 800-666-3332, became operational in January 1988.

Other BJS drug-data initiatives include:

the National Crime Survey (NCS) redesign added a question during fiscal 1986 on apparent drug use on the part of the offender; these data will be released in fiscal 1989

the National Judicial Reporting Program collected data on drug offenders and is preparing a report for fiscal 1989 publication on the sentences handed down to these and other felony offenders.

Drug use and criminal offenders

Data from BJS surveys show the extent of drug and alcohol use by State prisoners, jail inmates, and youth in long-term, State-operated juvenile facilities at the time of the offense for which they are incarcerated and at other times in their lives. These incarcerated adults and youth report high levels of drug use:

- 75% of iail inmates, 79.5% of State prisoners, and 82.7% of youth in long-term public iuvenile facilities had used drugs at some point in their lives.
- · A third of State prisoners, a quarter of convicted jail inmates, and two-fifths of the incarcerated youth said they had been under the influence of an illegal drug at the time of their offense.

Most State prison inmates (54%) in 1986 reported that they were under the influence of drugs or alcohol or both at the time they committed the offense for which they were currently sentenced - 17% were under the influence of drugs only: 18% were under the influence of drugs and alcohol. More than half (52%) of the State prisoners said they had taken illegal drugs during the month before committing the crime, and 43% said they had used drugs on a daily basis in that month.

Three-fourths of all jail inmates in 1983 reported using illegal drugs at some time in their lives -

- 9 72% used marijuana
- 38% used cocaine
- 32% used amphetamines
- 27% used barbiturates
- o methaqualone, LSD, and heroin each had been used by more than a fifth of the inmates.

Nearly 83% of youth in long-term, Stateoperated juvenile facilities in 1987 reported use of an illegal drug in the past, and 63% had used an illegal drug on a regular basis. The most commonly mentioned drugs were marijuana, cocaine, and amphetamines. Almost 40% of the incarcerated youth said they were under the influence of drugs at the time of their offense.

Among State prisoners —

- drug offenders and burglars were the most likely to have been under the influence of drugs at the time of the offense
- 19% had used a major drug (heroin, cocaine, PCP, or LSD) daily in the month bafore the offense for which they were in prisoned, and 70% of these (13% of all inmates) were convicted of a crime for gair, (including robbery, burglary, drug trafficking, and larceny)
- half of those sentenced for robbery, burglary, larceny, or a drug offense were daily drug users, and about 40% were under the influence of an illegal drug when they committed the crime — a higher proportion than for inmates convicted of other crimes
- male inmates were somewhat more likely than female inmates to use drugs
- the proportion who used heroin was somewhat greater among women than men.

BJS reports on ...

The convicted jail inmates most likely to have used drugs just prior to the offense were drug offenders and property offenders.

In 1986, 28% of prison inmates reported a past drug dependency. The drugs most often mentioned were heroin (14%), cocaine (10%), and marijuana or hashish (9%).

In 1986, 30% of prison inmates reported that they had participated in a drug treatment program at some time — 12% more than once. About half the inmates who had participated in a program had received their most recent treatment while incarcerated.

Sources: Profile of State prison inmates, 1986. Drug use and crime: State prison inmate survey, 1986. Jail inmates 1983. Survey of youth in custody, 1987.

Trends in offender drug use

Between 1978 and 1983 the proportion of all jail inmates —

- who reported using illegal drugs at some time in their lives grew from two-thirds to three-fourths
- who ever used heroin fell
- who ever used cocaine and marijuana grew.

Between 1974 and 1986 the proportion of State prisoners —

- under the influence of an illegal drug at the time of the offense for which they were incarcerated grew from 32% to 35%
- under the influence of cocaine at the time of the offense grew from 1% to 11%
- under the influence of heroin fell from 16% to 7%.

More than half the State prisoners who had ever used a major drug (heroin, methadone, cocaine, PCP, or LSD) reported that they had not done so until after their first arrest. Nearly three-fifths of those who had used a major drug regularly said such use began after their first arrest — 51% not until more than a year after.

For the typical State prisoner who used drugs —

- first use of any drug occurred at age 15
- first use of a major drug occurred at age 17
- first regular use of a major drug began at age 18.

First use and first regular use of major drugs began an average of 2 years earlier among white than among black inmates.

Among drug-using youth in long-term, State-operated juvenile facilities, 19% said they first used drugs before age 10; 38% reported their first use was before age 12.

> Sources: Profile of State prison inmates, 1986. Orug use and crime: State prison inmate survey, 1986. Jail inmates 1983. Survey of youth in custody, 1987.

Arrests and selzures

Federal, State, and local agencies share responsibility for enforcing the Nation's drug laws. Most drug arrests are made by State and local authorities (more than 690,000 such arrests were reported in 1986), but 21,188 drug suspects were arrested by the Drug Enforcement administration (DEA) and the FBI during the Federal fiscal year ending September 30, 1986. Federal agents took part in joint Federal/State efforts leading to the arrest of suspects by State or local officials.

As reported in the BJS Sourcebook of criminal justice statistics, 1987—
• the Federal Government seized
3,365 clandestine drug laboratories between 1975 and 1987
• in 1987, 682 labs were seized;
561 of them were used to manufacture methamphetamines
• in 1987, DEA's program for eradicating domestic marijuana resulted in the destruction of 113 million plants.

Sources: Drug law violators, 1980-86: Federal offenses and offenders. The General Accounting Office and the Drug Enforcement Administration as reported in the BJS Sourcebook of criminal justice statistics, 1987.

Prosecution and sentencing of drug law violators

Of all persons or organizations referred to U.S. Attorneys during the Federal fiscal year ending September 30, 1986, 20% were suspected of drug law violations. Among the suspected drug offenders — e 87% were alleged to have distributed or illegally manufactured drugs e 9% were suspected of importing drugs e 4% were suspected of simple possession.

During the period, criminal charges were filed against 80% of all suspected drug offenders in matters referred to U.S. Attorneys. This was a higher rate than for any other crime category.

The number of persons convicted of violating Federal drug laws rose to 12,285 in 1986 from 5,244 in 1980. This 134% increase exceeded the 27% growth in U.S. court convictions for other Federal crimes during the same years.

More than three-fifths of the Federal drug law offenders convicted during 1986 had been charged with heroin or cocaine violations. Such convictions rose 190% between 1980 and 1986.

The percent of convicted Federal offenders charged with drug violations who were sentenced to jail or prison terms rose from 71% to 77% during the 6-year period, and the average sentence length grew 33% from less than 4 years to more than 5 years.

The average prison sentence for convicted offenders charged with Federal drug violations was longer than for all other offenses except violent crimes.

Average sentence length for persons sentenced to Federal prisons for drug and non-drug offenses, 1986

All offenses	51 mos.
Drug offenses	61 mos.
Distribution/	
manufacture	60
Importation	66
Possession	45
General trafficking/	
miscellaneous	195
Non-drug offenses	44 mos.
Violent	127
General property	34
Fraudulent property	31
Regulatory	43
Public-order	31

Federal sentences for drug offenses are longer than in the past. The average Federal prison sentence for drug offenses rose from 3 years 10 months in 1980 to 5 years 1 month in 1986 — a rise of 33%, a higher percent increase in average sentence length than for all offenses combined (24%).

A study of 28 local jurisdictions found that 67% of the persons convicted of drug trafficking were sentenced to some kind of incarceration — 27% of them to incarceration for at least 1 year. This may reflect the small amounts of illegal drugs (sometimes only ounces) needed to allow a defendant to be charged with "possession with intent to sell" rather than possession only. This could mean that relatively minor cases are pulling down the percentage sentenced to incarceration.

Percent of convicted felons sent to prison in 28 local jurisdictions, 1985

Homicide	84%
Rape	65
Robbery	67
Burglary	49
Aggravated assault	42
Larceny	32
Drug trafficking	27

In the 28 jurisdictions the average prison sentence lengths were -

- o 157 months for rape
- 104 for robbery
- 81 for aggravated assault
- 65 for burglary
- 56 for drug trafficking.

Average minimum time to be served by persons admitted to prison in 33 States, 1984

All offenses	40.3 mos.
Violent	63.3
Property	27.7
Drug	30.5
Possession	28.9
Trafficking	32.4
Other drug	27.3
Public-order	25.0
Other	29.1

In 1984, of adults arrested for felony drug offenses in 11 States ---

- 78% were prosecuted
- 54% were convicted
- 35% were sentenced to incarceration --- 10% for more than 1 year.

Disposition of felony arrests in 11 States, 1984

Percent of persons arrested who were 1

	into noto .			
			Senter incare	iced to eration
Arrest offense	Prose- cuted	Con- victed	Total	For more than 1 yr.
Violent	82%	55%	35%	18%
Property	86	66	40	13
Drug	78	54	35	10
Public-order	90	73	29	ę

Sources: Drug law violators, 1980-86: Federal offenses and offenders. Sentencing outcomes in 28 felony courts. Time served in prison and on parole, 1984. Tracking offenders, 1984.

Time served in prison by drug offenders

Typically, only part of the sentence handed down by the court is actually served in prison.

Median time served by persons released from State prisons, 1984

	Time served in	Percent of sentence
	jali and	in con-
Offense	prison	finement
All	17 mos.	45.4%
Violent	28	50.5
Property	15	44.0
Drugs	14	38.8
Possession	12	39.2
Trafficking	16	38.7
Other	- 13	38.7
Public order	9	39,5
Other	15	50.6

Average time served by Federal prisonersa

Offense	Average time served	Percent of sentence served
All	43,3 mcs.	59.1%
Robbery	72.9	49.0
Drugs	38.5	58.6
Weapons	31.5	69.4
Monetary crime ^b	26.5	63.8

^a Federal prison inmates who were sentenced to more than 1 year in prison, who had their first parole hearing during the year prior to June 30, 1980, and who were released or scheduled for release as of January 1, 1987.

The 38.5-month average time served by Federal drug offenders was about 59% of their court-ordered maximum sentences. Offenders who received sentences of between —

- 1 and 5 years served an average of 2 years 1 month (70% of their sentences)
- 15 and 20 years served an average of
 7 years 4 months (39% of their sentences).

Sources: Time served in prison and on parole, 1984. Drug law violators, 1980-86: Federal offenses and offenders. Sentencing and time served: Federal offenses and offenders.

b Monetary crime includes counterfeiting, forgery, fraud, mail theft, embezzlement, interstate transportation of stolen securities, and receiving stolen property with intent to sell; it excludes bumlary and robbery.

Drug offenders in correctional populations

Drug law violators make up a growing share of Federal prison admissions:

- 22% of all admissions in fiscal 1980
- 9 34% in fiscal 1986.

Between 1979 and 1986 the percent of inmates in prison for —

- any drug law offense rose from 6.4% to 8.6%
- o drug possession rose from 1.6% to 2.9%
- e drug trafficking rose from 4.4% to 5.4%.

In 1986 persons sentenced for drug trafficking made up 26.1% of State prison inmates with no known prior sentence to probation or incarceration. This was a larger proportion than for any other offense.

Offense composition of long-term, State-operated juvenile facilities (1987) and State adult prisons (1986)

Percent of youth in long-term, State-operated juvenile institutions		Percent of inmates
Under	Age 18	in State
age 18	and older	prisons
39.3%	52.3%	54.6%
45.6	29,0	31.0
5.6	11.3	8.6
7.2	6.8	5.2
2,4	.6	.7
	in long to State-ope juvenile in Under age 18 39.3% 45.6 5.6 7.2	in long term, State-operated juvenile institutions Under Age 18 age 18 and older 39.3% 52.3% 45.6 29.0 5.6 11.3 7.2 6.8

^{*} Includes juvenile status offenses in State institutions.

The proportion of drug offenders in local jails was about the same in 1978 and 1983:

	Percent of all inmates	
Current offense	1978	1983
Any drug offense	9%	10%
Trafficking	4	4
Possession/use	4	5
Other drug	1	1

In 1983, among drug offenders in local jails —

- 64% had been convicted and were awaiting sentencing, awaiting transfer to a State or Federal prison, or serving the sentence in jail
- 36% were on trial, awaiting trial, or not yet arraigned.

Sources: Orug law violators, 1980-86: Federal offenses and offenders. Profile of State prison inmates, 1986. Survey of youth in oustody, 1987. Jail inmates 1983.

BJS reports on ...

Drug offender profiles

The typical accused Federal drug law offender —

- o is male
- o is about age 30
- o is most likely to be white
- has a 7% chance of opiate use or addiction and a 14% chance of current or past abuse of other drugs.

Persons charged with drug possession tend to be younger than those charged with the sale of drugs and to be less well educated, less often married, less wealthy, and less often repeat offenders than persons charged with other drug offenses.

Illegal drug producers tend to be the oldest of all.

Source: Federal drug law violators.

Public opinion about drugs

As presented in the BJS Sourcebook of criminal justice statistics, 1987, the number of Gallup Poll respondents describing drug abuse as the most important problem facing our country today has grown steadily over the past several years:

	Drug abuse most serious
Date of poll	problem
January 1985	2%
May 1985	6
July 1986	8
April 1987	. 11

Respondents to a 1986 ABC News/Washington Post Poll were asked if they agreed or disagreed with these statements:

	Agree	Dis- agree
Drug abuse will never be stopped because a large number of Americans will continue to want drugs and be willing to pay lots of money for them	79%	20%
Convicted heroin dealers should get the death penalty	32	65
People should be allowed to take any drug they want so long as they don't hurt someone else	15	84
The current fears of an illegal drug crisis are bigger than the crisis itself	39	58
illegal drug use has become a central part of American society	78	20
The best place for most drug users is a drug treatment program and not jall	85	14
All drugs should be made legal	4	96

The 1987 BJS Survey of Public Attitudes on Punishment and the Seriousness of Crime asked what types of punishment should be received by persons selling cocaine to others for resale and by persons using cocaine. The answers were —

	Most severe punishment preferred		
	Prison or jail	Probation	Fine or restitution
Cocaine			
Sold for resale	89.9%	7.6%	2.5%
Used	57.9	35.3	6.8

The BJS survey also found that the public thinks selling cocaine to someone who will resell it is very serious. The respondents ranked it ninth in seriousness of the crimes they were asked about, higher than assault with injury and breaking into a home and stealing \$1,000. The higher ranking offenses involved death, rape, shooting a robbery victim, and intentional arson with \$500,000 damages. Use of cocaine ranked 18th out of the 24 offenses, higher than larceny of \$1,000 or less, assault with no injury, and burglary of \$10.

People with first-time convictions for selling cocaine or crack should be punished as follows, according to respondents to a 1986

New York Times/CBS News Poll:

More than 1 year in jail	429
1 year in jail	22
30 days in jail	16
Fine and probation	12
Death (response volunteered)	. 1

BJS reports on ...

When asked about spending for various social problems, 65% of the respondents to a 1987 National Opinion Research Center (NORC) Poll said we are spending too little to deal with drug addiction.

NORC has asked adults (age 18 and older) about legalization of marijuana since 1973. During that time those who say marijuana should be made legal—

- peaked at 30% in 1978
- fell to 16% in 1987.

High school seniors have been surveyed each year since 1975. In 1986 —

- 15% felt using marijuana should be entirely legal, down from 34% feeling that way in 1977
- 69.2% reported worrying often or sometimes about drug abuse.

1986 high school seniors reporting they could obtain drugs fairly easily or very easily

Marijuana/hashish	85.2%
Amphetamines	64.3
Cocaine	51.5
Tranquilizers	51.2
Barbiturates	48.3
LSD	28.5
Heroin	22.0

- marijuana/hashish, 71%, up from a low of 35% in 1978
- cocaine, 82%, up from a low of 68% in 1977 and 1978
- LSD, 83%, and heroin, 87%, both virtually stable across the 12-year period.

In 1986 a New York Times/CBS News Poli asked respondents to consider the effectiveness of various proposals to reduce illegal drug use in this country. The responses are shown in this box.

	Effect of proposal on illegal drug use				
Proposals	Reduce a great deal	Reduce a little	No real effect	Depends*	Don't know/ no answer
Stiffer penalties for persons caught selling drugs	48%	31 %	15%	2%	4%
Stiffer penalties for persons caught using drugs	42	36	16	. 2	5
More educational programs about drug abuse	45	36	15	2	3
More drug treatment programs	31	42	20	2	6
Requiring drug testing in the workplace	51	28	13	1 1	6
Having celebritles come out against drugs	26	41	26	2	5
Having the United States military make raids into other countries to destroy drugs produced there	35	28	26	2	8
*Response volunteered.					

When asked in 1986 if they thought most officeholders were serious when they made proposals for Federal programs to deal with drug abuse —

- 24% thought they were serious
- 60% thought most of them were using the issue for publicity.

Sources: New York Times/CBS News Poll data; National Opinion Research Center data made available through the Roper Public Opinion Research Center, Jerald G. Bachman, Lloyd D. Johnston, and Patrick M. O'Malley, Monitoring the future 1975-1986; Lloyd D. Johnston, Patrick M. O'Malley, and Jerald G. Bachman, National trends in drug use and related factors among American high school students and young adults: 1975-1986; Peter Begans, ABC News/Washington Post Poll; and Joseph E. Jacoby and Christopher S. Dunn, "National survey on punishment for criminal offenses, executive summary" (paper as presented at the National Conference on Punishment for Criminal Offenses, November 1987); all as reported in the BJS Sourcebook of criminal justice statistics, 1987.

Drug use in the general population

As presented in the 1987 BJS Sourcebook of criminal justice statistics —

- 50.9% of 1986 high school seniors reported having ever used marijuana/hashish
 16.9% reported having ever used cocaine
- 1.1% reported having ever used heroin.

Reported illegal drug use of high school seniors, 1986

Used within the last: Drug 12 months* 30 days Marijuana/hashish 38.8% 23.4% Inhalants 8,9 3.2 Hallucinogens 7.8 3.5 Cocaine 12.7 6.2 Heroin .5 .2 5.2 2.0 Other opiates Sedatives 5.2 22 Tranquilizers 5.8 2.1 *Including the last 30 days.

Reported marijuana use by high school seniors in the previous 12 months fell to 38.8% in 1986, the lowest level since the survey began in 1975; similarly, the 23.4% reporting such use in the past 30 days was also the lowest in the period.

Self-reports of drug use among high school seniors underrepresent drug use among youth of that age group because high school dropouts and truants are not included, and these groups are expected to have more involvement with drugs than those who stay in school.

Cocaine use among high school seniors during the late 1970's and early 1980's may have peaked in 1985

	Used cocai	ne within				
	the past:	the past:				
Year	12 months	30 days				
1975	5.6%	1.9%				
1976	6.0	2.0				
1977	7.2	2,9				
1978	9.0	3.9				
1979	12.0	5.7				
1980	12.3	5.2				
1981	12,4	5.8				
1982	11.5	5.0				
1983	11.4	4.9				
1984	11.6	5.8				
1985	13.1	6.7				
1986	12.7	6.2				

	1980	1981	1982	1983	1984	1985	1986	
Marijuana		,						
Daily in past								
month	7.2%	5.6%	4.2%	3.8%	3.6%	3.1%	2.1%	
Past month	34.0	33.2	26.8	26.2	23.0	23,6	22.3	
Past year	51.2	51.3	44.7	45.2	40.7	41.7	40.9	
Cocaine								
Daily in past			,					
month	.2	0	.3	.1	.4		.1	
Past month	6,9	7.3	7.9	6.4	7.6	6.9	7.0	
Past year	16.9	15.9	17.2	17.2	16.4	17.3	17.1	

As reported in the 1987 BJS Sourcebook of criminal justice statistics, data from the 1985 National Household Survey on Drug Abuse show that marijuana and cocaine use are related to age:

	Age of respondent			
Drug	18-25	26-34	35+	
Marijuana				
Past month	21.7%	16,8%	2.2%	
Past year	36.9	25.1	3.8	
Lifetime	60.5	58.5	15.9	
Cocaine				
Past month	7.6	6.1		
Past year	16.3	12.6	•••	
Lifetime	25,2	24.1	4.2	
-Less than ,5%.				

^{...} Not available.

Sources: Lloyd D. Johnston and Jerald G. Bachman, Monitoring the future; Lloyd D. Johnston, Patrick M. O'Malley, and Jerald G. Bachman, National trends in drug use and related factors among American high school students and young adults, 1975-86; National Institute on Drug Abuse; National Household Survey on Drug Abuse: Population estimates 1985; all as presented in the BJS Sourcebook of criminal justice statistics, 1987.

As reported in the 1987 BJS Sourcebook of criminal justice statistics, data from the 1985 National Household Survey on Drug Abuse show that marijuana and cocaine use are related to age:

	Age of respondent				
Drug	18-25	26-34	35+		
Marijuana					
Past month	21.7%	16.8%	2.2%		
Past year	36.9	25.1	3.8		
Lifetime	60.5	58.5	15.9		
Cocaine					
Past month	7.6	6.1	. —		
Past year	16.3	12.6	***		
Lifetime	25.2	24.1	4.2		
—Less than .5%.					

^{...} Not available.

Sources: Lloyd D. Johnston and Jerald G. Bachman, Monitoring the future; Lloyd D. Johnston, Patrick M. O'Malley, and Jerald G. Bachman, National trends in drug use and related factors among American high school students and young adults, 1975-86; National Institute on Drug Abuse, National Household Survey on Drug Abuse: Population estimates 1985; all as presented in the BJS Sourcebook of criminal justice statistics, 1987.

Source notes

Single copies of any report with an NCJ number can be obtained free from the Data Center & Clearinghouse for Drugs & Crime, 1600 Research Boulevard, Rockville, MD 20850; toll free 800-666-3332 (local number 301-251-5500).

Data Center & Clearinghouse for Drugs & Crime (brochure), February 1988, BC-000092.

Drug law violators, 1980-86: Federal offenses and offenders (BJS Special Report), June 1988, NCJ-111763

Drug use and crime: State prison inmate survey, 1986 (BJS Special Report), July 1988, NCJ-111940

Drugs and crime: A guide to BJS data, February 1988, NCJ-109956

Federal drug law violators (BJS Bulletin), February 1984, NCJ-92692

Jall inmates 1983 (BJS Bulletin), November 1985, NCJ-99175

Profile of State prison Inmates, 1986 (BJS Special Report), January 1988, NCJ-109926 Report to the Nation on crime and justice: Second edition, March 1988, NCJ-105506

Sentencing and time served: Federal offenses and offenders (BJS Special Report), June 1987, NCJ-101043

Sentencing cutcomes in 28 felony courts, August 1987, NCJ-l05743

Sourcebook of criminal justice statistics, 1987, September 1988, NCJ-111612

Survey of youth in custody, 1987 (BJS Special Report), September 1988, NCJ-113365

Technical appendix: Report to the Nation on crime and justice: Second edition, July 1988, NCJ-112011

Time served in prison and on parole, 1984 (BJS Special Report), December 1987, NCJ-108544

Tracking offenders, 1984 (BJS Bulletin), January 1988, NCJ-109686

To be added to any BJS mailing list, please copy	Name: Title:		
or cut out this page, fill in, fold, stamp, and mail	Organization:		
to the Justice Statistics Clearinghouse/NCJRS.	Street or box:		
You will receive an annual renewal card. If you do not return it, we must drop you from the mailing list.	City, State, Zip: Daytime phone number: Criminal justice interest:	()	
To order copies of recent BJS reports, check here and circle items you want to receive on other side of this sheet.	Put your organization and title here if you used home address above:		
Please put me on the mailing list f Justice expenditure and emplo ment reports—annual spending and staffing by Federal/State/ local governments and by func-		in public and	☐ Corrections reports—results of sample surveys and censuses of jails, prisons, parole, probation, and other corrections data
☐ Justice expenditure and emplo	y- Juvenile correction		
tion (police, courts, etc.) White-collar crime—data on the processing of Federal white-collar crime cases Privacy and security of criminal history information and information policy-new legislation; maintaining and releasing intelligence and investigative records; data quality issues Federal statistics—data describing Federal case processing, from investigation through prosecution, adjudication, and	New! ers, drug use at time jail inmates and Stat and other quality da	drug offend- of crime by e prisoners, ta on drugs, cement special reports ne most djudication in e processing ough court dis- y laws, felony	□ National Crime Survey reports— the only regular national survey of crime victims □ Sourcebook of Criminal Justice Statistics (annual)—broad-based data from 150 + sources (400 + tables, 100 + figures, index) □ Send me a form to sign up for NIJ Reports (issued free 6 times a year), which abstracts both private and government criminal justice publications and lists conferences and training sessions in the field.
corrections			
	FOLD. SEAL WITH TAPE	AND STAMP	
U.S. Department of Justice			Place

U.S. Department of Justice Office of Justice Programs Bureau of Justice Statistics Washington, D.C. 20531

Place 1st-class stamp here

Justice Statistics Clearinghouse/NCJRS U.S. Department of Justice User Services Department 2 Box 6000 Rockville, MD 20850

Bureau of Justice Statistics reports

(revised August 1989)

Call toll-free 800-732-3277 (local 301-251-5500) to order BJS reports, to be added to one of the BJS mailing lists, or to speak to a reference specialist in statistics at the Justice Statistics Clearinghouse, National Criminal Justice Reference Service, Box 6000, Rockville, MD 20850.

BJS maintains the following mailing lists:

- Drugs and crime data (new) White-collar crime (new) National Crime Survey (annual)

- National Crime Survey (annual)
 Corrections (annual)
 Juvenile corrections (annual)
 Privacy and security of criminal
 history information and
 information policy
 Federal statistics (annual)
 BJS bulletins and special reports
 (approximately twice a month)
 Sourcebook of Criminal Justice
 Statistics (annual)

Single copies of reports are free; use NCJ number to order. Postage and handling are charged for bulk orders of single reports. For single copies of multiple titles, up to 10 titles are free; 11-40 titles \$10; more than 40, \$20; libraries call for special rates.

Public-use tapes of BJS data sets and other criminal justice data are available from the National Archive of Criminal Justice Data (formerly CJAIN), P.O. Box 1248, Ann Arbor, MI 48106 (toll-free 1-800-999-0960).

National Crime Survey

Criminal victimization in the U.S.: 1987 (linal report), NCJ-113524, 6/89 1986 (linal report), NCJ-111456, 9/88 1985 (linal report), NCJ-104273, 5/87

BJS special reports:

Jo Special reports:
The redesigned National Crime
Survey: Selected new data, NCJ114746, 1/89
Motor vehicle theft, NCJ-109978, 3/88
Elderly victims, NCJ-107676, 11/87
Violent crime trends, NCJ-107217,
11/87

11/8/ Robbery victims, NCJ-104638. 4/87 Violent crime by strangers and nonstrangers, NCJ-103702, 1/87 Preventing domestic violence against women, NCJ-102037, 8/86

women, NCJ-102037, 8/86
Crime prevention measures,
NCJ-102438, 3/88
The use of weapons in committing
crimes, NCJ-99843, 1/88
Reporting crimes to the police, NCJReporting crimes to the police, NCJLocating city, suburban, and rural
crime, NCJ-99853, 1/28
The risk of violent crime, NCJ-97119,
5/85

7/85 The economic cost of crime to victims, NCJ-93450, 4/84 Family violence, NCJ-93449, 4/84 BJS bulletins:

Households touched by crime, 1988, NCJ-117434, 6/89 Criminal victimization 1987, NCJ

113587, 10/88 The crime of rape, NCJ-96777, 3/85 Household burglary, NCJ-96021, 1/85 Measuring crime, NCJ-75710, 2/81

BJS technical reports. New directions for the NCS, NCJ-115571-3/89 Sories crimes: Report of a field test, NCJ-104615, 4/87 Lifetime likelihood of victimization,

NCJ-104274, 3/87 Response to screening questions in the NCS, NCJ-97624, 7/85

Preliminary data from the National Crime Survey, 1988 (press release), 4/89 Redesign of the National Crime Survey, NCJ-111457, 3/89

Corrections

BJS bulletins and special reports. Capital punishment 1988, NCJ-118313,

risoners in 1988, NGJ-116315, 4/89

Prisoners in 1988, NCJ-116315, 4/89 Recidivism of prisoners released in 1983, NCJ-116261, 4/89 Drug use and crime: State prison inmate survey, 1985, NCJ-111940, 7/88

7/88
Time served in prison and on parole 1984,NCJ-108544, 1/88
Profile of State prison immates, 1986, NCJ-109926, 1/88
Imprisonment in four countries, NCJ-103967, 2/87
Population density in State prisons, NCJ-103204, 12/86
State and Federal prisoners, 1925-35, 102494, 11/88

Prison admissions and releases, 1983. NCJ-100582, 3/86 Examining recidivism, NCJ-98501, 2/85 Returning to prison, NCJ-95700, 11/84

Correctional populations in the U.S.: 1986, NCJ-111611, 2/89 1985, NCJ-103957, 2/88 Historical statistics on prisoners in State

and Federal institutions, yearend and Federal institutions, yearend 1925-86, NCJ-11 1098, 6/88 984 census of State adult correctional facilities, NCJ-105585, 7/87

Historical corrections statistics in the U.S., 1850-1984, NCJ-102529, 4/87

1979 survey of immates of State correctional facilities and 1979 census of State correctional facilities. BJS special reports

The prevalence of imprisonment, NCJ-93857, 7/85 Career patterns Li crime, NCJ 88672, 6/83

BJS bulletins Prisoners and drugs, NCJ-87575. 3/83

Prisons and prisoners, NCJ-80697. Veterans in prison, NCJ-79232, 11/81

Census of jails and survey of jail inmales BJS buttelins and special reports Jail Inmates, 1987, NCJ-114319.

12/88 Drunk driving, NCJ-109945, 2/88 Jail Inmates, 1988, NCJ-107123.

10/87 The 1983 Jall census, NCJ-95536.

Census of local jails, 1983: Data for Individual jails, vols. I-IV, Northeast, Midwest, South, West, NCJ-112796-9

vol V, Selected findings, methodology summary tables, NCJ-112795, 11/88 Our crowded jalls: A national plight, NCJ-111846, 8/88

Parole and probation

BJS bullating Probation and parole: 1987, NCJ-113948, 11/88 1988, NCJ-108012, 12/87

Setting prison terms, NCJ-76218, 8/83 BJS special reports

Time served in prison and on parole, 1984, NCJ-108544, 1/86 Recidivism of young parolees, NCJ-104916, 5/87

Children in custody

Census of public and private juvenile detention, correctional, and shelter facilities, 1975-85, NCJ-114065,

6/89 Survey of youth in custody, 1987 (special report), NCJ-113365, 9/88 Public juvenile facilities, 1985 (bulletin), NCJ-102457, 10/86

Expenditure and employment

BJS bulletins: Justice expenditure and employment: 1985, NCJ-104460, 3/87 1983, NCJ-101776, 7/86

Justice expenditure and employment: 1985 (full report), NCJ-106356, 8/89 Extracts, 1982 and 1983, NCJ-106629, 8/88

Extracts, 1980 and 1981, NCJ-96007, 6/85 1971-79, NCJ-92596, 11/84

Courts

BJS bulletins. Felony sentences in State courts, NCJ-115210, 2/89

Criminal defense for the poor, 1988, NCJ-112919, 9/88 State felony courts and felony laws, NCJ-106273, 8/87

The growth of appeals: 1973-83 trends, NCJ-96381, 2/85 Case filings in State courts 1983, NGJ-95111, 10/84

BJS special reports: Felony case-processing time, NCJ-101985, 8/86

Felony sentencing in 18 local jurisdic-tions, NCJ-97681; 6/85 The prevalence of guilty pleas, NCJ-96018, 12/84 entencing practices in 13 States, NCJ-95399, 10/84

Sentencing outcomes in 28 felony courts, NCJ-105743, 8/87 National criminal defense systems study, NCJ-94702, 10/86

The prosecution of felony arrests: 1986, NCJ-113248, 6/89 1982, NCJ-106990, 5/88 1981, NCJ-105990, 5/88 1981, NCJ-101380, 9/86, \$7.60 elony laws of the 50 States and the District of Columbia, 1988, NCJ-105066, 2/88, \$14.70 State court model statistical dictionary, Supplement, NCJ-98326, 9/85 1st edition, NCJ-62320, 9/80

Privacy and security

Compendium of State privacy and security

ompendium of state prices legislation: 1987 overview, NCJ-111097, 9/88 1987 full report (1,497,5 ages, microfiche only), NCJ-113021, 9/88

Criminal justice information policy: Strategies for improving data quality, NCJ-115339, 5/89

Public access to criminal history record information, NCJ-111458, 11/88 Juvenile records and recordkeeping systems, NCJ-112815, 11/88 Automated fingerprint identification systems. Technology and policy issues, NCJ-104342, 4/87

Criminal justice "hor" files NCJ-101850, 12/86

Crime control and criminal recor (BJS special report), NCJ-99176, 10/85

State criminal records repositories (BJS technical report), NCJ-99017 10/85

Data quality of criminal history records, Data quality of criminal history rect NCJ-98079, 10/85 Victim/witness legislation: An over-view, NCJ-94365, 12/84 Proceedings of BJS/SEARCH conference:

Conference;
Open vs. confidential records,
NCJ-113560, 11/88 Data quality policies and procedures, NCJ-101849, 12/86

Computer crime

BJS special reports Electronic fund transfer fraud, NCJ-96666, 3/85 Electronic fund transfer and crime, NCJ-92650, 2/84

Electronic fund transfer systems fraud, NCJ-100461, 4/86 Electronic fund transfer systems and crime, NCJ-83736, 9/82

Expert witness manual, NCJ-77927, 9/81, \$11.50

Federal justice statistics

Compendium of Federal justice statistics 1984, NCJ-111097, 7/89 The Federal civit justice system (BJS bulletin), NCJ-104769, 7/87

Employer perceptions of workplace crime, NCJ-101851, 7/87, \$8

Federal offenses and offenders

Federal criminal cases, 1980-87, NCJ-118311, 7/89 Drug law violators, 1980-86, NCJ-111783, 5/88 Pretrial release and detantion: The Ball Reform Act of 1984, NCJ-108920, 2/88 White cellar crims, NCJ-108878, 9/87 Praitial release and misconduct, NCJ-95192, 1/85 B.IS hulletins

Bank robbery, NCJ-94463, 8/84 Federal drug law violators, NCJ-92692, 2/84

BJS bulletins and special reports: Profile of State and local law enforcement agencies, NCJ-113949,

International crime rates, NCJ-110776.

cking offenders, 1984, NCJ-109686.

1/88 BJS telephone contacts '87, NCJ-102909, 12/86 Tracking offendors: White-collar crime, NCJ-102867, 11/86

Police employment and expenditure, NCJ-100117, 2/86 BJS data raport, 1988, NCJ-116262, 5/89

BJS annual report, fiscal 1988, NCJ-115749, 4/89 ourcebook of criminal justice statistics, 1987, NCJ-111612, 9/88

Report to the Nation on crime and justice: Second edition, NCJ-105506, 8/88

Technical appendix, NCJ-112011.

8/88
Drugs & crime data:
Drugs and crime facts, 1988, NCJ-118312, 8/89

Rolodex card, 800-666-3332, 8/88
Data center & clearinghouse brochure,
BC-000092, 2/88 Criminal justice microcomputer guide

Criminal justice microcomputer guide and software catalog, NCJ-112178, 9/88 Proceedings of the third workshop on law and justice statistics, NCJ-112230, 7/88

1986 directory of automated criminal

justice information systems, NCJ 102260, 1/87, \$20

102260. 1/87. \$20. Publications of BJS, 1971-84: A topical bibliography, TB030012. 10/86. \$17.50 BJS publications: Selected library in microfiche, 1971-84, PR030012. 10/86. \$20. domestic National vurvey of crime severity, NCJ-96017. 11/86.

Criminal victimization of District of Columbia residents and Capitol Hill employees, 1982-83, NCJ-97982;

See order form on last page

Drugs & Crime Data

Data Center & Clearinghouse for Drugs & Crime



Illicit drugs— Cultivation to consequences

The worldwide drug business

Cultivation & production Foreign Domestic

Distribution
Export
Transshipment
Import into U.S.

Finance Money laundering Profits

The fight against drugs

Enforcement
Border interdiction
Investigation
Seizure & forfeiture
Prosecution

Consumption reduction Prevention Education Treatment

Consequences of drug use

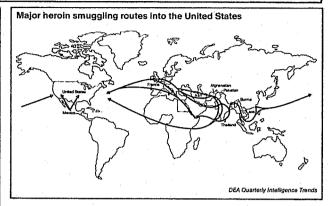
Abuse Addiction Overdose Death

onme
While on drugs
For drug money
Trafficking

Impact on justice system

Social disruption

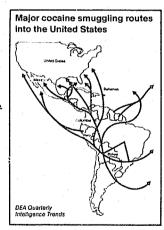
The Data Center & Clearinghouse for Drugs & Crime is funded by the Bureau of Justice Assistance and directed by the Bureau of Justice Statistics of the U.S. Department of Justice.



One free phone call can give you access to a growing data base on drugs & crime

The new Data Center & Clearinghouse for Drugs & Crime is managed by the Bureau of Justice Statistics. To serve you, the center will —

- Respond to your requests for drugs and crime data.
- Let you know about new drugs and crime data reports
- . Send you reports on drugs and crime.
- Conduct special bibliographic searches for you on specific drugs and crime topics
- Refer you to data on epidemiology, prevention, and treatment of substance abuse at the National Clearinghouse for Alcohol and Drug Information of the Alcohol, Drug Abuse, and Mental Health Administration.
- Publish special reports on subjects such as assets forfeiture and seizure, economic costs of drug-related crime, drugs and violence, drug laws of the 50 States, drug abuse and corrections, and innovative law enforcement reactions to drugs and crime.
- Prepare a comprehensive, concise report that will bring together a rich array of data to trace and quantify the full flow of illicit drugs from cultivation to consequences.



Call now and speak to a specialist in drugs & crime statistics:

1-800-666-3332

Or write to the Data Center & Clearinghouse for Drugs & Crime 1600 Research Boulevard Rockville, MD 20850

Drugs and Crime Facts, 1988

U.S. Department of Justice Office of Justice Programs Bureau of Justice Statistics Official business
Penalty for Private Use \$300

BULK RATE
POSTAGE AND FEES PAID
DOJ BJS
Permit No. G-91