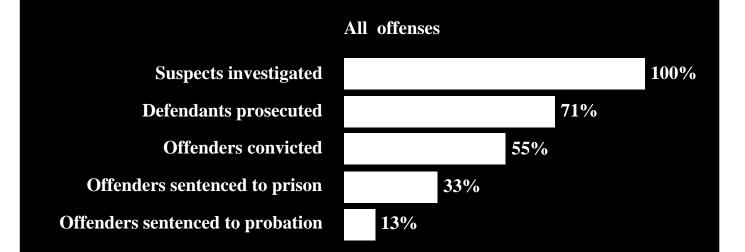


Bureau of Justice Statistics

Compendium of Federal Justice Statistics, 1992

Federal criminal case processing, 1992





Compendium of Federal Justice Statistics, 1993

March 1996 NCJ-160089

U.S. Department of Justice

Bureau of Justice Statistics

Jan M. Chaiken, Ph.D. Director, BJS

This Bureau of Justice Statistics Report was prepared by the Urban Institute under the supervision of Steven K. Smith and John Scalia, Jr. of the Bureau of Justice Statistics. The project is supported by BJS grant number 95-BJ-CX-K001. Principal staff for the project at the Urban Institute were Jeffrey A. Roth, Ph.D., William J. Sabol, Ph.D., Harvey Meyerson, Yingjie Shu, William Adams, Daryl Herrschaft, and Xiaoqang Ren. Layout and design were by O. Jay Arwood. Tom Hester of BJS provided editorial review.

This report is made possible through the cooperation of the following Federal agencies and their staff: The Administrative Office of the United States Courts (AOUSC), the Executive Office for U.S. Attorneys (EOUSA), the U.S. Bureau of Prisons (BOP), and the United States Sentencing Commission (USSC). The staff who provided expert advice about the source records include: Steven Schlesinger, Thomas Bak, Kevin Jackson, Catherine Whitaker, Virginia Salter, and Patrick Walker (AOUSC): Eileen Menton and Vernon Bryant (EOUSA); Gerald Gaes, Christopher Innes, and Anthony J. Iwaszko (BOP); and Elizabeth McGrath and Richard McNeil (USSC).

The contents of this document do not necessarily reflect the views or policies of the Bureau of Justice Statistics or the U.S. Department of Justice.

BJS authorizes any person to reproduce, publish, translate, or otherwise use all or any part of the copyrighted material in this publication.

An electronic version of this report and the data analyzed in the report may be found on the Internet at address: http://www.ojp.usdoj.gov/bjs/

Contents

Highlights, 1 Introduction, 3 Organization of the compendium Note to reader System overview, 5 Chapter 1: Prosecution, 9 Matters received Disposition of matters concluded Prosecution rates, by offense Magistrates Basis for declination

Processing time

Tables, 15

Chapter 2: Pretrial release, 21

Release procedures Types of pretrial release Factors relating to release or detention Rates of release Rates of detention Types of detention Incidence of pretrial violations Characteristics of defendants violating pretrial release conditions Length of pretrial detention, by form of release or detention

Tables, 29

Chapter 3: Adjudication, 39

Defendants in cases terminated Case-processing time Characteristics of convicted offenders Matters concluded by U.S. magistrates

Tables, 43

Chapter 4: Sentencing, 47

Offenders convicted and sentences imposed

Average prison sentence length

Relationship between sentence and method of case disposition

Characteristics of offenders sentenced to incarceration Relationship of prison term to

offender characteristics

Tables, 52

Chapter 5: Corrections, 59

Probation outcomes Outcomes of parole and supervised release Violation rate Time served in prison Prisoner movements

Tables, 65

Methodology, 73 Data notes, 77 District tables, 81 Glossary, 123

Tables

Chapter 1: Prosecution, 15

- 1.1. Suspects in matters received by U.S. attorneys, by offense, 1993
- Disposition of suspects in matters concluded, by offense, 1993
- 1.3. Basis for declination of prosecution by U.S. attorneys, 1993
- 1.4 Disposition of matters declined for prosecution by U.S. attorneys, by offense, 1993
- 1.5. Mean and median processing times from receipt to filing or declination, by offense, 1993

Chapter 2: Pretrial Release, 29

- 2.1. Form of pretrial release, by offense, 1993
- 2.2. Form of pretrial release, by defendant characteristics, 1993
- 2.3. Form of pretrial detention, by offense, 1993
- 2.4. Form of pretrial detention, by defendant characteristics, 1993
- 2.5. Pretrial detention hearing outcomes, by offense, 1993
- 2.6. Pretrial detention hearings, by defendant characteristics, 1993
- Behavior of defendants released prior to trial, by offense, 1993
- 2.9. Behavior of defendants released prior to trial, by defendant characteristics, 1993
- 2.10. Length of pretrial detention, by form of release or detention, and most serious offense charged, 1993

Chapter 3: Adjudication, 43

- 3.1. Disposition of cases terminated during 1993, by offense
- 3.2. Time from filing to disposition of cases terminated during 1993
- 3.3. Characteristics of convicted offenders, 1993
- 3.4. Dispositions by U.S. magistrates, by offense, 1993

Chapter 4: Sentencing, 52

- 4.1. Sentence types in cases terminated, by offense, 1993
- 4.2. Type and length of sentences imposed, by offense, 1993
- 4.3. Sentences imposed on convicted offenders, by offense of conviction and method of disposition, 1993
- 4.4. Convicted offenders sentenced to incarceration, by offense and offender characteristics, 1993
- 4.5. Average incarceration sentence lengths imposed, by offense and offender characteristics, 1993
- 4.6. Median incarceration sentence lengths imposed, by offense and offender characteristics, 1993

Chapter 5: Corrections, 65

- 5.1. Outcomes of probation supervision, by offense, 1993
- 5.2. Characteristics of offenders terminating probation supervision, 1993
- 5.3. Outcomes of parole or supervised release, by offense, 1993
- 5.4. Characteristics of offenders terminating parole or supervised release, 1993

- 5.5. Parole and probation outcomes, by type of release, 1993
- 5.6 Average time to first release and percent of sentence served, for prisoners released, 1993
- 5.7. Average time served to first release, percent of sentence served, and number released, by sentence length and offense, for prisoners released, 1993
- 5.8. Admissions and releases of Federal prisoners, by offense, 1993

Prosecution, 82

- D-1.1. Suspects in criminal matters received by U.S. attorneys, by offense, 1993
- D-1.2. Suspects in criminal cases prosecuted, by offense, 1993
- D-1.3. Suspects in matters declined, by offense, 1993

Pretrial Release, 88

- D-2.1. Form of pretrial release or detention, 1993
- D-2.2. Behavior of defendants released prior to trial, 1993

Adjudication, 92

- D-3.1. Conviction rate, by most serious offense charged, 1993
- D-3.2. Convicted offenders, by most serious offense charged, 1993
- D-3.3. Characteristics of convicted offenders, 1993

Sentencing, 98

- D-4.1. Incarceration rate, by offense, 1993
- D-4.2. Incarceration rate by offender characteristics, 1993
- D-4.3. Average incarceration sentence length imposed, by offense, 1993
- D-4.4. Probation rate, by offense, 1993

Corrections, 106

- D-5.1. Probation supervisions terminating with a new crime, by original offense, 1993
- D-5.2. Probation supervisions terminating with a new crime or technical violation, by original offense, 1993
- D-5.3. Probation supervisions terminating with a new crime, by offender characteristics, 1993
- D-5.4. Probation supervisions terminating with a new crime or technical violation, by offender characteristics, 1993
- D-5.5. Parole or supervised release terminating with a new crime, by original offense, 1993
- D-5.6. Parole or supervised release terminating with a new crime or technical violation, by original offense, 1993
- D-5.7. Parole or supervised release terminating with a new crime, by offender characteristics, 1993
- D-5.8. Parole or supervised release terminating with a new crime or technical violation, by offender characteristics, 1993

During 1993 approximately 63,800 defend ants were prosecuted by U.S. attorneys in U.S. district courts or were processed in U.S. courts of appeals; about a third of these defendants were prosecuted for drug offenses.

The vast majority (86%) of the 64,640 defendants whose cases were terminated in U.S. district courts in 1993 were convicted. Among those convicted, 65% were sentenced to prison. At yearend 1993, the Federal Bureau of Prisons held more than 82,000 prisoners, an increase of 11% over 1992.

Prosecution

U.S. attorneys opened matters for investigation against 110,286 suspects in 1993 — 30% were investigated for drug offenses, 28% for fraudulent property offenses, and less than 6% for violent offenses such as murder, rape, assault, and robbery.

U.S. attorneys prosecuted 59% of the 108,854 suspects in matters concluded in 1993. Drug suspects were more likely than other suspects to have charges filed against them: about 75% of the suspects in drug matters had proceedings brought against them.

Pretrial

In 1993 about 61% of the 47,755 defendants who were interviewed for pretrial services and whose cases were disposed had been released before the disposition. Those charged with embezzlement, fraud, forgery, or tax law violations were more likely to be released (about 86% were released) than were defendants charged with drug offenses (52%), weapons (56%), immigration (39%), or violent offenses (39%).

Forty-six percent of defendants were reported to have a prior criminal history, and 15% of defendants committed their offense while under criminal justice supervision for another offense. These defendants with a prior criminal history were less likely to be released than defendants without such involvement. Eighty-six percent of the defendants released prior to trial completed their periods of release without violating conditions of their release; 5% of released defendants had their release revoked. Defendants charged with violent or drug offenses were less likely to complete release without a violation (82% and 79%, respectively) than other defendants.

Adjudication

Cases were terminated against 64,640 defendants in 1993, 79% of whom were felony defendants. Eighty-three percent of these defendants were convicted, and of the 53,435 defendants convicted, 48,022 (or 90%) pleaded guilty.

Average time from filing to disposition of

-	
Most serious offense charged	Percent of defendants
All offenses	100 %
Felonies	79.4%
Violent offenses	5.3%
Property offenses Fraudulent Other	21.7% 16.9 4.8
Drug offenses	35.3%
Public-order offenses Regulatory Other	17.1% 2.3 14.8
Misdemeanors	20.6%
Number of defendants whose case in U.S. district court was	

cases was slightly more than 8 months for all cases, but felonies took an average of 9½ months, as compared to an average of slightly more than 3 months for misdemeanors. Cases disposed of by guilty plea were disposed of in 7 months, on average.

64.640

Sentencing

terminated in 1993

Of the 53,435 defendants sentenced in 1993, 65% were given incarceration, another 30% were given probation (either alone or with incarceration), and 8% were given only a fine. Prison sentences were received by more than 90% of violent offenders, just under 90% of drug offenders, 55% of those convicted of fraud, and 49% of those convicted of embezzlement. The average prison sentence imposed on convicted felony offenders was 63 months. Violent offenders (90 months) and drug offenders (82 months) received the longest average prison terms.

Corrections

A total of 20,449 probation supervisions were terminated during 1993. Of all probationers who had been convicted of a felony (11,664), 56% were convicted of a property offense, 24% of a public-order offense, and 17% of a drug offense. A total of 17,031 offenders were terminated from parole or supervised release during 1993. Of those who had been convicted of a felony (16,306), 25% were convicted of a property offense, 16% of a public-order offense, 46% of a drug offense, and 13% of a violent offense.

During 1993 the Federal Bureau of Prisons received 37,018 prisoners from U.S. district courts and an additional 10,814 prisoners from other sources (such as violations of parole, probation, or supervised release). Forty-six percent of the prisoners received from U.S. district courts were drug offenders.

During 1993 a total of 39,973 prisoners were released. This was 7,859 fewer than the total number of prisoners received by any means. Consequently, during 1993 the number of Federal prisoners grew to 82,698.

In 1993 prisoners released for the first time on their Federal sentence had served an average of 24 months. Violent offenders released for the first time in 1993 had served an average of almost 5 years (56 months), and drug offenders, almost 3 years (33 months).

Most serious	Average number
offense at conviction	of months served
All offenses	23.9 mo
Violent offenses	55.9 mo
Property offenses	15.4 mo
Fraudulent	14.5
Other	18.1
Drug offenses	33.0 mo
Public-order offenses	12.4 mo
Regulatory	18.0
Other	12.1
Weapons	23.5

The 1993 Compendium of Federal Justice Statistics is a comprehensive Bureau of Justice Statistics report presenting an overview of Federal criminal case processing. The data in the compendium are extracted from the BJS Federal justice database, which links data describing each component of Federal processing. Data are presently included from the Executive Office for the U.S. Attorneys, the Administrative Office of the U.S. Courts which maintains data for the Pretrial Services Agency, on the criminal caseload in Federal courts, and of the Federal Probation Supervision Information System — the U.S. Sentencing Commission, and the U.S. Bureau of Prisons. Future editions of the compendium will incorporate data from additional Federal agencies.

The compendium describes the progress of Federal criminal suspects through prosecution (chapter 1), pretrial release (chapter 2), adjudication (chapter 3), sentencing (chapter 4), and supervision and corrections (chapter 5). Tables follow the text of each chapter.

Both individual and corporate cases are included in the tables, as are both felonies and misdemeanors, unless otherwise indicated. Corporations are not represented in tables based on data collected during pretrial interviews, in tables showing defendant characteristics, or in tables showing offenders sentenced to supervision or incarceration.

The 1993 compendium, eighth in a series which includes 1984, 1985, 1986, 1988, 1989, 1990, and 1992, describes each aspect of processing in relation to suspects or defendants who completed a pertinent stage of

processing during calendar year 1993. For example, the tables in chapter 1 describe suspects whose criminal matters were initiated during 1993 or those whose matters were concluded during 1993. Chapter 3 describes defendants whose cases were terminated or disposed in the Federal courts during calendar year 1993. These are not necessarily the same as the suspects whose criminal matters are tabulated in chapter 1.

In text discussions of tables, any comments about changes between 1992 and 1993 or between 1984 and 1993 are based on comparisons with the corresponding table in the Compendium of Federal Justice Statistics for the indicated year.

In the Federal justice database, individuals and corporations are tracked from one stage of processing to the next. Files are linked on the basis of names, demographic characteristics, and key events to permit a system-wide view of the Federal justice process. Consistent with Federal statute, identifiable data in the database may not be revealed or used for any purposes other than research or statistics.

Incomplete linkages do not affect any of the tables in this publication that are derived from a single data source, since records are included in the tabulated statistics whether or not they have been linked to other records in the database. However, some tables in this compendium provide greater richness and detail by drawing on more than one data source for each case; these tables are necessarily based on linked records only.

Organization of the compendium

Each chapter of the compendium describes a major stage in the processing of criminal suspects and defendants and combines data from all U.S. judicial districts. Geographically detailed data appear in the district tables at the end of this compendium. The contents of the compendium include:

System overview. This section provides a graphic overview of the Federal system. Figure 1 is a flow chart of Federal processing during 1993. Figure 2 describes the attrition of suspects from prosecutorial review through sentencing.

Chapter 1. This chapter describes decisions taken by Federal prosecutors in screening criminal matters and the characteristics of cases prosecuted or declined.

Chapter 2. This chapter provides information on judicial officers' decisions regarding pretrial release and detention, on defendant conduct while awaiting trial, and on the characteristics of defendants terminating pretrial services.

Chapter 3. This chapter describes actions of judges in U.S. district courts in adjudicating guilt or innocence. Characteristics of offenses and convicted offenders are described.

Chapter 4. This chapter describes sentencing decisions and offense and offender characteristics.

Chapter 5. This chapter addresses corrections. Data describe the time served in incarceration, prisoner movements into and out of Federal prison, and the results of supervision

under probation, parole, or supervised release.

Methodology. This section describes the procedures followed in analyzing data and developing tables.

Data notes. This section contains information on the exact universes of data uses in the tables as well as information relevant to the interpretation of individual tables.

Glossary. This section contains definitions for terms used in the compendium. Since many terms used in the text or tables have specialized meanings (either because they refer to Federal law or because of reporting procedures in the Federal agencies supplying the source data), readers are encouraged to check the glossary for exact definitions of tabulated data.

Note to reader

The tables in the compendium were constructed to permit valid comparisons within each table and to allow the reader to compare percentages (but not raw totals) across tables. It should be understood, however, that the total number of subjects shown in a particular table may not equal the number of subjects involved in a particular stage of processing, since some records could not be linked and some data sources did not include information on particular data elements classified in a particular table. Data notes indicate the exact universe for individual tables. Numbers cited in the text are based on exact calculations and may vary slightly from totals derived from tables.

Comparisons between selected statistics for 1993 and those for other years are presented in the BJS publication *Federal Criminal Case Processing, 1982-93,* which includes updates through part of 1994.* This compendium contains more complete information for 1993 than is found in *Federal Criminal Case Processing, 1982-93.*

The compendium is a statistical presentation of Federal criminal justice information with limited analyses of trends or explanatory factors underlying the statistics. Analyses of Federal justice statistics may be found in Special Reports and other publications, some of which are cited in the compendium. Assessment of changing patterns in the compendium tabulations may depend on detailed examination of subcategories not shown in the tabulations or may require other sources of information, such as knowledge of legislation or Federal agency procedures.

The compendium is prepared under the Bureau of Justice Statistics Federal Justice Statistics Program. The BJS Federal justice database, maintained under the program, is available for public use at the National Archive of Criminal Justice Data, Interuniversity Consortium for Political and Social Research, as data collection ICPSR 9296.

**Federal Criminal Case Processing, 1982-93, with Preliminary Data for 1994,* Bureau of Justice Statistics, May 1996 (NCJ-160088).



Federal criminal case processing, 1993

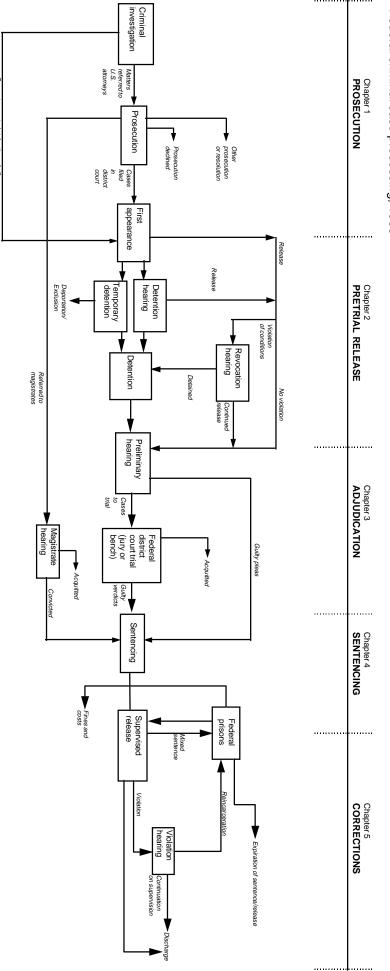


Figure 1

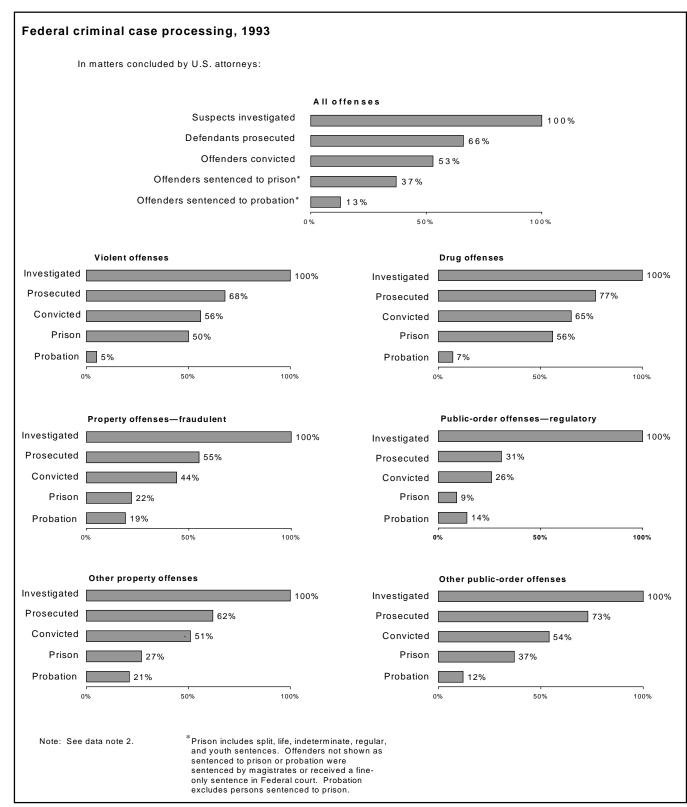


Figure 2.