

**U.S. Department of Justice** Office of Justice Programs



**Bureau of Justice Statistics** 

# **Compendium of Federal Justice Statistics, 2003**

# Federal criminal case processing, October 1, 2002-September 30, 2003



A Federal Justice Statistics Program Report

# **U.S. Department of Justice**

Office of Justice Programs 810 Seventh Street, N.W. Washington, D.C. 20531

> Alberto R. Gonzales Attorney General

**Office of Justice Programs** Partnerships for Safer Communities

> Regina B. Schofield Assistant Attorney General

World Wide Web site: http://www.ojp.usdoj.gov

# **Bureau of Justice Statistics**

Lawrence A. Greenfeld Director

World Wide Web site: http://www.ojp.usdoj.gov/bjs

For information contact National Criminal Justice Reference Service 1-800-851-3420

## **U.S. Department of Justice**

Office of Justice Programs Bureau of Justice Statistics

Lawrence A. Greenfeld Director, BJS

This Bureau of Justice Statistics Report was prepared by the Urban Institute under the supervision of Steven K. Smith and Mark Motivans of the Bureau of Justice Statistics (BJS). This report was prepared under BJS grant number 98-BJ-CX-K015. Principal staff at the Urban Institute were Laura Winterfield, William Adams, Avi Bhati, Kamala Mallik Kane, Barbara Parthasarathy, Christine Arriola, and Yan Yuan. Layout and design were by David Williams. Tom Hester of BJS provided editorial review.

This report is made possible through the cooperation of the following Federal agencies and their staffs: The United States Marshals Service (USMS), the Drug Enforcement Administration (DEA), the Administrative Office of the United States Courts (AOUSC), the Executive Office for U.S. Attorneys (EOUSA), and the Federal Bureau of Prisons (BOP). The staff who provided expert advice about the source records include: Joe Briggs (USMS); Steven Schlesinger and Catherine Whitaker (AOUSC); Barbara Tone, Siobhan Sperin, and Laurie Hamilton (EOUSA); Sue Allison (BOP); and Lou Reedt and Christine Kitchens (U.S. Sentencing Commission).

BJS authorizes any person to reproduce, publish, translate, or otherwise use all or any part of the material in this publication; citation to source, however, is appreciated.

An electronic version of this report and the data underlying graphics may be found on the BJS Internet Home Page (http://www.ojp.usdoj.gov/bjs/). The BJS-sponsored Federal Justice Statistics Resource Center (FJSRC) Internet Home Page (http://fjsrc.urban.org) provides online access to the Federal Justice database. Users may download data from the Federal Justice database for independent analysis or use the online query system to quickly obtain customized statistics.

## Highlights, 1

Arrest Prosecution Pretrial release Adjudication Sentencing Appeals Corrections

# Introduction, 5

Organization of the *Compendium* Modifications in the 2003 *Compendium* Notes to reader

#### System overview, 7

# Chapter 1. Arrests for Federal offenses, 11

Number arrested and booked by offense categories Number arrested and booked by law enforcement agencies Suspects arrested and booked across demographic groups Arrests reported by DEA agents Fugitive investigations

Tables, 17

Chapter notes, 24

# Chapter 2. Prosecution, 25

U.S. attorneys' decisions Suspects in matters received Disposition of suspects in matters concluded

Tables, 31

Chapter notes, 37

# Chapter 3. Pretrial release, 39

Types of pretrial release Factors relating to release or detention Outcomes for pretrial cases commenced Outcomes for pretrial cases terminated Pretrial outcomes across demographic groups Length of pretrial detention Tables, 45

Chapter notes, 55

#### Chapter 4. Adjudication, 57

Defendants in criminal cases commenced Defendants in criminal cases terminated Case processing times Convictions by U.S. magistrates Characteristics of convicted defendants

Tables, 61

Chapter notes, 66

## Chapter 5. Sentencing, 67

Offenders convicted and sentences imposed Average prison sentences imposed Relationship between sentence imposed and mode of conviction Characteristics of offenders sentenced to prison Tables, 73

Chapter notes, 79

# Chapter 6. Appeals, 81

Appeals filed Appeals terminated Tables, 85

Chapter notes, 90

# Chapter 7. Corrections, 91

Federal offenders under supervision

Outcomes of offenders terminating supervision Characteristics of offenders terminating supervision Admissions, releases, and standing population of prisoners in the Federal Bureau of Prisons Federal prisoners: First releases and time served Characteristics of Federal prisoners Tables, 99

Chapter notes, 113

#### Methodology, 115

The Federal justice database Table construction and interpretation Offense classifications Source agencies for *Compendium* data tables

Glossary, 119

# Chapter 1. Arrests for Federal offenses, 17

October 1, 2002 - September 30, 2003

- 1.1. Suspects arrested for Federal offenses and booked by USMS, by offense
- 1.2. Suspects arrested for Federal offenses and booked by USMS, by Federal law enforcement agency
- 1.3. Characteristics of Federal arrestees booked by USMS
- 1.4. Characteristics of suspects arrested by Drug Enforcement Administration agents, by type of drug
- Characteristics of suspects arrested by Drug Enforcement Administration agents, by weapons involved at time of arrest
- 1.6. Warrants initiated, by warrant type
- 1.7. Warrants cleared, by warrant type
- 1.8. Time from warrant inititation to clearance, by warrant characteristics
- 1.9. Time from warrant initiation to clearance, by warrant type

## Chapter 2. Prosecution, 31

October 1, 2002 - September 30, 2003

2.1. Suspects in matters received by

- U.S. attorneys, by offense2.2. Disposition of suspects in matters concluded, by offense
- 2.3. Suspects in matters concluded and declined, by investigating agency
- 2.4. Basis for declination of prosecution by U.S. attorneys
- 2.5. Disposition of matters declined for prosecution by U.S. Attorneys, by offense
- 2.6. Mean and median processing times from receipt to filing or declination, by offense

#### Chapter 3. Pretrial release, 45

October 1, 2002 - September 30, 2003

- 3.1. Outcomes of initial hearing and detention hearing for cases commenced, by offense
- 3.2. Type of pretrial release for cases terminated, by offense
- 3.3. Type of pretrial release for cases terminated, by defendant characteristics

- 3.4. Form of pretrial detention for cases terminated, by offense
- 3.5. Form of pretrial detention for cases terminated, by defendant characteristics
- 3.6. Pretrial detention hearing outcomes for cases terminated, by offense
- 3.7. Pretrial detention hearing outcomes for cases terminated, by defendant characteristics
- 3.8. Behavior of defendants released prior to trial for cases terminated, by offense
- 3.9. Behavior of defendants released prior to trial for cases terminated, by type of release
- 3.10. Behavior of defendants released prior to trial for cases terminated, by defendant characteristics
- 3.11. Length of pretrial detention for cases terminated, by form of release or detention, and most serious offense charged

## Chapter 4. Adjudication, 61

October 1, 2002 - September 30, 2003

- 4.1. Defendants in criminal cases commenced, by offense
- 4.2. Disposition of criminal cases terminated, by offense
- 4.3. Time from filing to disposition of criminal cases terminated
- 4.4. Dispositions by U.S. magistrates
- 4.5. Characteristics of convicted offenders

#### Chapter 5. Sentencing, 73

October 1, 2002 - September 30, 2003

- 5.1. Sentence types for offenders sentenced in criminal cases terminated, by offense
- 5.2. Type and length of sentences imposed for sentenced offenders, by offense
- 5.3. Sentences imposed on convicted offenders, by offense of conviction and method of disposition
- 5.4. Convicted offenders sentenced to incarceration, by offense and offender characteristics
- 5.5. Average incarceration sentence lengths imposed, for sentenced offenders, by offense and offender characteristics

5.6. Median incarceration sentence lengths imposed, for sentenced offenders, by offense and offender characteristics

## Chapter 6. Appeals, 85

October 1, 2002 - September 30, 2003

- 6.1. Criminal appeals filed, by type of criminal case and offense
- 6.2. Criminal appeals filed and criminal appeals terminated, by offense
- 6.3. Criminal appeals terminated, by type of criminal case and offense
- 6.4. Disposition of criminal appeals terminated, by offense
- 6.5. Criminal appeals cases terminated on the merits, by offense

# Chapter 7. Corrections, 99

October 1, 2002 - September 30, 2003

- 7.1. Federal offenders under supervision, by offense
- 7.2. Characteristics of Federal offenders under supervision, by offense
- 7.3. Outcomes of probation supervision, by offense
- 7.4. Characteristics of offenders terminating probation supervision
- 7.5. Outcomes of supervised release, by offense
- 7.6. Characteristics of offenders terminating supervised release
- 7.7. Outcomes of parole, by offense
- 7.8. Characteristics of offenders terminating parole
- 7.9. Admissions and releases of Federal prisoners, by offense
- 7.10. Characteristics of Federal prison population, by major offense category
- 7.11. Number of first releases from Federal prison, by release method and sentence length
- 7.12. Average time to first release and percent of sentence served, for prisoners released by standard methods
- 7.13. Mean time served to first release, by length of sentence imposed, offense, and type of case, for prisoners released by standard methods

- 7.14. Percent of sentence served to first release, by length of sentence imposed, offense, and type of case, for prisoners released by standard methods
- 7.15. Characteristics of first releases from prison, by offense, all releases
- 7.16. Mean time served to first release from Federal prison for prisoners released by standard methods, by offense and offender characteristics

#### Highlights, 1

October 1, 2002 - September 30, 2003

- Figure H.1. Average length of sentences imposed, by offense
- Figure H.2. Admissions to Federal Bureau of Prisons, releases, and prisoners at yearend, by offense
- Figure H.3. Average time to first release, standard releases, by offense

## System overview, 7

October 1, 2002 - September 30, 2003

- Figure S.1. System overview, Federal criminal case processing
- Figure S.2. Federal criminal case processing outcomes

# Chapter 1. Arrests for Federal offenses, 13

October 1, 2002 - September 30, 2003

- Figure 1.1. Type of drug involved in drug arrests, by race of arrestee
- Figure 1.2. Type of immigration arrests
- Figure 1.3. Type of drug violation
- Figure 1.4. Suspects arrested by the DEA, by State where arrested
- Figure 1.5. Time from warrant initiation to closing, by warrant type

#### Chapter 2. Prosecution, 27

October 1, 2002 - September 30, 2003

- Figure 2.1. Suspects in matters concluded: Percentage of suspects that were prosecuted in U.S. district court, by most serious offense investigated
- Figure 2.2. Suspects in matters referred by Federal judicial district

#### Chapter 3. Pretrial release, 41

October 1, 2002 - September 30, 2003

- Figure 3.1. Percent of defendants released prior to case disposition, by offense category
- Figure 3.2. Detention hearings held, by offense category
- Figure 3.3. Pretrial release rates, by defendant characteristics
- Figure 3.4. Pretrial release violation and revocation rates, for cases terminated

#### Chapter 4. Adjudication, 59

October 1, 2002 - September 30, 2003

- Figure 4.1. Disposition of cases terminated
- Figure 4.2. Average time from filing to disposition of cases terminated, by offense
- Figure 4.3. Percent of cases concluded in 2003 that went to trial, by Federal judicial district

## Chapter 5. Sentencing, 69

- October 1, 2002 September 30, 2003
- Figure 5.1. Rates of incarceration and probation for offenders convicted and sentenced in cases that terminated
- Figure 5.2. Incarceration and probation sentence lengths (in months) of offenders convicted and sentenced in cases that terminated
- Figure 5.3. Average prison sentences imposed on defendants convicted at trial or by guilty plea

#### Chapter 6. Appeals, 83

October 1, 2002 - September 30, 2003

- Figure 6.1. Types of criminal appeal
- cases filed Figure 6.2. Appeals cases filed, by type of offense
- Figure 6.3. Disposition of criminal appeals terminated

#### Chapter 7. Corrections, 93

October 1, 2002 - September 30, 2003

- Figure 7.1. Violation rates of offenders terminating probation, supervised release, or parole, by type of violation
- Figure 7.2. Violation rates of offenders completing probation, supervised release, or parole, by category of offense
- Figure 7.3. Rates of violation of conditions of supervision, by level of education
- Figure 7.4. Mean lengths of sentence imposed and time served (in months), for offenders released from prison for the first time, by offense
- Figure 7.5. Characteristics of first releasees

During 2003 the Homeland Security Act took effect, reorganizing several Federal law enforcement agencies into the Department of Homeland Security. The agencies that comprised the new department were responsible for roughly one-third of all Federal arrests and bookings in 2003. The number of suspects investigated by U.S. attorneys increased between 2002 and 2003, from 124,335 to 130,078. About three-quarters of those for which the investigation was concluded were prosecuted — either before a U.S. district court judge (62%) or before a U.S. magistrate (12%) - and 26% of those investigated were not prosecuted by U.S. attorneys.

The number of defendants prosecuted in Federal courts increased slightly between 2002 and 2003, from 90,407 to 94,916.

The number of offenders under Federal correctional supervision increased 84% between 1990 and 2003. At the end of fiscal year 2003, the number of offenders in Federal prison or on community supervision was 261,435 compared to 141,790 during 1990.

At the end of fiscal year 2003, the number of Federal inmates serving a sentence of imprisonment was 152,459. The number under community supervision was 108,976. Over 72% of those under community supervision were on post-incarceration supervised release (75,766) or parole (3,239).

# Arrest

During 2003, 126,878 suspects were arrested by Federal law enforcement agencies for violations of Federal law. Twenty-slx percent of those arrested and booked by the U.S. Marshals Service were for drug offenses, 22% for immigration offenses, 18% for supervision violations, 13% for property offenses, 7% each for public-order and weapon offenses, and 4% each for violent offenses and to secure and safeguard a material witness.

Several Federal agencies were moved to the new Department of

Homeland Security in 2003, including the Immigration and Naturalization Service, the Coast Guard, the Customs Service, and the Secret Service. During 2003 the agencies that would comprise Homeland Security were responsible for about one-third of arrests and bookings. Within the Department of Justice, the U.S. Marshals Service made 28% of the arrests; the Drug Enforcement Administration 10%, and the Federal Bureau of Investigation 8%.

# Prosecution

During 2003 U.S. attorneys initiated criminal investigations involving 130,078 suspects, and they concluded their investigations of 128,518 suspects. Twenty-nine percent of the suspects were investigated for drug, 21% for property, 18% for public order, 16% for immigration, 11% for weapon, and 4% for violent offenses.

Of the suspects in criminal matters concluded, U.S. attorneys prosecuted 80,106 in U.S. district courts and 14,810 were disposed of before U.S. magistrates. During 2003, U.S. attorneys declined 26% of matters concluded.

Suspects in criminal matters involving immigration or drug offenses were more likely to be prosecuted in a U.S. district court (81% and 76%, respectively) than were suspects involved in weapon (71%), violent (56%), property (53%), or public-order offenses (30%). Suspects involved in property offenses (such as fraud) or violent offenses were more likely to be declined for prosecution (about 40%) than were suspects investigated for public-order offenses (38%), weapon (27%), drug (18%), or immigration (6%) offenses.

# **Pretrial release**

Of 83,419 pretrial cases commenced in 2003, 35% of defendants were released after either an initial or detention hearing, while 64% were detained, and less than 1 % were dismissed. During 2003, 41% of the 76,305 defendants who terminated pretrial services were released at some time prior to their criminal trial. Defendants charged with property offenses or public-order offenses were more likely to be released prior to trial (76% and 67%, respectively) than were defendants charged with weapon (42%), drug (39%), violent (36%), or immigration (8%) offenses.

The proportion of defendants released prior to trial decreased from 62% during 1990 to 41% during 2003.

Defendants having a prior criminal history of serious or violent crimes were less likely to be released than those without a prior criminal history; defendants with a greater number of prior convictions were less likely to be released than those with fewer prior convictions. About 21% of the defendants with a prior violent felony conviction were released before trial, while 60% of defendants with no prior convictions were released. Forty-two percent of defendants with one prior conviction were released, as compared to 33% of defendants having two to four prior convictions and about 25% of defendants having five or more prior convictions.

Eighty percent of defendants released prior to trial completed their periods of release without violating the conditions of their release. Twenty percent of defendants released violated the conditions of their release, and 8% of defendants had their release revoked. Defendants charged with weapon or drug offenses were more likely to commit at least one violation of their conditions of release (32% and 30%, respectively), while defendants charged with weapon, violent, or drug offenses were more likely to have their release revoked (14% for weapon offenses and 11% each for violent or drug offenses) than were other defendants.

Defendants released during 2003 were more likely to violate the conditions of their pretrial release than those released during 1990 (20% compared to 12%).

## Adjudication

During 2003, 92,085 defendants were charged in Federal courts with a criminal offense, 87% of whom were charged with felonies. Of the defendants charged with felonies, 38% were prosecuted for drug, 20% each for property, and immigration, 12% for weapon, 6% for public-order, and 4% for violent offenses.

The number of defendants charged with a felony immigration offense increased by 22% between 2002 and 2003, from 13,101 to 15,997. The number charged with a felony weapon offense increased by 23%, from 8,104 to 9,961.

Criminal cases were concluded against 85,106 defendants during 2003, 87% of whom had been charged with felonies. The proportion of defendants convicted in the Federal courts increased from 81% during 1990 to 89% during 2003. The proportion of convicted defendants who pleaded guilty increased from 87% during 1990 to 96% during 2003.

About 92% of defendants charged with felonies were convicted. The conviction rate was similar for the major offense categories: 97% of defendants charged with immigration offenses, 92% of drug defendants, 91% of property and violent defendants, 90% of weapon defendants, and 86% of public-order defendants.

#### Sentencing

Defendants convicted during 2003 were more likely to be sentenced to prison than those convicted during 1990. During 2003 about 76% of defendants were sentenced to prison compared to 60% of those sentenced during 1990.

Ninety-three percent of felony violent offenders received prison terms, as did 92% of felony weapon and drug offenders, 87% of felony immigration offenders, 70% of felony public-order offenders, and 60% of felony property offenders. Average length of prison sentences imposed, by offense, October 1, 2002 -September 30, 2003

Most serious offense of conviction	Average sen- tence length
All offenses	58.7 mo
Felonies Violent offenses	60.3 97.2
Property offenses	27.3
Drug offenses	81.4
Public-order offenses	42.9
Weapon offenses	83.7
Immigration offenses	26.7
Misdemeanors	9.1

The 57,629 offenders sentenced to prison received, on average, 58.7 months of imprisonment. Offenders sentenced for felony violent offenses, felony weapon offenses, and felony drug offenses received longer average prison terms (97.2, 83.7, and 81.4 months, respectively) than those convicted of felony property, immigration, public-order offenses (27.3, 26.7, and 42.9 months, respectively).

While the proportion of defendants sentenced to prison is at an all-time high, average prison sentences have declined from the peak attained during 1992. During 1992 the average prison term imposed was 62.6 months; for drug felony offenders, the average term was 84.1 months. Violent felony offenders, however, received a longer sentence in 2003 (97.2 months compared to 94.8 months in 1992).

## Appeals

Between 1994 and 2003, the number of appeals received by the U.S. Courts of Appeals remained relatively stable — between about 9,000 and 12,000 annually. However, the proportion of criminal defendants appealing some aspect of their conviction decreased from 21% during 1994 to 16% during 2003.

During 2003, 11,968 criminal appeals were filed, a 6% increase from FY2001 (11,281). Eighty-five percent of all appeals filed were appeals of convictions for offenses sentenced under the sentencing guidelines.Slxtyone percent of the guideline-based appeals filed challenged both the conviction and sentence imposed. Of the 11,678 appeals terminated during 2003, 75% (or 8,728) were terminated on the merits. In 84% of the appeals terminated on the merits, the district court ruling was affirmed, at least in part.

# Corrections

#### Community supervision

Between 1990 and 2003, the number of offenders on community supervision increased by 29%, from 84,801 during 1990 to 108,976 during 2003. While nearly equal proportions of offenders were serving terms of probation and post-incarceration supervision (parole or supervised release) during 1990, during 2003, over 72% were serving a term of postincarceration supervision (70% supervised release and 3% parole) while 28% were on probation.

Admissions to Federal Bureau of Prisons, releases, and prisoners at yearend, by offense, October 1, 2002 - September 30, 2003

Most serious offense of conviction	All admissions	All releases	Population at yearend	
All offenses	72,675	63,732	152,459	
Violent offenses	6.7%	7.6%	8.9%	
Property offenses	16.0	17.6	7.0	
Drug offenses	41.9	40.4	56.7	
Public-order offenses	7.3	7.7	5.6	
Weapon offenses	9.8	7.6	10.6	
Immigration offenses	18.3	19.0	11.2	

Note: Percentages of offenses do not total to 100% due to offenders whose most serious offense of conviction is unknown or indeterminable.

Drug offenders comprised 18% of offenders on probation, 54% of offenders serving terms of supervised release, and 41% of offenders on parole. Property offenders comprised 45% of offenders on probation, 23% of offenders serving terms of supervised release, and 8% of offenders on parole.

A total of 15,294 offenders terminated probation during 2003. Most of these offenders (80%) completed their terms of probation successfully. Twelve percent of probationers terminating supervision during 2003 committed technical violations; 6% committed new crimes.

A total of 30,585 offenders completed terms of supervised release during 2003. Of these offenders, 62% successfully completed their terms without violating conditions of release; 23% committed technical violations; and 13% committed new crimes.

A total of 1,504 offenders completed terms of parole during 2003. Of these offenders, 52% successfully completed their terms without violating conditions of release; 28% committed technical violations; and 15% committed new crimes.

#### Prison

Between 1990 and 2003, the number of inmates serving a sentence of imprisonment increased by 168%, from 56,989 during 1990 to 152,459 during 2003.

During 2003, 53,562 prisoners were received by the Bureau of Prisons from U.S. district court commitments. An additional 19,113 prisoners were returned to Federal prison for violating conditions of probation, parole, or supervised release, or were admitted to Federal prison from elsewhere than a U.S. district court. Drug offenders — who comprised 41% of persons admitted into Federal prison — comprised the largest percentage of persons in prison (56%) at the end of 2003.

During 2003, 45,820 prisoners were released for the first time from Federal prison after commitment by a U.S. district court. Of these, 40,780 were released by standard methods and 5,040 were released by extraordinary means (death, treaty transfer, sentence commutation, or drug treatment). An additional 17,912 prisoners were released from subsequent commitments to Federal prison.

Average time served by Federal offenders increased from 24 months during 1994 to 33 months during 2003. The proportion of the sentence served increased from 65% during 1990 to 91% during 2003.

Violent, weapon, and drug offenders were among those offenders who served the longest prison terms (64 months for violent offenders and 44 months for weapon offenders and 44 for drug offenders).

#### Average time to first release, standard releases, by offense, October 1, 2002 -September 30, 2003

Most serious original offense of conviction All offenses	Mean time served 32.9 mo
Violent offenses	63.5 16.4
Property offenses Drug offenses	44.3
Public-order offenses Weapon offenses	25.4 42.7
Immigration offenses	21.1

This Bureau of Justice Statistics (BJS) report presents an overview of case processing in the Federal criminal justice system. The data presented are compiled from the BJS Federal Justice Statistics Program (FJSP) database. The FJSP database includes data provided by the U.S. Marshals Service, Drug Enforcement Administration (DEA), Administrative Office of the U.S. Courts, Executive Office for the U.S. Attorneys, Federal Bureau of Prisons, and U.S. Sentencing Commission. The Administrative Office of the U.S. Courts, in addition to providing data describing defendants in criminal cases processed by the Federal judiciary, provides data describing defendants processed by the Federal pretrial services agencies and the Federal probation and supervision service. The data can be downloaded from the Federal Justice Statistics Resource Center at <http://fjsrc.urban.org>.

Each agency reports on cases processed during a given year in an annual statistical report. These reports are often incomparable across agencies due to the varying methods the agencies use to report case processing activities. As reported by an interagency working group, headed by BJS, the differences in the case processing statistics are attributable, in part, to the differing needs and missions of the agencies. The working group found the following differences in reported statistics:

- the universe of cases reported during a given period — some agencies report on those case processing events that occurred during a particular period, whereas others report on those events recorded during a particular period; and
- many of the commonly used case processing statistics — suspect/defendant processed, offense committed, disposition, and sentence imposed — are defined differently across agencies.

BJS, through its FJSP, has recognized the incomparability of these annual statistical reports and has attempted to reconcile many of the differences identified by the working group. For instance, by combining databases from several years, BJS is able to report on those cases that actually occurred during the reporting period. Commonly used case processing statistics are made comparable across stages by applying uniform definitions to data obtained from each agency. Because definitions in the FJSP are consistent with those categories in BJS programs describing State defendants convicted, sentenced, or imprisoned, the comparison of Federal and State case processing statistics is facilitated.

The 2003 *Compendium*, 18<sup>th</sup> in a series which includes 1984, 1985, 1986, 1988, 1989, 1990, 1992, 1993, 1994, 1995, 1996, 1997, 1998, 1999, 2000, 2001 and 2002, describes defendants processed at each stage of the Federal justice system - arrest by Federal law enforcement agencies (chapter 1), investigation and prosecution by the U.S. attorneys (chapter 2), pretrial release or detention (chapter 3), adjudication in the U.S. district courts (chapter 4), sentencing (chapter 5), appeal of the conviction and/or sentence imposed (chapter 6), and corrections (chapter 7) - for the 12month period ending September 30, 2003 (the Federal fiscal year). Prior to 1994, the Compendium was reported on a calendar-year basis.

The tables presented report events that occurred during the Federal fiscal vear — October 1, 2002 - September 30, 2003. Generally, the tables include both individual and organizational defendants. Organizational defendants are not included in tables showing defendants sentenced to incarceration, or tables describing offenders under post-conviction community supervision. Juvenile offenders charged as adults are included in the reported statistics. Felony and misdemeanor distinctions are provided where possible (see "Offense classifications" in Methodology).

# Organization of the Compendium

Each chapter of the *Compendium* describes a major stage in the processing of criminal suspects and defendants. Each chapter contains *Chapter notes* that describe the universes of data used in the tables and information relevant to the interpretation of individual tables. The *Compendium* contains the following:

Chapter 1 describes arrests made by Federal law enforcement agencies for violations of Federal law, including the characteristics of arrestees; warrants initiated and cleared by the U.S. Marshals Service are also reported.

Chapter 2 describes decisions made by Federal prosecutors in screening criminal matters and the characteristics of defendants in cases prosecuted or declined for prosecution.

Chapter 3 describes the pretrial release and detention practices of the Federal judiciary, including the characteristics of defendants detained or released pending trial.

Chapter 4 describes actions by the Federal judiciary in adjudicating defendants in cases filed by the U.S. attorneys, including the offense charged and characteristics of defendants convicted.

Chapter 5 describes the sentences imposed by the Federal judiciary on convicted defendants, including the characteristics of defendants sentenced.

Chapter 6 describes appeals of criminal convictions and sentences imposed in the Federal courts, including the original offense charged.

Chapter 7 describes defendants under Federal correctional supervision — probation, parole, and supervised release — including the outcome of the supervision (successful completion or violations), admissions to and releases from Federal prison, and time served by Federal inmates. The Methodology section describes the procedures followed in analyzing data and developing tables.

The Glossary contains definitions for terms used in the *Compendium*. Since many terms used in the text and tables have specialized meanings (either because they refer to Federal law or because of reporting procedures by the Federal agencies supplying the data), readers are encouraged to check the glossary for exact definitions of tabulated data.

# Modifications in the 2003 *Compendium*

Several Federal agencies that had been part of the Justice, Transportation, and Treasury departments were moved to the new Department of Homeland Security in 2003, including the Immigration and Naturalization Service, the Coast Guard, the Customs Service, and the Secret Service. This reorganization affects the distribution of arrests across agencies in table 1.2 and does not permit direct comparisons with prior years' *Compendia*.

The FY2003 *Compendium* introduces data about fugitive investigations obtained from the U.S. Marshals Service's Warrant Information Network. Chapter 1 contains 4 new tables (1.6 --1.9) with data about warrants initiated and cleared, including time from warrant initiation to clearance.

## Notes to reader

The tables in the *Compendium* were constructed to permit valid comparisons within each table and to allow the reader to compare percentages (but not raw totals) across tables. It should be understood, however, that the total number of subjects/defendants shown in a particular table may not equal the number of subjects/defendants involved in a particular stage of processing, since some records could not be linked and some data sources did not include information on particular data elements classified in a particular table. Data notes indicate the exact universe for individual tables.

The Compendium is a statistical presentation of Federal criminal justice information with limited analyses of trends or explanatory factors underlying the statistics. Analyses of Federal justice statistics may be found in special reports and other publications, some of which are cited in the Compendium. Assessment of changing patterns in the Compendium tabulations may depend on detailed examination of sub-categories not shown in the tabulations or may require other sources of information, such as knowledge of legislation or Federal agency procedures.

Chapter 2

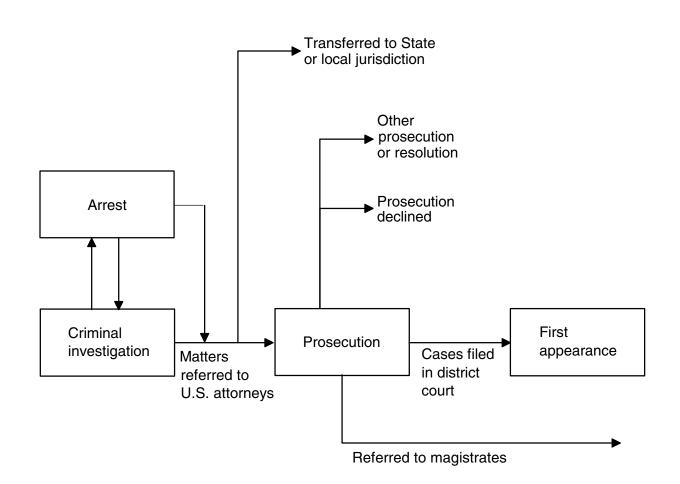
Prosecution

Discussion		7
------------	--	---

# Tables

October 1, 2002 – September 30, 2003

2.1.	Suspects in matters received by U.S. attorneys, by offense
2.2.	Disposition of suspects in matters concluded, by offense
2.3.	Suspects in matters concluded and declined, by investigating agency
2.4.	Basis for declination of prosecution by U.S. attorneys
2.5.	Disposition of matters declined for prosecution by U.S. attorneys, by offense
2.6.	Mean and median processing times from receipt to filing or declination, by offense
Chapter n	otes



Federal criminal cases may be brought by the U. S. Attorney's Office, by the Criminal Division of the U.S. Department of Justice, or by other authorized law enforcement agencies such as the U.S. Marshals Service. The 93 U.S. attorneys serve as the chief Federal law enforcement officers within their respective districts.

Investigations are most commonly referred to a U.S. attorney by a Federal investigative agency (primarily the Federal Bureau of Investigation; the Drug Enforcement Administration; the Immigration and Naturalization Service; the Customs Bureau; the Bureau of Alcohol, Tobacco, and Firearms; and the Secret Service) or by a State or local investigative agency. Investigations may also be initiated — and cases brought directly - by U.S. attorneys or by the Criminal Division of the U.S. Department of Justice. This chapter reports on suspects that were at least partially investigated by U.S. attorneys.

#### U.S. attorneys' decisions

After criminal investigations are initiated and criminal suspects are referred to them, U.S. attorneys may file charges against defendants in a U.S. district court, or they may file cases before U.S. magistrates, who have the authority to adjudicate misdemeanor offenses (18 U.S.C. § 3401); because of the relatively less serious nature of these cases, and because they are handled by magistrates, the U.S. attorneys count these cases as criminal matters disposed by U.S. magistrates. U.S. attorneys may also decline to file charges for reasons such as weak or insufficient evidence, minimal Federal interest, lack of resources, or lack of criminal intent. Matters that are declined may be referred to another authority for prosecution or be settled through alternative resolution procedures.

The decision to prosecute a suspect in a criminal matter depends upon many factors, including the Attorney General's priorities, U.S. attorney priorities and resources, laws governing

# Immigration and drug suspects were the most likely to be prosecuted before a U.S. district court judge

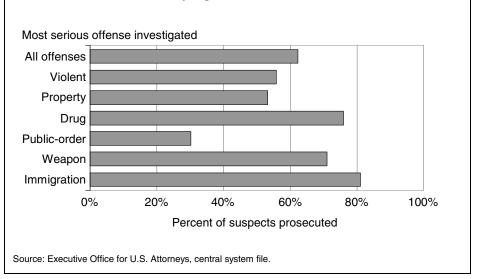


Figure 2.1. Suspects in matters concluded: Percentage of suspects that were prosecuted in U.S. district court, by most serious offense investigated, October 1, 2002 - September 30, 2003

each type of offense, and the strength of evidence in each case.

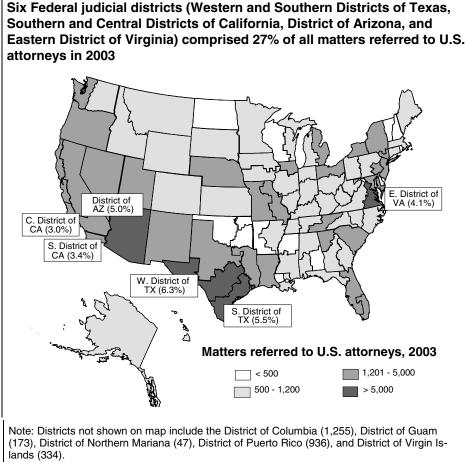
During 2003, 62% of the suspects investigated by U.S. attorneys were prosecuted in U.S. district court, and U.S. magistrates handled an additional 12%. Suspects were prosecuted at different rates depending on the offense involved (figure 2.1). Suspects in immigration matters were the most likely to be prosecuted; 81% had charges filed against them in U.S. district court and an additional 13% had charges filed before a U.S. magistrate. The rate of prosecution was similar for drug offenses, with 76% of suspects having charges filed in district court and 6% having charges filed in magistrate court. About two-thirds of suspects in weapon and violent offense matters were prosecuted, with most (71% and 56%, respectively) being prosecuted in district court.

Public-order and property offenses were the least likely to be prosecuted. Thirty percent of public-order suspects were prosecuted in U.S. district court, and 32% were concluded by magistrates. Fifty-three percent of property suspects were prosecuted in district court.

# Suspects in matters received (table 2.1)

During 2003 there were 130,078 suspects in new matters received for investigation by U.S. attorneys. Of these suspects, nearly one-third (29%) were investigated for drug offenses; about one-fifth (21%) for property offenses; 18% for public-order offenses; 16% for immigration offenses; 11% for weapon offenses; and 4% for violent offenses. Investigating and prosecuting terrorism threats and related persons and enterprises was the highest priority for 2003, although violent crimes-particularly those involving firearms-as well as identifying, disrupting, and dismantling drug trafficking organizations continued to be high priorities. Other areas of special emphasis during 2003 included corporate fraud and civil rights prosecution.1

<sup>&</sup>lt;sup>1</sup>Statistical Report, United States Attorneys' Offices, Fiscal Year 2003. U.S. Department of Justice, Executive Office for United States Attorneys, Washington, DC.



Source: Executive Office for U.S. Attorneys, central system file, fiscal year.

Figure 2.2. Suspects in matters referred by Federal judicial district, October 1, 2002 - September 30, 2003

# Disposition of suspects in matters concluded (tables 2.2-2.6)

Upon receiving a matter, a U.S. attorney may either decline it for prosecution immediately or investigate further. Upon conclusion of the investigation, U.S. attorneys may file criminal charges in a U.S. district court, refer the matter to a U.S. magistrate, or decline the case for Federal prosecution. Of the 128,518 suspects in criminal matters concluded during 2003, 62% were prosecuted in U.S. district court, 12% were referred to U.S. magistrates, and 26% were declined for Federal prosecution.<sup>2</sup> Suspects prosecuted in U.S. district court (table 2.2) - U.S. attorneys prosecuted 80,106 suspects in U.S. district courts during 2003. The likelihood of prosecution in U.S. district court varied widely across offense categories. Suspects involved in immigration and drug offenses were more likely to be prosecuted than suspects in other types of offenses. U.S. attorneys filed charges in district court against most (81%) of the suspects involved in immigration offenses and most (76%) of the suspects involved in drug offenses; 71% of those in weapon offenses; 56% of those in violent offenses; 53% of those in property offenses; and 30% of those in public-order offenses.

Differences in rates of prosecution within major categories were substantial. For example, among violent

offenses, 77% of robbery suspects were prosecuted, while 41% of murder suspects, 45% of assault suspects, 30% of kidnaping suspects, and approximately 38% of sexual abuse suspects were prosecuted in U.S. district courts. Among suspects investigated for property offenses, those in counterfeiting matters had the highest rate of prosecution (65%), while those investigated for arson and explosives had the lowest rate of prosecution (42%). Among suspects investigated for public-order offenses, those in antitrust (77%), tax law (66%), and gambling matters (61%) were much more likely to be prosecuted than suspects in civil rights (8%) and conspiracy (9%) matters.

Suspects in matters concluded by U.S. magistrates (table 2.2) - During 2003, U.S. attorneys referred 12% of all the criminal matters they investigated to U.S. magistrates. Cases concluded by U.S. magistrates are, by statute, misdemeanors.<sup>3</sup> Public-order offenses comprised 48% of all matters concluded by U.S. magistrates; most of these were conspiracy, aiding and abetting, and jurisdictional offenses (27%) and escape violations (7%). Immigration (18%), drug (16%) and property offenses (13%) were also common. Violent and weapon offenses comprised the smallest portion of the matters disposed by magistrates (2% each).

For most offenses, the likelihood that a U.S. magistrate concluded the matter was relatively low. Offenses having comparably high rates of disposal by magistrates included traffic offenses (97%); conspiracy, aiding and abetting and jurisdictional offenses (86%); other property violations (74%); and wildlife offenses (67%).

<sup>&</sup>lt;sup>2</sup>The number of suspects in criminal matters concluded is not comparable to the 1993 and prior compendia. See *Chapter notes*, item 2, p. 37, for details.

<sup>&</sup>lt;sup>3</sup>At the time that U.S. attorneys receive them, matters may not be classifiable as felonies or misdemeanors. If a U.S. magistrate disposes of a case — or what the U.S. attorneys call a "matter" — its offense level has been determined, by statute, to be a misdemeanor.

Suspects in matters concluded and declined, by investigating agency

(table 2.3) — During 2003, 55% of suspects in matters concluded were investigated by components of the Department of Justice; the Treasury Department investigated 20% of suspects in matters concluded. In addition, independent Federal agencies and State/local agencies investigated 10% of suspects in matters concluded.

Among the investigating agencies, the National Park Service (4%), the Immigration and Naturalization Service (6%), and the U.S. Army (8%) had among the lowest declination rates, while the Railroad Retirement Board (75%), the Environmental Protection Agency (65%), and Bureau of Indian Affairs (59%) were among those with the highest declination rates. The declination rate for matters investigated by components of the Department of Justice (26%) was about the same as the overall declination rate.

Suspects in matters declined for Federal prosecution (tables 2.2, 2.4-2.5) — Twenty-six percent of the matters concluded by U.S. attorneys in 2003 were declined for Federal prosecution (table 2.2). Suspects in property (40%) and violent matters were the most likely to have their matters declined (39%). Thirty-eight percent of matters involving public-order offenses were also declined, as were 27% of weapon and 18% of drug matters. Matters involving an immigration offense were the least likely to be declined (6%).

The decision to decline Federal prosecution is based on a number of factors, including the lack of a prosecutable offense, an alternative resolution, or case- and suspect-related reasons (table 2.4). Of the 33,602 declinations during 2003, 26% occurred because of case-related reasons, mostly due to weak evidence (22%); 22% occurred because there was no crime or criminal intent was lacking; and 24% occurred for other reasons, such as agency requests (9%) and lack of resources (6%). Not all suspects whose matters were declined by U.S. attorneys avoided prosecution. Twenty-one percent of the suspects in matters declined were referred to another authority for prosecution (table 2.5). An additional 4% were settled through alternative resolution procedures. Suspects involved in weapons related offenses constituted the largest number who were referred by U.S. attorneys to other authorities for prosecution or resolution. Thirty-two percent of the weapons related suspects whose matters were declined prosecution by U.S. attorneys were referred for other prosecution or resolution, as were 30% of the drug, 22% of property offense, 20% of public-order, 16% of violent, and 12% of immigration suspects.

Within major offense categories, the likelihood that suspects in matters declined for prosecution were referred to other authorities for prosecution or alternative resolution varied among specific offenses. Within property offenses, referral occurred with 27% of persons involved in counterfeiting, compared to 21% of suspects in fraud cases. Within public-order offenses, 57% of escape suspects were referred to other authorities or had their case settled through alternative procedures, compared to 7% of suspects in civil rights cases.

Processing times (table 2.6) — For matters concluded during 2003, the average number of months from receipt of a matter to its conclusion by a U.S. attorney as a case filing or declination or its disposal by a U.S. magistrate was 8.8 months (a median of 1.7 months). However, the time to process matters varied with the outcome of the matter. U.S. attorneys took an average of 4 months to file charges in U.S. district court, but over one-half of cases were filed within 1 month. Declinations took longer, with an average duration of almost 20 months, though one-half of declinations occurred within 14 months.

The processing time for matters disposed by U.S. magistrates also differed by the outcome. Matters resulting in a conviction took an average of 3.3 months to conclude, with one-half of cases concluding within 1.8 months. Matters that did not result in a conviction took longer to concludean average of 16 months, with onehalf concluding within 2.9 months.

Processing times also varied with the type of offense involved. Suspects involved in immigration offenses were processed most quickly, with an average case processing time of 3.5 months and a median time of less than 1 month. Matters involving weapon, drug, and violent offenses took longer to process (ranging from 5.1 to 7.4 months, on average, and median times from 0.9 to 2.1 months), while public-order and property offense matters took the longest to conclude, with average times of 13.1 and 14.5 months, and median times of 4.4 and 7.1 months, respectively.

	Suspects in criminal matters received by U.S. attorneys			
Most serious offense investigated <sup>a</sup>	Number	Percent <sup>b</sup>		
All offenses <sup>c</sup>	130,078	100%		
Violent offenses	5,688	4.4%		
Murder <sup>d</sup>	690	0.5		
Assault	1.416	1.1		
Robbery	2,468	1.9		
Sexual abuse <sup>d</sup>	704	0.5		
Kidnaping	226	0.2		
Threats against the President	184	0.1		
Property offenses	27,375	21.3%		
Fraudulent	24,261	18.9%		
Embezzlement	3,550	2.8		
Fraud <sup>d</sup>	18,729	2.8 14.6		
Fraud	1,281	14.8		
Counterfeiting	701	0.5		
0				
Other Burglary	3,114 25	2.4%		
Larceny <sup>d</sup>	1,398	1.1		
Motor vehicle theft	357	0.3		
Arson and explosives	646	0.5		
Transportation of stolen property	68	0.5		
Other property offenses <sup>d</sup>	620	0.1		
Drug offenses	37,416	29.1%		
-	,			
Public-order offenses	23,717	18.4%		
Regulatory	5,366	4.2%		
Agriculture	13	—		
Antitrust	39			
Food and drug	193	0.2		
Transportation	85	0.1		
Civil rights	1,275	1.0		
Communications	90	0.1		
Custom laws	244	0.2		
Postal laws	164	0.1		
Other regulatory offenses	3,263	2.5		
Other	18,351	14.3%		
Tax law violations <sup>d</sup>	959	0.7		
Bribery	253	0.2		
Perjury, contempt, and intimidation	536	0.4		
National defense	1,198	0.9		
Escape	2,340	1.8		
Racketeering and extortion	3,248	2.5		
Gambling	150	0.1		
Liquor offenses	45	_		
Nonviolent sex offenses	2,402	1.9		
Obscene material <sup>d</sup>	46			
Traffic offenses	105	0.1		
Wildlife	859	0.7		
Environmental	18	0.7		
Conspiracy, aiding and abetting,	10			
and jurisdictional offenses	4,821	3.8		
All other offenses <sup>d</sup>	1,371	3.8 1.1		
Weapon offenses	14,022	10.9%		
•	,			
Immigration offenses	20,341	15.8%		

Note: The data in this table are not directly comparable to data in the 1993 or prior compendia; see *Chapter notes*, items 1 and 2, p. 37. —Less than .05%.

<sup>a</sup>See *Chapter notes,* item 3, p. 37, and "Offense classifications" in *Methodology,* 

p. 109. Percentage distribution based on the suspects for whom the offense category could be determined.

cincludes 1,519 suspects for whom an offense category could not be determined; see *Chapter notes*, item 4, p. 37.

<sup>d</sup>In this table, "Murder" includes nonnegli-gent manslaughter; "Sexual abuse" includes only violent sex offenses; "Fraud" excludes tax fraud; "Larceny" excludes transportation of stolen property; "Other property offenses" excludes fraudulent property offenses, and includes destruction of property and tres-passing; "Tax law violations" includes tax fraud; "Obscene material" denotes the mail or transport thereof; and "All other offenses" includes offenses with unclassifiable offense type.

type. Source: Executive Office for U.S. Attorneys, central system file.

Prosecuted         Disposed in U.S. dis- by U.S.         Prosecuted to Us, dis- by U.S.         Prosecuted in U.S. dis- by U.S.         Disposed in U.S. dis- by U.S.           All offenses <sup>6</sup> 128,518         80,106         14,810         33,602         100%         62,3%         11.5%         26,1%           Violent offenses         57,65         3,218         316         2,231         100%         55,8%         5,5%         38,7%           Murder <sup>4</sup> 722         287         57         368         100         44,11         7,9         51,3           Robbary busd <sup>6</sup> 2,482         10,10         12         461,1         7,2         2,8         26,3           Robbary busd <sup>6</sup> 2,242         67         11         142         100         24,1         1,5         7,4,4           Property offenses         28,270         15,265         1,290         10,196         100%         64,1%         3,8,4         40,0%           Frauduent         2,302         1,525         1,290         10,196         100,53,9         4,2         41,9           Forgery         1,304         802         60         442         100         64,9         3,3,4           Counterfeiting			Ni	umber			P	ercent			
In U.S. dis         by U.S.         In it court         magistrate         Decline         Total         it cit court         magistrate         Decline           All oftenses*         128,518         80,106         14,810         33,602         100%         52.8%         11.5%         26.1%           Violent offenses         5,765         3.218         316         2.231         100%         55.8%         5.5%         3.69         1.691         1.01         3.6%         4.00%         3.2%         6.8%         4.00%         5.2%         6.8%         4.00%         5.2%         6.8%         4.00%         5.2%         6.8%         4.00%         5.2%         6.8%         4.00%         5.2%         4.2%         4.00%         5.2%         4.2%         4.00%         5.2%						-					
All offenses*         128,518         80,106         14,810         33,802         100%         62,3%         11.5%         26,1%           Wiolent offenses         5,765         3,218         316         2,231         100%         55,8%         5,5%         38,7%         316           Assault         1,354         603         160         691         100         44,5         11.8         43,6           Robbery         2,482         1,903         69         610         100         76,7         2.8         20,5           Skinaping         224         67         15         142         100         29,9         6,7         63,4           Threats against the President         195         47         3         145         100         24,1         1,5         74,4         0,9%           Fraudient         2,800         13,825         1,299         10,96         100%         64,1%         5,22%         0,0%           Fraudient         3,895         1,691         401         1,303         00         48,1%         1,88         4,18         38,4         4,18         38,4           Fraudient         3,802         10,577         826         8,217			in U.S. dis-	by U.S.			in U.S. dis-	by U.S.			
Violent offenses         5,765         3,218         316         2,231         100%         55.8%         5.5%         38.7%           Murder'         722         297         57         386         100         44.5         11.8         43.6           Pobbery         2,442         1,903         69         510         100         76.7         2.8         20.5           Sexual abuse <sup>4</sup> 7788         301         12         475         100         38.2         1.5         63.3           Threats agains the President         195         47         3         145         100         24.1         1.5         60.3           Fraudulent         25.020         15.025         1.299         10.196         100%         54.3%         40.8%         11.8         38.4           Fraudulent         3.395         1.691         401         1.303         100         64.8         11.9         52.9%         6.8.21         100         64.8         31.9         Counterfaiting         701         445         12         244         100         64.8         8.4         22.7           Moro vehicle theft         339         22.50         1.521         618         1.111	Most serious offense investigated <sup>a</sup>							,	Declined		
Murder <sup>d</sup> 722         297         57         368         100         41.1         7.9         51.0           Assault         1.354         603         160         591         100         44.5         11.8         43.6           Robbery         2.482         1.903         69         510         100         76.7         2.8         20.5           Swaul abuse <sup>1</sup> 788         301         12         475         100         38.2         1.5         60.3           Threats against the President         195         47         3         145         100         24.1         1.5         74.4           Property offenses         28.270         15.046         1.917         11.307         100%         53.9         4.2         41.9           Fraud <sup>4</sup> 19.620         10.577         826         8.217         100         61.5         4.6         33.9           Counterfoiting         701         455         12         234         100         64.8         1.7         33.4           Burglary         455         25         1         19         100         56.8         2.2         42.2           Burglary         45 <td>All offenses<sup>c</sup></td> <td>128,518</td> <td>80,106</td> <td>14,810</td> <td>33,602</td> <td>100%</td> <td>62.3%</td> <td>11.5%</td> <td>26.1%</td>	All offenses <sup>c</sup>	128,518	80,106	14,810	33,602	100%	62.3%	11.5%	26.1%		
Ässault         1.354         603         160         591         100         74.5         11.8         43.6           Robbery         2.442         1.90         69         510         100         76.7         2.8         20.5           Sexual abuse <sup>4</sup> 788         301         12         475         100         38.2         1.5         60.3           Threats against the President         195         47         3         145         100         24.1         1.5         74.4           Property offenses         28.70         15.046         1.917         11.307         100%         53.2%         6.8%         40.0%           Fraudlent         3.936         1.601         401         1.303         100         49.8         11.8         38.4           Forgery         1.304         802         60         44.2         100         61.5         4.6         33.9           Counterfeiting         701         445         22.5         1         19         100         56.8         2.4         42.2           Burglary         45         25.5         1         19         100         57.8         6.38         64.2         77.6         30.									38.7%		
Bobbery         2.482         1.903         69         510         100         76.7         2.8         20.8           Sexual abuse*         788         301         12         475         100         38.2         1.5         60.3           Kidnaping         224         67         15         142         100         24.1         1.5         74.4           Property offenses         28.270         15.046         1.917         11.307         100%         53.2%         6.8%         40.0%           Fraudent         25.020         13.525         1.299         10.196         100%         54.1%         5.2%         40.8%           Forgery         1.304         802         60         442         100         61.5         46         33.9           Counterfeiting         701         455         12         234         100         64.8         1.7         33.4           Other         3250         1.521         618         1.111         100%         46.8%         12.2         422           Motor vehicle theft         339         225         10         154         100         5.8         14.3         34.29           Transportation of stolen											
Sexual abuse*         788         301         12         475         100         28.2         1.5         60.3           Kinaping         224         67         15         142         100         24.1         1.5         74.4           Property offenses         28.270         15.046         1.917         11.307         100%         53.2%         6.8%         40.0%           Frauduent         25.020         13.525         1.299         10.196         100%         54.1%         5.2%         40.8%           Frauduent         3.395         1.691         401         1.303         100         48.8         11.8         38.4           Forgery         1.304         802         60         442         100         64.9         1.7         33.4           Other         3.250         1.521         618         1.111         100%         45.8         4.2.2         42.2         42.2         42.2         42.2         42.2         42.2         42.2         42.2         42.2         42.2         42.2         42.2         42.2         4.0         5.8         8.4         32.7         Motor vehicle fielt         389         225         10         15.4         10.0											
Kingping         224         67         15         142         100         29.9         6.7         63.4           Threats against the President         195         47         3         145         100         24.1         1.5         74.4           Property offenses         28,270         15,046         1,917         11,307         100%         53.2%         6.8%         40.0%           Fraudient         25,020         13,525         1,299         10,196         100%         54.1%         5.2%         40.8%           Embezziement         3,395         1,691         401         1,303         100         64.9         1.7         33.4           Other         3,250         1,521         618         1,111         100%         64.8%         18.0%         34.2%           Burglary         44         25         1         19         100         55.6         2.2         42.2         12.2           Iarcerny <sup>4</sup> 1,469         864         124         481         100         57.8         2.6         39.6           Motor vehicle theft         389         22.70         10         15.8         7.3.9         10.3           Transportation of st			,								
Threats against the President         195         47         3         145         100         24.1         1.5         74.4           Property offenses         28,270         15,046         1,917         11,307         100%         53.2%         6.8%         40.0%           Fraudulent         25,020         13,525         1,299         10,196         100%         54.1%         5.2%         40.8%           Fraudulent         19,820         10,577         826         8.217         100         53.9         4.2         41.9           Forgery         1,304         802         60         442         100         61.5         4.6         33.9           Counterfeiting         701         455         12         234         100         58.8         8.4         32.7           Other         3,250         1,521         618         1,111         100         45.8         8.6         32.7         Motor vehicle theft         389         225         10         154         100         58.8         6.4         32.9         103.3           Other property offenses         38,57         29.259         2,426         6.852         100%         75.9%         6.3%         17.7%											
Property offenses         28,270         15,046         1,917         11,307         100%         53.2%         6.8%         40.0%           Fraudulent         25,020         13,525         1,299         10,196         100%         54.1%         5.2%         40.8%           Embezziement         3,395         1,691         401         1,303         100         49.8         11.8         38.4           Fraud <sup>4</sup> 19,620         10,577         826         8.217         100         53.9         4.2         41.9           Counterfeiting         701         455         12         234         100         64.8*         10.7         34.4           Other         3.250         1,521         618         1,111         100%         56.6         2.2         4.22           Larceny <sup>4</sup> 1,469         864         124         481         100         57.8         2.6         39.6           Arson and explosives         664         277         16         371         10.0         15.8         73.9         10.3           Other property offenses         39.20.29         2,426         644         100         15.8         73.9         10.3 <t< td=""><td></td><td></td><td></td><td></td><td></td><td></td><td></td><td></td><td></td></t<>											
Fraudulent         25.020         13.525         1.299         10.196         100%         54.1%         5.2%         40.8%           Embezzlement         3.395         1.691         401         1.303         100         49.8         11.8         38.4           Forgery         1.304         802         60         64.2         1100         61.5         4.6         33.9           Counterfeting         701         455         12         234         100         64.9         1.7         33.4           Other         3.250         1.521         618         1.111         1000         55.6         2.2         4.22           Larceny <sup>4</sup> 1.469         864         124         481         100         57.8         2.6         39.6           Arson and explosives         664         277         16         371         100         41.7         2.4         59.9           Transportation of stolen property         63         32         9         22         100         50.8         14.3         34.9           Other property offenses         28,537         29,259         2,426         6,852         100%         30.2%         32.1%         37.7%      <	Threats against the President	195	47	3	145	100	24.1	1.5	74.4		
Embedzelement3.3951.6914011.3031004.9.811.838.4Fraudi19.62010.5778268.21710053.94.241.9Forgery1.3048026044210061.54.633.9Counterfeiting7014551223410064.91.733.4Other3.2501.5216181.111100%64.8%1.90%34.2%Burglary452.511910055.62.242.2Lacemy <sup>d</sup> 1.46986412448110057.82.639.6Arson and explosives6642771637110041.72.455.9Transportation of stolen property633292.210050.814.334.9Other property offenses38,53729,2592,4266,852100%30.2%32.1%37.7%Public-order offenses22,0236,6407,0778,306100%30.2%32.1%37.7%Agriculture1423910014.321.464.3Apriculture1423910076.9023.1Food and drug18395137510051.97.141.0Communications642034110031.34.764.1Communications647767 <t< td=""><td>Property offenses</td><td></td><td></td><td></td><td>-</td><td></td><td></td><td></td><td>40.0%</td></t<>	Property offenses				-				40.0%		
Fraudi         19,820         10,577         826         8,217         100         53.9         4.2         41.9           Forgery         1,304         802         60         442         100         64.9         1.7         33.4           Other         3,250         1,521         618         1,111         100%         46.8%         19,0%         34.2%           Burglary         45         225         1         19         100         55.6         2.2         42.2           Larceny <sup>d</sup> 1,469         864         124         481         100         58.8         8.4         32.7           Motor vehicle theft         389         225         9         2.2         100         50.8         14.3         34.9           Other property oftenses'         620         98         458         64         100         15.8         73.9         10.3           Outle-order oftenses         2.02.3         6,40         7.077         8.306         100%         26.6%         15.9%         57.4%           Agriculture         13         9         13         75         100         51.9         7.1         41.0         7.8%         6.3%         1	Fraudulent			1,299		100%	54.1%	5.2%	40.8%		
Forgery Counterfeiting         1.304         802         60         442         100         61.5         4.6         33.9           Other         3,250         1,521         618         1,111         100%         64.9%         19.0%         34.2%           Burglary         45         25         1         19         100         55.6         2.2         42.2%           Larceny <sup>d</sup> 1,469         864         124         481         100         57.8         2.6         39.6           Arson and explosives         664         277         16         37.1         100         41.7         2.4         55.9           Transportation of stolen property         63         32         9         22         100         50.8         14.3         34.9           Other property offenses         38,537         29,259         2,426         6,852         100%         30.2%         32.1%         37.7%           Regulatory         4,902         1,305         781         2,816         100%         30.2%         32.1%         37.7%           Agriculture         14         2         3         9         100         14.3         21.4         64.3											
Counterfeiting         701         455         12         234         100         64.9         1.7         33.4           Other         3,250         1,521         618         1.11         100%         66.8%         19.0%         34.2%           Burglay         45         25         1         19         100         55.6         2.2         42.2%           Larceny <sup>6</sup> 1.469         864         124         481         100         58.8         8.4         32.7           Motor vehicle theft         389         225         10         154         100         57.8%         6.6         39.6           Other property offenses         38,537         29.259         2.426         6.852         100%         75.9%         6.3%         17.8%           Public-order offenses         22.023         6.640         7.077         8.306         100%         30.2%         32.1%         37.7%           Regulatory         4.902         1.305         781         2.816         100%         26.6%         15.9%         57.4%           Agriculture         14         2         3         9         100         14.3         21.4         64.3	Fraud <sup>d</sup>										
Other         3,250         1,521         618         1,111         100%         46.8%         19.0%         34.2%           Burglay         45         25         1         19         100         55.6         2.2         42.2           Larceny <sup>d</sup> 1,469         864         124         481         100         58.8         8.4         32.7           Motor vehicle theft         389         225         10         154         100         57.8         2.6         39.6           Arson and explosives         664         277         16         371         100         41.7         2.4         55.9           Other property offenses <sup>d</sup> 620         98         458         64         100         15.8         73.9         10.3           Drug offenses         28,027         6,640         7.077         8,306         100%         30.2%         32.1%         37.7%           Regulatory         4,902         1,305         781         2,816         100%         32.4%         64.3           Antitust         13         10         0         3         100         76.9         0         23.1%           Food and drug         183											
Burglary         45         25         1         19         100         55.6         2.2         42.2           Larceny <sup>d</sup> 1,469         864         124         481         100         58.8         8.4         32.7           Motor vehicle theft         389         225         10         154         100         57.8         2.6         39.6           Arson and explosives         664         277         16         371         100         41.7         2.4         55.9           Transportation of stolen property         63         32         9         22         100         50.8         14.3         34.9           Drug offenses         38,537         29,259         2,426         6,852         100%         75.9%         6.3%         17.8%           Public-order offenses         22,023         6,640         7,077         8,306         100%         20.6%         15.9%         7.7%           Regulatory         4,902         1,305         781         2,816         100%         26.6%         15.9%         7.7         4.0           Agriculture         14         2         3         9         100         14.3         21.4         64.3	Counterfeiting	701	455	12	234	100	64.9	1.7	33.4		
Burglary         45         25         1         19         100         55.6         2.2         42.2           Larceny <sup>d</sup> 1,469         864         124         481         100         58.8         8.4         32.7           Motor vehicle theft         389         225         10         154         100         57.8         2.6         39.6           Arson and explosives         664         277         16         371         100         41.7         2.4         55.9           Transportation of stolen property         663         32         9         22         100         50.8         14.3         34.9           Dtrug offenses         38,537         29,259         2,426         6,852         100%         75.9%         6.3%         17.8%           Public-order offenses         22,023         6,640         7,077         8.306         100%         20.6%         15.9%         57.4%           Agriculture         14         2         3         9         100         14.3         21.4         64.3           Antitrust         13         10         0         3         100         76.9         0         23.1           Food and	Other	3,250	1,521	618	1,111	100%	46.8%	19.0%	34.2%		
Notor vehicle theft         389         225         10         154         100         57.8         2.6         39.6           Arson and explosives         664         277         16         371         100         41.7         2.4         55.9           Transportation of stolen property         663         32         9         22         100         50.8         14.3         34.9           Other property offenses         38,537         29,259         2,426         6,852         100%         75.9%         6.3%         17.8%           Public-order offenses         22,023         6,640         7,077         8,306         100%         30.2%         32.1%         37.7%           Regulatory         4,902         1,305         781         2,816         100%         26.6%         15.9%         57.4%           Antitrust         13         10         0         3         100         76.9         0         22.1         46.4.3           Antitrust         13         10         0         3         100         76.9         0         23.1         14         10.0         3.3         4.7         64.1           Counnuications         64         20         3 </td <td>Burglary</td> <td></td> <td></td> <td>1</td> <td>19</td> <td></td> <td>55.6</td> <td>2.2</td> <td></td>	Burglary			1	19		55.6	2.2			
Arson and explosives         664         277         16         371         100         41.7         2.4         55.9           Transportation of stolen property offenses <sup>d</sup> 620         98         458         64         100         50.8         14.3         34.9           Drug offenses         38.537         29,259         2.426         6.852         100%         75.9%         6.3%         17.8%           Public-order offenses         22,023         6.640         7,077         8,306         100%         30.2%         32.1%         37.7%           Apriculture         14         2         3         9         100         14.3         21.4         64.3           Antitrust         13         10         0         3         100         76.9         0         23.1           Food and drug         183         95         13         75         100         51.9         7.1         41.0           Custom laws         248         114         25         109         100         46.0         10.1         50.5           Cormunications         64         20         3         11         100         31.3         4.7         64.1 <td< td=""><td>Larceny<sup>d</sup></td><td>1,469</td><td>864</td><td>124</td><td>481</td><td>100</td><td>58.8</td><td>8.4</td><td>32.7</td></td<>	Larceny <sup>d</sup>	1,469	864	124	481	100	58.8	8.4	32.7		
Transportation of stolen property Other property offenses <sup>d</sup> 63 620         32 98         9 458         64 64         100         50.8 564         14.3 73.9         34.9 10.3           Drug offenses         38,537         29,259         2,426         6,852         100%         75.9%         6.3%         17.8%           Public-order offenses         22,023         6,640         7,077         8,306         100%         30.2%         32.1%         37.7%           Regulatory         4,902         1,305         781         2,816         100%         30.2%         32.1%         37.7%           Agriculture         14         2         3         9         100         14.3         21.4         64.3           Annitrust         13         10         0         3         100         76.9         0         22.1           Food and drug         183         95         13         75         100         39.4         10.1         50.5           Civil rights         1,275         107         1         1,167         100         8.4         0.1         91.5           Communications         64         20         3         41         100         31.3         4.7	Motor vehicle theft	389	225	10	154	100	57.8	2.6	39.6		
Other property offenses         620         98         458         64         100         15.8         73.9         10.3           Drug offenses         38,537         29,259         2,426         6,852         100%         75.9%         6.3%         17.8%           Public-order offenses         22,023         6,640         7,077         8,306         100%         30.2%         32.1%         37.7%           Agriculture         14         2         3         9         100         14.3         21.4         64.3           Food and drug         183         95         13         75         100         51.9         7.1         41.0           Transportation         109         43         11         55         100         31.3         4.7         64.1           Communications         64         20         3         41         00         43.0         40.1         91.5           Communications         64         20         3         41         00         44.7         64.1         00         46.0         10.1         46.1           Custom laws         248         114         25         109         100         46.6         10.1 <t< td=""><td>Arson and explosives</td><td>664</td><td>277</td><td>16</td><td>371</td><td>100</td><td>41.7</td><td>2.4</td><td>55.9</td></t<>	Arson and explosives	664	277	16	371	100	41.7	2.4	55.9		
Orug offenses         38,537         29,259         2,426         6,852         100%         75.9%         6.3%         17.8%           Public-order offenses         22,023         6,640         7,077         8,306         100%         30.2%         32.1%         37.7%           Regulatory         4,902         1,305         781         2,816         100%         26.6%         15.9%         57.4%           Agriculture         14         2         3         9         100         14.3         21.4         64.3           Antitrust         13         10         0         3         100         75.9%         6.3%         10.1         50.5           Communications         64         20         3         41         00         84.4         0.1         91.5           Communications         64         20         3         41         00         43.3         47.7         63.4         70.1         44.0           Other         17.121         5.335         6,296         5,490         1000         46.0         10.1         44.0           Other         17,121         5.335         6,296         100         31.2%         36.8%         21.9%	Transportation of stolen property	63	32	9	22	100	50.8	14.3	34.9		
Public-order offenses22,023 $6,640$ 7,077 $8,306$ 100% $30.2\%$ $32.1\%$ $37.7\%$ Regulatory4,9021,3057812,816100% $26.6\%$ $15.9\%$ $57.4\%$ Agriculture1423910014.321.4 $64.3$ Antitrust131003100 $76.9$ 023.1Food and drug18395137510051.97.141.0Transportation109431155100 $39.4$ 10.150.5Civil rights1.27510711,1671008.40.191.5Communications642034110031.34.764.1Custom laws2481142510910046.010.144.0Postal laws16477474010047.028.724.4Other17,1215,3356,2965,490100%31.2%36.8%32.1%Tax law violations <sup>d</sup> 778513925610065.91.232.9Bribery281109416810038.81.459.8Perjury, contempt, and intimidation5252412825610045.95.348.8National defense69520219829510029.746.324.0Racketeering and extortion3,327 <t< td=""><td>Other property offenses<sup>d</sup></td><td>620</td><td>98</td><td>458</td><td>64</td><td>100</td><td>15.8</td><td>73.9</td><td>10.3</td></t<>	Other property offenses <sup>d</sup>	620	98	458	64	100	15.8	73.9	10.3		
$\begin{array}{c c c c c c c c c c c c c c c c c c c $	Drug offenses	38,537	29,259	2,426	6,852	100%	75.9%	6.3%	17.8%		
Agriculture1423910014.321.464.3Antitrust13100310076.9023.1Food and drug18395137510051.97.141.0Transportation10943115510039.410.150.5Civil rights1,27510711,1671008.40.191.5Communications642034110031.34.764.1Custom laws2481142510910046.010.144.0Postal laws16477474010047.028.724.4Other17,1215,3356,2965,490100%31.2%36.8%32.1%Tax law violations <sup>d</sup> 778513925610065.91.232.9Bribery281109416810038.81.459.8Perjury, contempt, and intimidation2522412825610045.95.348.8National defense69520219829510029.746.324.0Racketeering and extortion3,3271,413901,82410042.52.754.8Gambling20912718110060.538.81.459.8Liquor offenses4,9161,026178731	Public-order offenses	22,023	6,640	7,077	8,306	100%	30.2%	32.1%	37.7%		
Antitrust13100310076.9023.1Food and drug18395137510051.97.141.0Transportation10943115510039.410.150.5Civil rights1.27510711.1671008.40.191.5Communications642034110031.34.764.1Custom laws2481142510910046.010.144.0Postal laws2682,8328376781,31710029.623.946.5Other regulatory offenses2,8328376781,31710029.623.946.5Tax law violations <sup>d</sup> 7778513925610065.91.232.9Bribery281109416810038.81.459.8National defense69520219829510029.128.542.4Escape2,3526981,08956510029.746.348.8National defense1,9161,0261787310053.50.945.6Gambling20912718110060.80.538.81.4Liquor offenses1,9161,0261787310053.50.945.6Obscene material <sup>1d</sup> 3723014	Regulatory	,							57.4%		
Food and drug18395137510051.97.141.0Transportation10943115510039.410.150.5Civil rights1,27510711,1671008.40.191.5Communications642034110031.34.764.1Custom laws2481142510910046.010.144.0Postal laws16477474010047.028.724.4Other regulatory offenses2,8328376781,31710029.623.946.5Other17,1215,3356,2965,490100%31.2%36.8%32.1%Tax law violations <sup>d</sup> 778513925610065.91.232.9Bribery281109416810038.81.459.8Perjury, contempt, and intimidation5252412825610029.128.542.4Escape2,3526981,08956510029.746.324.0Racketeering and extortion3,3271,413901,82410042.52.754.8Gambling20912718110060.80.538.81.4Obscene material <sup>d</sup> 372301410062.2037.8Obscene material <sup>d</sup> 3723	Agriculture	14	2		9	100	14.3	21.4	64.3		
$\begin{array}{c ccccccccccccccccccccccccccccccccccc$											
Civil rights       1,275       107       1       1,167       100       8.4       0.1       91.5         Communications       64       20       3       41       100       31.3       4.7       64.1         Custom laws       248       114       25       109       100       46.0       10.1       44.0         Postal laws       164       77       47       40       100       47.0       28.7       24.4         Other regulatory offenses       2,832       837       678       1,317       100       29.6       23.9       46.5         Other       17,121       5,335       6,296       5,490       100%       31.2%       36.8%       32.1%         Tax law violations <sup>d</sup> 778       513       9       256       100       65.9       1.2       32.9         Bribery       281       109       4       168       100       38.8       1.4       59.8         National defense       695       202       198       295       100       29.1       28.5       42.4         Escape       2,352       698       1,089       565       100       29.7       46.3       24.0					-						
$\begin{array}{c c c c c c c c c c c c c c c c c c c $											
Custom laws       248       114       25       109       100       46.0       10.1       44.0         Postal laws       164       77       47       40       100       47.0       28.7       24.4         Other regulatory offenses       2,832       837       678       1,317       100       29.6       23.9       46.5         Other       17,121       5,335       6,296       5,490       100%       31.2%       36.8%       32.1%         Tax law violations <sup>d</sup> 778       513       9       256       100       65.9       1.2       32.9         Bribery       281       109       4       188       100       38.8       1.4       59.8         Perjury, contempt, and intimidation       525       241       28       256       100       45.9       5.3       48.8         National defense       695       202       198       295       100       29.1       28.5       42.4         Escape       2,352       698       1,089       565       100       29.7       46.3       24.0         Gambling       209       127       1       81       100       60.8       0.5       38.8	0				1,167						
Postal laws16477474010047.028.724.4Other regulatory offenses2,8328376781,31710029.623.946.5Other17,1215,3356,2965,490100%31.2%36.8%32.1%Tax law violations <sup>d</sup> 778513925610065.91.232.9Bribery281109416810038.81.459.8Perjury, contempt, and intimidation5252412825610045.95.348.8National defense69520219829510029.128.542.4Escape2,3526981,08956510029.746.324.0Racketeering and extortion3,3271,413901,82410042.52.754.8Gambling20912718110060.80.538.8Liquor offenses421426210033.361.945.6Obscene material <sup>d</sup> 372301410062.2037.8Traffic1101107210018.666.514.9Environmental15321010020.013.366.7Conspiracy, aiding and abetting, and jurisdictional offenses4,7054244,0622191009.086.34.7All othe											
Other regulatory offenses         2,832         837         678         1,317         100         29.6         23.9         46.5           Other         17,121         5,335         6,296         5,490         100%         31.2%         36.8%         32.1%           Tax law violations <sup>d</sup> 778         513         9         256         100         65.9         1.2         32.9           Bribery         281         109         4         168         100         38.8         1.4         59.8           Perjury, contempt, and intimidation         525         241         28         256         100         45.9         5.3         48.8           National defense         695         202         198         295         100         29.1         28.5         42.4           Escape         2,352         698         1,089         565         100         29.7         46.3         24.0           Racketeering and extortion         3,327         1,413         90         1,824         100         42.5         2.7         54.8           Gambling         209         127         1         81         100         60.8         0.5         38.8											
Other         17,121         5,335         6,296         5,490         100%         31.2%         36.8%         32.1%           Tax law violations <sup>d</sup> 778         513         9         256         100         65.9         1.2         32.9           Bribery         281         109         4         168         100         38.8         1.4         59.8           Perjury, contempt, and intimidation         525         241         28         256         100         45.9         5.3         48.8           National defense         695         202         198         295         100         29.1         28.5         42.4           Escape         2,352         698         1,089         565         100         29.7         54.8           Gambling         209         127         1         81         100         60.8         0.5         38.8           Liquor offenses         42         14         26         2         100         33.3         61.9         4.8           Nonviolent sex offenses         1,916         1,026         17         873         100         53.5         0.9         45.6           Obscene material <sup>d</sup> <td< td=""><td></td><td>-</td><td></td><td></td><td></td><td></td><td></td><td></td><td></td></td<>		-									
Tax law violations778513925610065.91.232.9Bribery281109416810038.81.459.8Perjury, contempt, and intimidation5252412825610045.95.348.8National defense69520219829510029.128.542.4Escape2,3526981,08956510029.746.324.0Racketeering and extortion3,3271,413901,82410042.52.754.8Gambling20912718110060.80.538.8Liquor offenses421426210033.361.94.8Nonviolent sex offenses1,9161,0261787310053.50.945.6Obscene material <sup>d</sup> 372301410062.2037.8Traffic110110721000.997.31.8Wildlife83315555412410018.666.514.9Environmental15321010020.013.366.7Conspiracy, aiding and abetting, and jurisdictional offenses4,7054244,0622191009.086.34.7All other offenses <sup>d</sup> 1,29638610980110029.88.461.8		-									
Bribery281109416810038.81.459.8Perjury, contempt, and intimidation5252412825610045.95.348.8National defense69520219829510029.128.542.4Escape2,3526981,08956510029.746.324.0Racketeering and extortion3,3271,413901,82410042.52.754.8Gambling20912718110060.80.538.8Liquor offenses421426210033.361.94.8Nonviolent sex offenses1,9161,0261787310053.50.945.6Obscene material <sup>d</sup> 372301410062.2037.8Traffic1101107210018.666.514.9Environmental15321010020.013.366.7Conspiracy, aiding and abetting, and jurisdictional offenses4,7054244,0622191009.086.34.7All other offenses <sup>d</sup> 1,29638610980110029.88.461.8											
$\begin{array}{c c c c c c c c c c c c c c c c c c c $											
National defense $695$ $202$ $198$ $295$ $100$ $29.1$ $28.5$ $42.4$ Escape $2,352$ $698$ $1,089$ $565$ $100$ $29.7$ $46.3$ $24.0$ Racketeering and extortion $3,327$ $1,413$ $90$ $1,824$ $100$ $42.5$ $2.7$ $54.8$ Gambling $209$ $127$ $1$ $81$ $100$ $60.8$ $0.5$ $38.8$ Liquor offenses $42$ $14$ $26$ $2$ $100$ $33.3$ $61.9$ $4.8$ Nonviolent sex offenses $1,916$ $1,026$ $17$ $873$ $100$ $53.5$ $0.9$ $45.6$ Obscene material <sup>d</sup> $37$ $23$ $0$ $14$ $100$ $62.2$ $0$ $37.8$ Traffic $110$ $1$ $107$ $2$ $100$ $0.9$ $97.3$ $1.8$ Wildlife $833$ $155$ $554$ $124$ $100$ $18.6$ $66.5$ $14.9$ Environmental $15$ $3$ $2$ $10$ $100$ $20.0$ $13.3$ $66.7$ Conspiracy, aiding and abetting, and jurisdictional offenses $4,705$ $424$ $4,062$ $219$ $100$ $9.0$ $86.3$ $4.7$ All other offenses <sup>d</sup> $1,296$ $386$ $109$ $801$ $100$ $29.8$ $8.4$ $61.8$	5										
$\begin{array}{c c c c c c c c c c c c c c c c c c c $											
$\begin{array}{c ccccccccccccccccccccccccccccccccccc$											
$ \begin{array}{c ccccccccccccccccccccccccccccccccccc$											
$\begin{array}{c ccccccccccccccccccccccccccccccccccc$											
Nonviolent sex offenses1,9161,0261787310053.50.945.6Obscene materiald372301410062.2037.8Traffic110110721000.997.31.8Wildlife83315555412410018.666.514.9Environmental15321010020.013.366.7Conspiracy, aiding and abetting, and jurisdictional offenses4,7054244,0622191009.086.34.7All other offensesd1,29638610980110029.88.461.8											
Obscene material <sup>d</sup> 37         23         0         14         100         62.2         0         37.8           Traffic         110         1         107         2         100         0.9         97.3         1.8           Wildlife         833         155         554         124         100         18.6         66.5         14.9           Environmental         15         3         2         10         100         20.0         13.3         66.7           Conspiracy, aiding and abetting, and jurisdictional offenses         4,705         424         4,062         219         100         9.0         86.3         4.7           All other offenses <sup>d</sup> 1,296         386         109         801         100         29.8         8.4         61.8											
Traffic110110721000.997.31.8Wildlife83315555412410018.666.514.9Environmental15321010020.013.366.7Conspiracy, aiding and abetting, and jurisdictional offenses4,7054244,0622191009.086.34.7All other offenses <sup>d</sup> 1,29638610980110029.88.461.8											
Wildlife         833         155         554         124         100         18.6         66.5         14.9           Environmental         15         3         2         10         100         20.0         13.3         66.7           Conspiracy, aiding and abetting, and jurisdictional offenses         4,705         424         4,062         219         100         9.0         86.3         4.7           All other offenses <sup>d</sup> 1,296         386         109         801         100         29.8         8.4         61.8											
Environmental         15         3         2         10         100         20.0         13.3         66.7           Conspiracy, aiding and abetting, and jurisdictional offenses         4,705         424         4,062         219         100         9.0         86.3         4.7           All other offenses <sup>d</sup> 1,296         386         109         801         100         29.8         8.4         61.8											
Conspiracy, aiding and abetting, and jurisdictional offenses         4,705         424         4,062         219         100         9.0         86.3         4.7           All other offenses <sup>d</sup> 1,296         386         109         801         100         29.8         8.4         61.8											
and jurisdictional offenses4,7054244,0622191009.086.34.7All other offenses <sup>d</sup> 1,29638610980110029.88.461.8		15	3	2	10	100	20.0	13.3	00.7		
	and jurisdictional offenses			4,062							
Weapon offenses         12,954         9,202         214         3,538         100%         71.0%         1.7%         27.3%	All other offenses <sup>d</sup>	1,296	386	109	801	100	29.8	8.4	61.8		
	Neapon offenses	12,954	9,202	214	3,538	100%	71.0%	1.7%	27.3%		

Note: The data in this table are not directly comparable to data in the 1993 or prior compendia; see *Chapter notes*, items 1 and 2, p. 37. <sup>a</sup>See *Chapter notes*, item 3, p. 37, and "Offense classifications" in *Methodology*, p. 109. <sup>b</sup>The suspects included in this column are limited to those whose cases were filed in U.S. district court before U.S. district court judges. These data are not directly comparable to the number in the 1993 or prior compendia, which included appeals cases handled by U.S. attorneys; see *Chapter notes*, item 2, p. 37. <sup>c</sup>Includes 591 suspects for whom an offense category could not be determined. These include 212 prosecuted in U.S. district court, 148 disposed by U.S. magistrates, and 231 that were declined. See *Chapter notes*, item 4, p. 37.

<sup>d</sup>In this table, "Murder" includes nonnegligent manslaughter; "Sexual abuse" includes only violent sex offenses; "Fraud" excludes tax fraud; "Larceny" excludes transportation of stolen property; "Other property offenses" excludes fraudulent property offenses, and includes destruction of property and trespassing; "Tax law violations" includes tax fraud; "Obscene material" denotes the mail or transport thereof; and "All other offenses the grave fraudulent properties of the offense thereof; and "All other offenses" includes the mail or transport thereof; and "All other offenses the mail or transport thereof; and "All other offenses" includes the mail or transport thereof; and "All other offenses the mail or transport thereof; and "All other offenses the mail or transport thereof; and "All other offenses the mail or transport thereof; and "All other offenses the mail or transport thereof; and "All other offenses the mail or transport thereof; and "All other offenses the mail or transport thereof; and "All other offenses the mail or transport thereof; and "All other offenses the mail or transport thereof; and "All other offenses the mail or transport thereof; and "All other offenses the mail or transport thereof; and "All other offenses thereof; and the offenses the mail or transport thereof; and "All other offenses thereof; and the offenses the mail or transport the offenses the mail or transport the mail or transport the offenses the mail or transport the mail or transport the offenses the mail or transport thereof; and thereof; and the offen offenses" includes offenses with unclassifiable offense type.

Source: Executive Office for U.S. Attorneys, central system file

October 1, 2002 - September 30, 2003 Suspects in criminal matters conclu						
	Number		lined			
Department/Agency	concluded	Number	Percent			
All agencies*	128,518	33,602	26.1%			
Agriculture	895	227	25.4%			
Forest Service	607	94	15.5			
All other Agriculture	288	133	46.2			
Commerce	55	32	58.2%			
Defense Army	4,564 1,879	562 149	12.3% 7.9			
Air Force	525	111	21.1			
Navy	944	115	12.2			
Office of the Inspector General All other Defense	137 1,079	58 129	42.3 12.0			
		-				
Education	101	44	43.6%			
	18	11	61.1%			
Federal/State task forces	5,466	1,344	24.6%			
Health and Human Services Food and Drug Administration	1,242 253	682 120	54.9% 47.4			
Office of the Inspector General	382	187	49.0			
All other HHS	607	375	61.8			
Housing and Urban Development	312	113	36.2%			
Interior	4,155	684	16.5%			
National Park Service Fish and Wildlife Service	2,348 914	95 131	4.0 14.3			
Bureau of Indian Affairs	657	386	58.8			
Land Management Bureau	112	26	23.2			
All other Interior	124	46	37.1			
Justice	70,359	18,468	26.2%			
Federal Bureau of Investigation Drug Enforcement Administration	27,431 18,417	12,417 3,512	45.3 19.1			
Immigration and Naturalization Service	21,891	1,278	5.8			
U.S. Marshals Service	1,522	740	48.6			
Bureau of Prisons All other Justice	87 1,011	31 490	35.6 48.5			
Labor	375	163	43.5%			
	1,332	273	43.5 <i>%</i> 20.5%			
State Department	305	130	20.5% 42.6%			
Transportation Coast Guard	305 42	130	42.0% 28.6			
Federal Aviation Administration	24	16	66.7			
All other Transportation	239	102	42.7			
Treasury	26,328	6,472	24.6%			
Customs Bureau Bureau of Alcohol, Tobacco and Firearms	8,396	978 3,170	11.6 27.5			
Secret Service Bureau	11,507 4.078	1,317	32.3			
Internal Revenue Service	2,040	861	42.2			
All other Treasury	307	146	47.6			
Other	12,994	4,387	33.8%			
Independent Federal agencies	12,452	4,222	33.9%			
U.S. Postal Service	4,272	1,433	33.5			
Environmental Protection Agency	322	209	64.9			
Social Security Administration	1,097	337	30.7			
U.S. Courts Veterans Administration	405 424	233 126	57.5 29.7			
Small Business Administration	33	21	63.6			
Railroad Retirement Board	118	88	74.6			
Central Intelligence Agency	61	5	8.2			
Other independent Federal agencies	5,720	1,770	30.9			
State/local agencies	542	165	30.4%			
Note: The provisions of the Homeland Security Act of 2 Alcohol, Tobacco and Firearms, Secret Service, U.S. C Naturalization to other departments and renamed some Includes17 suspects for whom an investigating agency	ustoms, and Bure agencies.	au of Immigratio				

Source: Executive Office for U.S. Attorneys, central system file.

# Table 2.4. Basis for declination of prosecution by U.S. attorneys,October 1, 2002 - September 30, 2003

	Suspects in criminal matt declined by U.S. attorney		
Basis for declination	Number	Percent <sup>a</sup>	
Total declinations <sup>b</sup>	33,602	100%	
No crime	7,086	21.6%	
No true bill returned	50	0.2	
No Federal offense	1,494	4.6	
Lack of criminal intent	5,542	16.9	
Referred or handled in other prosecution	6,795	20.7%	
Removed	1,533	4.7	
Prosecuted on other charges	1,274	3.9	
Prosecuted by other authorities	3,988	12.2	
Alternative resolution	1,147	3.5%	
Restitution	106	0.3	
Civil or administrative alternative	514	1.6	
Pretrial diversion	527	1.6	
Suspect-related reasons	1,424	4.3%	
Suspect serving sentence	595	1.8	
No known suspect	448	1.4	
Suspect a fugitive	102	0.3	
Suspect deceased	221	0.7	
Suspect deported	58	0.2	
Case-related reasons	8,373	25.5%	
Stale case	497	1.5	
Weak evidence	7,042	21.5	
Statute of limitations exceeded	228	0.7	
Jurisdiction or venue problems	261	0.8	
Witness problems	345	1.1	
All other reasons Minimal Federal interest Petite policy Lack of resources <sup>c</sup> DOJ policy U.S. attorney policy Agency request Juvenile suspect Offender's health, age, prior record, or other personal circumstances Suspect's cooperation	7,951 1,174 232 1,884 412 874 2,985 80 112 198	24.3% 3.6 0.7 5.7 1.3 2.7 9.1 0.2 0.3 0.6	
Note: For further information, see <i>Chapter notes</i> , items 1 and 2, p. 37. <sup>a</sup> Percent based on suspects for whom a basis for declination could be determined. <sup>b</sup> Includes 826 suspects for whom basis for declination could not be determined; <i>Chapter notes</i> , item 4, p. 37.	<sup>o</sup> The data on decl lack of resources comparable to da prior compendia. <i>notes</i> , item 5, p. 3 Source: Executiv Attorneys, central	are not directly ta in the 1998 or See <i>Chapter</i> 37. e Office for U.S.	

· · · · · · · · · · · · · · · · · · ·	<ol> <li>Disposition of matters declined for prosecution by U.S. attorneys, by offense, Number of suspects in declined matters</li> </ol>								
	Nun	nper of suspec		lers	Percent of suspects in declined matters				
Most serious offense investigated <sup>a</sup>	Total <sup>b</sup>	Referred or handled in other prosecution <sup>c</sup>	Resolved with restitution, civil/ administrative procedure, pre- trial diversion	Other	Total <sup>b</sup>	Referred or handled in other prosecution <sup>c</sup>	Resolved with restitution, civil/ administrative procedure, pre- trial diversion	Other	
All offenses <sup>d</sup>	33,602	6,795	1,147	24,834	100%	20.7%	3.5%	75.8%	
	,			-					
Violent offenses	2,231	341	16	1,819	100%	15.7%	0.7%	83.69	
Murder <sup>e</sup>	368	41	1	297	100	12.1	0.3	87.6	
Assault	591	66	11	509	100	11.3	1.9	86.9	
Robbery	510	153	3	336	100	31.1	0.6	68.3	
Sexual abuse <sup>e</sup>	475	27	1	447	100	5.7	0.2	94.1	
Kidnaping	142	43	0	96	100	30.9	0	69.1	
Threats against the President	145	11	0	134	100	7.6	0	92.4	
Property offenees	11,307	1,704	715	8,770	100%	15.2%	6.4%	70 /0	
Property offenses	-							78.49	
Fraudulent	10,196	1,498	675	7,914	100%	14.9%	6.7%	78.5	
Embezzlement	1,303	74	214	1,004	100	5.7	16.6	77.7	
Fraud <sup>e</sup>	8,217	1,274	414	6,437	100	15.7	5.1	79.2	
Forgery	442	91	44	302	100	20.8	10.1	69.1	
Counterfeiting	234	59	3	171	100	25.3	1.3	73.4	
Other	1,111	206	40	856	100%	18.7%	3.6%	77.7	
Burglary	19	3	40 0	16	100 /8	15.8	0	84.2	
	481	86	20	375	100	17.9	4.2	78.0	
Larceny <sup>e</sup>									
Motor vehicle theft	154	48	2	103	100	31.4	1.3	67.3	
Arson and explosives	371	52	10	307	100	14.1	2.7	83.2	
Transportation of stolen property	22	4	0	18	100	18.2	0	81.8	
Other property offenses <sup>e</sup>	64	13	8	37	100	22.4	13.8	63.8	
Drug offenses	6,852	1,960	31	4,661	100%	29.5%	0.5%	70.1	
Public-order offenses	8,306	1,538	317	6,068	100%	19.4%	4.0%	76.6	
Regulatory	2,816	269	143	2,311	100%	9.9%	5.3%	84.9	
Agriculture	2,010	0	0	2,011	100 /0	0.070	5.676	04.5	
Antitrust	3	0	0	3					
	-				100				
Food and drug	75	4	8	60	100	5.6	11.1	83.3	
Transportation	55	9	5	41	100	16.4	9.1	74.5	
Civil rights	1,167	58	17	1,091	100	5.0	1.5	93.6	
Communications	41	5	0	36	100	12.2	0	87.8	
Custom laws	109	17	20	72	100	15.6	18.3	66.1	
Postal laws	40	3	8	29	100	7.5	20.0	72.5	
Other regulatory offenses	1,317	173	85	970	100	14.1	6.9	79.0	
	-		174						
Other	5,490	1,269		3,757	100%	24.4%	3.3%	72.3	
Tax law violations <sup>e</sup>	256	49	8	197	100	19.3	3.1	77.6	
Bribery	168	12	9	146	100	7.2	5.4	87.4	
Perjury, contempt, and intimidation	256	22	9	219	100	8.8	3.6	87.6	
National defense	295	32	33	217	100	11.3	11.7	77.0	
Escape	565	305	5	238	100	55.7	0.9	43.4	
Racketeering and extortion	1,824	235	31	1,532	100	13.1	1.7	85.2	
Gambling	81	13	6	62	100	16.0	7.4	76.5	
Liquor offenses	2	0	0	2	_				
						21.7	1.6	76 7	
Nonviolent sex offenses	873	187	14	661	100		1.6	76.7	
Obscene material <sup>e</sup>	14	2	0	12	100	14.3	0	85.7	
Traffic	2	0	0	2	—	_	—	_	
Wildlife	124	30	10	80	100	25.0	8.3	66.7	
Environmental	10	1	0	9	_	_	_	_	
Conspiracy, aiding and abetting,		-	-	-					
and jurisdictional offenses	219	33	21	142	100	16.8	10.7	72.4	
All other offenses <sup>e</sup>	801	348	28	238	100	56.7	4.6	38.8	
Weapon offenses	3,538	1,102	20	2,375	100%	31.4%	4.0 0.8%	67.8	
weapon onenses	0,000	1,102	21	2,070	100 /0	01.4 /0	0.0 /0	07.0	
Immigration offenses	1,137	116	14	980	100%	10.5%	1.3%	88.3	

Note: For further information, see Chapter notes, items 1 and 2, p. 37.

 Too few cases to obtain statistically reliable data.
 <sup>a</sup>See *Chapter notes*, item 3, p. 37, and "Offense classifications" in *Methodology*, p. 109.
 <sup>b</sup>Includes 826 suspects for whom a reason for declination could not be determined. <sup>c</sup>Includes suspects in matters removed, prosecuted on other charges, prosecuted by other authorities, complaints filed with other indictments, youthful offenders, and those transferred to State authority.

<sup>d</sup>Includes 231 suspects for whom an offense category could not be determined. These include 34 referred or handled in other prosecution; 27 resolved with restitution

civil/administrative procedure, or pretrial diversion; and 161 settled through another method. See *Chapter notes*, item 4, p. 37. <sup>e</sup>In this table, "Murder" includes nonnegligent manslaughter; "Sexual abuse" includes only violent sex offenses; "Fraud" excludes tax fraud; "Larceny" excludes transportation of stolen property; "Other property offenses; excludes fraudulent property offenses, and includes destruc-tion of property and trespassing; "Tax law violations" includes tax fraud; "Ob-scene material" denotes the mail or transport thereof; and "All other of-fenses" includes offenses with unclassifiable offense type.

Source: Executive Office for U.S. Attorneys, central system file.

Table 2.6. Mean and median processing times September 30, 2003	s from rece	eipt to filing	g or declinat	tion, by offen	ise, October	1, 2002 -		
	Number of months from receipt of matter to decision							
	All	Dispose	ed by U.S. ma	agistrate	Conclu	uded by U.S. a Prosecuted in U.S. dis-		
	suspects	Total	Convicted	convicted	Total	trict court <sup>b</sup>	Declined	
Mean	· ·							
All offenses <sup>c</sup>	8.8 mo	9.3 mo	3.3 mo	16.1 mo	8.8 mo	4.0 mo	20.1 mo	
Violent offenses	7.4	9.5	4.9	11.9	7.3	3.0	13.4	
Property offenses Fraudulent offenses <sup>d</sup> Other offenses <sup>e</sup>	14.5 15.0 10.8	14.9 17.9 8.7	6.2 7.6 4.8	20.6 22.2 14.8	14.5 14.9 11.3	8.1 8.3 5.6	23.1 23.5 19.2	
Drug offenses	6.5	9.0	3.1	12.6	6.4	3.1	20.3	
Public-order offenses Regulatory offenses Other offenses	13.1 15.3 12.5	10.3 9.1 10.5	3.7 4.7 3.5	19.6 17.4 19.8	14.4 16.4 13.7	8.5 10.1 8.1	19.2 19.4 19.0	
Weapon offenses	5.1	6.3	11.5	5.9	5.0	2.7	11.0	
Immigration offenses	3.5	3.4	1.3	7.8	3.5	1.1	39.7	
Median								
All offenses <sup>c</sup>	1.7 mo	2.1 mo	1.8 mo	2.9 mo	1.6 mo	0.9 mo	13.7 mo	
Violent offenses	2.1	3.8	3.7	4.2	2.0	0.8	8.8	
Property offenses Fraudulent offenses <sup>d</sup> Other offenses <sup>e</sup>	7.1 7.7 4.3	4.8 6.0 3.9	4.0 5.2 3.6	6.6 7.2 5.1	7.4 7.8 4.6	2.6 2.7 1.4	17.9 18.4 13.0	
Drug offenses	0.9	2.2	2.4	1.5	0.9	0.7	15.0	
Public-order offenses Regulatory offenses Other offenses	4.4 8.3 3.6	2.6 3.4 2.6	2.2 2.6 2.2	4.3 6.7 4.1	6.8 10.1 5.5	2.1 2.4 2.0	12.2 13.8 11.5	
Weapon offenses	1.6	2.0	11.6	1.9	1.6	1.0	5.8	
Immigration offenses	0.7	0.5	0.5	0.8	0.7	0.7	43.9	
Number of suspects <sup>f</sup> With unknown or indeterminable offense or processing time	128,516 591	14,810 148	7,829 97	6,981 51	113,706 443	80,104 212	33,602 231	

Note: The data in this table are not directly comparable to data in the 1993 or prior compendia; see *Chapter notes*, items 1 and 2, p. 37. <sup>a</sup>See *Chapter notes*, item 3, p. 37, and "Offense classifications" in *Methodology*, p. 109. <sup>b</sup>The suspects included in this column are limited to those whose cases were filed in U.S. district court before U.S. district court judges. These data are not directly comparable to the number in the 1993 or prior compendia, which included appeals cases handled by U.S. attorneys; see *Chapter notes*, item 2, p. 37. p. 37.

<sup>c</sup>Includes suspects for whom an offense category could not be determined; see *Chapter notes*, item 4, p. 37. <sup>d</sup>Excluding tax fraud. <sup>e</sup>Including tax fraud. <sup>f</sup>Excludes suspects with insufficient data to determine processing time.

Source: Executive Office for U.S. Attorneys, central system file.

- 1) Tables 2.1-2.6 were created from the Central System data files of the EOUSA. For table 2.1, only records which showed a matter received during 2003 were selected. For tables 2.2-2.6, only records which show a matter terminated by reason of declination, disposition by a U.S. magistrate, or filed as a case in U.S. district court from October 1, 2002, through September 30, 2003, were selected. In all of these tables, matters "declined immediately" - those cases in which the U.S. attorney spent less than 1 hour investigating - were excluded.
- 2) The number of suspects in matters investigated in table 2.1, and the number of suspects in matters concluded in tables 2.2 and 2.6 are not directly comparable to counts in the 1993 and prior compendia. In those years, these statistics included appellants in appeals filed or appeals terminated. In table 2.1 of this Compendium and its corresponding tables in 1994 and subsequent compendia, the number of suspects in matters received is limited to suspects in criminal matters that were filed as cases in U.S. district courts, handled by U.S. magistrates, or declined for prosecution. In the 1993 and prior compendia, the number of suspects in criminal matters received included criminal appeals. To obtain a number of suspects comparable to the statistic reported in the 1993 and prior compendia, add to the data in table 2.1 of this Compendium, the number of appellants in appeals that were handled by U.S. attorneys.

In tables 2.2 and 2.6 of this *Compendium* and their corresponding tables in the 1994 and subsequent compendia, the number of suspects in matters concluded also is limited to those suspects whose matters were concluded by a case filing in a U.S. district court, by declination, or by disposition by a U.S. magistrate. In the 1993 and prior compendia, this number included

appellants in criminal appeals terminated.

To obtain a number that is comparable to the number reported in the 1993 and prior compendia, the number of appellants in appeals terminated and handled by U.S. attorneys needs to be added to the totals in table 2.2.

3) Offenses in the Central System data files are classified by the title and section of the United States Code for the most serious offense investigated, as determined by the assistant U.S. attorney responsible for the matter. For tables in this *Compendium*, these citations were translated into the corresponding four-digit offense codes used by the Administrative Office of the United States Courts (AOUSC). These four-digit codes were then aggregated into the categories shown in the tables.

U.S. Code citations often do not permit detailed classification of drug offenses by the type of criminal activity involved. A person charged with conspiracy is classified under the substantive offense alleged (for example, conspiracy to defraud is classified as fraud) unless type of conspiracy cannot be determined from the U.S. Code citation. Unclassified conspiracies are included among "conspiracy, aiding and abetting, traffic, and jurisdictional offenses" in tables 2.1, 2.2, 2.5, and 2.6.

The most serious offense investigated is based on the criminal lead charge as determined by the assistant U.S. attorney responsible for the criminal matter.

4) In the tables in this chapter, the "all offenses" row or "total declinations" row (in table 2.5) includes records whose offense category (basis for declination) is missing or indeterminable. The percentage distributions in these tables, however, are based on the number of observations with nonmissing offenses (basis for declination) values. The number of missing values are reported either on a separate line or in a footnote.

5) Additional data for "lack of resources" as a reason for declination were discovered in 1999; these cases previously were coded as "unknown or indeterminate" in 1998 and prior years. Therefore, in table 2.4, the apparent increase in "lack of resources" as a declination reason (between 1998 and future years) is due in large part to this additional information and reclassification of declination reasons from "unknown and indeterminate."

#### The Federal justice database

#### Source of data

The source of data for all tables in this Compendium is the Bureau of Justice Statistics (BJS) Federal justice database. The database is presently constructed from source files provided by the U.S. Marshals Service, the Drug Enforcement Administration, the Executive Office for U.S. Attorneys, the Administrative Office of the U.S. Courts, the United States Sentencing Commission, and the U.S. Bureau of Prisons. The Administrative Office of the U.S. Courts, in addition to providing data describing defendants in cases processed by the Federal judiciary, provides data describing defendants processed by the Federal pretrial services agencies and the Federal probation and supervision service. Federal law prohibits the use of these files for any purposes other than research or statistics. A description of the source agency data files is provided in the table at the end of this section.

# Reporting period

Wherever possible, matters or cases have been selected according to the event which occurred during fiscal year 2003 (October 1, 2002, through September 30, 2003). Files which are organized by their source agencies according to fiscal year nonetheless include some pertinent records in later years' files. For example, tabulations of suspects in matters concluded during fiscal year 2003 in this Compendium have been assembled from source files containing records of 2003 matters concluded which were entered into the data system during fiscal years 2003 or 2004.

# Availability of data items

The availability of particular items of information is affected by the data source. For example, data on prosecutors' decisions prior to court filing are provided for cases investigated by U.S. attorneys but not for those handled by other litigating divisions of the U.S. Department of Justice. Criminal Division cases enter the data base once they are filed in U.S. district court, however.

# Table construction and interpretation

The tables presented report events that occurred during the Federal fiscal year — October 1, 2002 - September 30, 2003. Generally the tables include both individual and organizational defendants. Organizational defendants are not included in tables describing defendants sentenced to incarceration, and offenders under post-conviction supervision. Juvenile offenders are included in the reported statistics.

# Unit of analysis

The unit of analysis in chapters 1 through 6 is a combination of a person (or corporation) and a matter or case. For example, if a single person is involved in three different criminal cases during the time period specified in the table, he or she is counted three times in the tabulation. Similarly, if a single criminal case involves a corporate defendant and four individual defendants, it counts five times in the tabulation. In chapter 7 the unit of analysis for incarceration, probation, parole, or other supervised release is a person entering custody or supervision, a person leaving custody or supervision, or a person in custody or supervision at year-end. For example, a person convicted in two concurrent cases and committed once to the custody of the Federal Bureau of Prisons in the indicated time period is counted as one admission to a term of incarceration. A person who terminates probation twice in the indicated time period, such as with a violation and again after reinstatement, is counted as two terminations of probation.

# Interpretation

The tables in the *Compendium* are constructed to permit the user to make valid comparisons of numbers within each table and to compare percentage rates across tables. The total numbers of subjects in *Compendium* tables that are based on records linked between two files (e.g., the demographic tables in chapters 4 and 5) are generally less than the total number of records in either source file. Accordingly, comparisons of absolute numbers across two or more tables in this volume and other data sources are not necessarily valid.

## **Offense classifications**

#### Procedure

The offense classification procedure used in this *Compendium* is based on the classification system followed by the Administrative Office of the U.S. Courts. Specific offenses are combined to form the BJS categories shown in the *Compendium* tables.\*

Offense categories for Federal arrestees in chapter 1 are based on the FBI's National Crime Information Center (NCIC) offense classifications, which are converted into U.S. Marshals' four-digit offense codes, which, in turn are aggregated into the offense categories shown in the tables. These categories are similar, but may not be directly comparable to the BJS offense categories used in other chapters of this Compendium. For data from the Executive Office for U.S. Attorneys, which include United States Code citations but do not include the Administrative Office offense classifications. United States Code titles and sections are translated into the Administrative Office classification system and then aggregated into the offense categories used in the tables. Offense categories for prisoners in chapter 7 are based on combinations of offense designations used by the Bureau of Prisons. They are similar to the categories in other chapters and other tables in chapter 7, but may not be directly comparable.

Felony/misdemeanor distinctions Felony and misdemeanor distinctions are provided where possible. Felony

<sup>\*</sup>These categories correspond to the Bureau of Justice Statistics crime definitions and, to the extent possible, are organized and presented consistent with BJS publications on State criminal justice systems.

offenses are those with a maximum penalty of more than 1 year in prison. Misdemeanor offenses are those with a maximum penalty of 1 year or less. Felonies and misdemeanors are further classified using the maximum term of imprisonment authorized. Section 3559, U.S. Code, Title 18 classifies offenses according to the following schedule:

## Felonies

**Class A felony** — life imprisonment, or if the maximum penalty is death.

Class B felony — 25 years or more.

**Class C felony** — less than 25 years but more than 10 years.

**Class D felony** — less than 10 years but more than 5 years.

**Class E felony** — less than 5 years but more than 1 year.

#### Misdemeanors

**Class A misdemeanor** — 1 year or less but more than 1 month.

**Class B misdemeanor** — 6 months or less but more than 30 days.

**Class C misdemeanor** — 30 days or less but more than 5 days.

**Infraction** — 5 days or less, or if no imprisonment is authorized.

In this Compendium, felony and misdemeanor distinctions are provided where the data permit these distinctions. Chapters 1 and 2 do not use this distinction because many suspects cannot be so classified at the arrest and investigation stages in the criminal justice process. Chapter 3 no longer reports this distinction because the Pretrial Services Agency no longer gathers this information. Chapters 4 and 5 distinguish between felony and misdemeanor offenses, as do tables 7.1, 7.3, 7.5, and 7.7. Tables 7.9, and 7.11--7.14 follow the convention of other BJS publications by separately tabulating offenders whose actual imposed sentences are less than or equal to 1 year and those whose actual sentences are greater than 1 year.

# Most serious offense selection

Where more than one offense is charged or adjudicated, the most serious offense (the one that may or did result in the most severe sentence) is used to classify offenses. The offense description may change as the criminal justice process proceeds. Tables indicate whether investigated, charged or adjudicated offenses are used. In chapter 2 the most serious offense is based on the criminal lead charge as determined by the assistant U.S. attorney responsible for the criminal proceeding. In chapter 3 the major charged offense is based upon the Administrative Office's offense severity classification system, as determined by the pretrial officer responsible for the case. To select this offense, the officer ranks offenses according to severity based on maximum imprisonment, type of crime, and maximum fines. In chapter 4 the most serious offense charged is the one that has the most severe potential sentence. For chapter 5 conviction offenses are based on statutory maximum penalties. In chapter 6 offenses are classified by the offense of conviction. In tables 7.1-7.8, the most serious offense of conviction is either the one having the longest sentence imposed or, if equal sentences were imposed or there was no imprisonment, it was the offense carrying the highest severity code as determined by the Administrative Office's offense severity code ranking. In tables 7.9-7.16, prisoners are classified according to the offense which bears the longest single incarceration sentence.

#### Offense categories

For offense categories in all text tables, the following conditions apply:

"Murder" includes nonnegligent manslaughter.

"Sexual abuse" includes only violent sex offenses.

"Fraud" excludes tax fraud.

"Larceny" excludes transportation of stolen property.

"Other property felonies" excludes fraudulent property offenses, and includes destruction of property and trespass.

**"Tax law violations**" includes tax fraud.

"Obscene material" denotes the mail or transport thereof.

"Wildlife" includes offenses previously included in the "Migratory birds" category

"Environmental" includes some offenses previously included in the "Agriculture" and "Other Regulatory" categories

"All other offenses" includes felonies with unknown or unclassifiable offense type.

"Misdemeanors" includes misdemeanors, petty offenses, and unknown offense levels.

"**Drug possession**" also includes other drug misdemeanors.

# Source agencies for Compendium data tables

Data source agency — data files	Description of data files contents	<i>Compendium</i> tables
United States Marshals Service (USMS) — Prisoner Tracking System (PTS) Warrant Information Network	Contains data on suspects arrested for violations of Federal law, by Federal enforcement agencies and data about warrants initiated or cleared. The data include information on characteristics of Federal arrestees.	Arrest: 1.1, 1.2, 1.3 Warrant: 1.6, 1.7, 1.8, 1.9
Drug Enforcement Administration (DEA) — Defendant Statistical System	Contains data on suspects arrested by DEA agents, both within and outside the continental U.S. The data include information on characteristics of arrestees, type of drug for which arrested, as well as the type and number of weapons at time of arrest.	Arrest: 1.4, 1.5
Executive Office for U.S. Attorneys (EOUSA) — Central System and Cen- tral Charge Files	Contains information on the investigation and prosecution of suspects in criminal matters received and concluded, criminal cases filed and terminated, and criminal appeals filed and handled by U.S. attorneys. The central system files contain defendant-level records about the processing of matters and cases; the central charge files contain the records of the charges filed and disposed in criminal cases. Data are available on matters and cases filed, pending, and terminated.	<b>Prosecution:</b> 2.1, 2.2, 2.3, 2.4, 2.5, 2.6
AOUSC: Pretrial Services Agency (PSA) — Pretrial Services Act Informa- tion System	Contains data on defendants interviewed, investigated, or supervised by pretrial services. The information covers defendants' pretrial hear- ings, detentions, and releases from the time they are interviewed through the disposition of their cases in district court. The data de- scribe pretrial defendants processed by Federal pretrial service agen- cies within each district. Defendants who received pretrial services through a local, non-Federal agency, such as the District of Columbia, are not included.	Pretrial release: 3.1, 3.2, 3.3, 3.4, 3.5, 3.6, 3.7, 3.8, 3.9, 3.10 Adjudication: 4.5 (defendant characteristics) Sentencing: 5.4, 5.5, 5.6 (defendant characteristics)
Administrative Office of the U.S. Courts (AOUSC) — Criminal Termination Files	Contains information about the criminal proceedings against defen- dants whose cases were filed in U.S. district courts. Includes informa- tion on felony defendants, Class A misdemeanants — whether han- dled by U.S. district court judges or U.S. magistrates — and other misdemeanants provided they were handled by U.S. district court judges. The information in the data files cover criminal proceedings from case filing through disposition and sentencing. Data are avail- able on criminal defendants in cases filed, pending, and terminated.	Adjudication: 4.1, 4.2, 4.3, 4.4, 4.5 Sentencing: 5.1, 5.2, 5.3, 5.4, 5.5, 5.6
United States Sentencing Commission (USSC) — Monitoring Data Base	Contains information on criminal defendants sentenced pursuant to the provisions of the Sentencing Reform Act of 1984. It is estimated that more than 90% of felony defendants in the Federal criminal jus- tice system are sentenced pursuant to the SRA of 1984. Data files are limited to those defendants whose records have been obtained by the U.S. Sentencing Commission.	Adjudication: 4.5 (defendant characteristics) Sentencing: 5.4, 5.5, 5.6 (defendant characteristics)
AOUSC: Court of Appeals	Contains information on criminal appeals filed and terminated in U.S Courts of Appeals. Records of appeals filed, pending, or terminated include information on the nature of the criminal appeal, the underly- ing offense, and the disposition of the appeal.	Appeals: 6.1, 6.2, 6.3, 6.4, 6.5
AOUSC — Federal Probation and Su- pervision Information System (FPSIS)	Contains information about supervisions provided by probation offi- cers for persons placed on probation or supervised release from prison. The files contain records of individuals entering, or currently on supervision, as well as records of offenders terminating supervision.	Corrections: 7.1, 7.2, 7.3, 7.4, 7.5, 7.6, 7.7, 7.8
Bureau of Prisons (BOP): Extract from BOP's online Sentry System	The data extracts contain information on all offenders released from prison over a specific period of time plus information about the offenders in prison when the data extracts are made. The information covers the time that offenders enter prison until their release from the jurisdiction of the Bureau of Prisons. Tables 7.9-7.16 exclude prisoners sentenced by a District of Columbia Superior Court judge for violations of the DC Criminal Code.	Corrections: 7.9, 7.10, 7.11, 7.12, 7.13, 7.14, 7.15, 7.16

**Acquittal** — legal judgment that a criminal defendant has not been proven guilty beyond a reasonable doubt of the charges against him.

Administrative case closure — The termination of a community supervision case due to administrative reasons such as: long-term hospitalization, death, deportation, incarceration in an unrelated case, or at the administrative discretion of the Chief Probation Officer.

Affirmed — in the appellate courts, the decree or order is declared valid and will stand as rendered in the lower court.

Agriculture violations — violations of the Federal statutes on agriculture and conservation: for example, violations of the Agricultural Acts, Insecticide Act, and the Packers and Stockyards Act, 1921; also violations of laws concerning plant quarantine and the handling of animals pertaining to research (7 U.S.C., except sections on food stamps (fraud); also 16 U.S.C. sections relating generally to violations in operating public parks, such as trespassing for hunting, shooting, and fishing).

Antitrust violations — offenses relating to Federal antitrust statutes, which aim to protect trade and commerce from unlawful restraints, price fixing, monopolies (*for example*, 15 U.S.C. §§ 1, 3, 8, 20, and 70(i)), and discrimination in pricing or in furnishing services or facilities (15 U.S.C. §§ 13(c) and 13(e)).

**Appeal** — a review by a higher court of a judgment or decision of a lower court.

Appeals, U.S. Court of — an intermediate Federal court, inferior to the U.S. Supreme Court, but higher than the U.S. district court. The function of the U.S. court of appeals is to review the final decisions of the district courts, if challenged. There are 13 courts of appeal in the Federal system representing the 12 judicial circuits and the Federal circuit (28 U.S.C. § 41). **Appellant** — the party which takes an appeal from 1 court or jurisdiction to another; opposite of appellee.

**Appellee** — the party against whom the appeal is taken; opposite of appellant.

**Arson** — willfully or maliciously setting, or attempting to set, fire to any property within the special maritime and territorial jurisdiction of the United States as defined in 18 U.S.C. § 7 (18 U.S.C. § 81; and 49A U.S.C. §§ 1804 and 1809). (*See also*, "Explosives.")

Assault — intentionally inflicting or attempting or threatening to inflict bodily injury to another person. Applies to anyone within the special maritime and territorial jurisdiction of the United States as defined in 18 U.S.C. § 7, or to any Government official, foreign official, official guest, internationally protected person, or any officer or employee of the United States designated in 18 U.S.C. § 1114 (for example, 16 U.S.C. §§ 1857(e) and 1859; 18 U.S.C. §§ 111(a), 112(b), 113(c)(e), 114, 115(c), 351(d)(e), 372, 373, 1502, 1751(c), 1959, 2118(c), and 2231(a); 21 U.S.C. §§ 461(c), 675(b), and 1041(c); 26 U.S.C. §§ 7212(a)(b); 29 U.S.C. § 1141; 46 U.S.C. § 701; and 49A U.S.C. § 1472(k)); also certain violations of the Fair Housing Act of 1968 (42 U.S.C. §§ 3610 and 3631).

**Bail** — the sum of money promised as a condition of release, to be paid if a released defendant defaults (18 U.S.C. § 3142(c)).

**Booking** — a procedure following an arrest in which information about the arrest and the suspect is recorded.

**Bribery** — offering or promising anything of value with intent to unlawfully influence a public official in the discharge of official duties. Applies generally to bank employees, officers or employees of the U.S. Government, witnesses, or any common carrier. Includes soliciting or receiving anything of value in consideration of aiding a person to obtain employment in the U.S. Government. Also, receiving or soliciting any remuneration, directly or indirectly, in cash or any kind in return for purchasing, ordering, leasing, or recommending to purchase any good, service, or facility (18 U.S.C. §§ 201(a), 203(a)(b), 204, 207(a)(c), 208, 210, 211, 213, 215, and 663; 21 U.S.C. § 622; 46 U.S.C. § 239(i); and 49 U.S.C. §§ 104, 917(b), and 11904(b)).

**Burglary** — breaking and entering into another's property with intent to steal within the special maritime and territorial jurisdiction of the United States, as defined in 18 U.S.C. § 7. Includes breaking and entering into any official bank, credit union, savings and loan institution, post office, vessel or steamboat assigned to the use of mail service, or personal property of the United States; or breaking the seal or lock of any carrier facility containing interstate or foreign shipments of freight or express (18 U.S.C. §§ 2111, 2113(a), and 2115-17).

**Career offender** — defendants are counted as career offenders if they are at least 18 years old at the time of the instant offense, if the instant offense of conviction is a felony — that is either a crime of violence or a drug crime; and if they have at least two prior felony convictions of either a crime of violence or a drug crime.

**Case** — in this *Compendium*, a judicial proceeding for the determination of a controversy between parties wherein rights are enforced or protected, or wrongs are prevented or redressed; any proceeding judicial in its nature.

**Civil rights** — violations of civil liberties such as the personal, natural rights guaranteed and protected by the Constitution. Includes the Civil Rights Acts, such as those enacted after the Civil War, and more recently in 1957 and 1964.

**Collateral bond** — an agreement made by a defendant as a condition of his or her pretrial release that requires the defendant to post property valued at the full bail amount as an assurance of his or her intention to appear at trial. **Communication** — violations covering areas of communication such as the Communications Act of 1934 (including wire tapping and wire interception). A communication is ordinarily considered to be a deliberate interchange of thoughts or opinions between two or more persons.

Community confinement — a form of commitment either as a substitute for Federal imprisonment or as a condition of probation in a community treatment center, halfway house, restitution center, mental health facility, alcohol or drug rehabilitation center, or other community facility; and participation in gainful employment, employment search efforts, community service, vocational training, treatment, educational programs, or similar facility-approved programs during non-residential hours. Under the Federal sentencing guidelines, community confinement may be a substitute for imprisonment on a day-to-day basis for defendants with a guideline maximum of less than 16 months of imprisonment. (See also, U.S.S.G. § 5C1.1(e).)

**Commutation of sentence** — the act of reducing a Federal criminal sentence resulting from a conviction by the executive clemency of the President of the United States.

**Complaint** — a written statement of the essential facts constituting the offense charged, with an offer to prove the fact, so that a prosecution may be instituted. The complaint can be "taken out" by the victim, the police officer, the district attorney, or other interested party.

**Concurrent sentence** — a sentence imposed which is to be served at the same time as another sentence imposed earlier or during the same proceeding (18 U.S.C. § 3584). (*See also*, "Consecutive sentence.")

**Conditional release** — in this *Compendium*, at the pretrial stage, a conditional release is release from detention contingent on any combination of restrictions that are deemed necessary to guarantee the defendant's

appearance at trial or the safety of the community (*see* text in Chapter 2 of this *Compendium*.)

**Consecutive sentence** — a sentence imposed that will follow another sentence imposed earlier or during the same proceeding; opposite of concurrent sentence.

**Conspiracy** — an agreement by two or more persons to commit or to effect the commission of an unlawful act or to use unlawful means to accomplish an act that is not in itself unlawful; also any overt act in furtherance of the agreement. A person charged with conspiracy is classified under the substantive offense alleged.

**Continuing criminal enterprise** — a felony committed as part of a continuing series of violations, which is undertaken by a person in concert with five or more other persons with respect to whom such person occupies a position of organizer, a supervisory position, or any other position of management, and from which such person obtains substantial income or resources (21 U.S.C. § 848(c)).

**Conviction** — the result of a criminal trial which ends in a judgment that the defendant is guilty. The final judgment on a verdict or finding of guilty, a plea of guilty, or a plea of nolo contendere, but does not include a final judgment which has been expunged by pardon, reversed, set aside, or otherwise rendered invalid.

**Corporate defendant** — the defendant in a case is an entity, a collection of persons, business or corporation, not an individual person.

**Corporate surety** — in this *Compendium*, a surety; one who has entered into a bond to give surety for another; for example, bail bondsman. As a condition of his or her release, the defendant enters into an agreement that requires a third party such as a bail bondsman to promise to pay the full bail amount in the event that the defendant fails to appear. (*See also*, "Surety bond.")

Counterfeiting — falsely making, forging, or altering obligations with a view to deceive or defraud, by passing the copy or thing forged for that which is original or genuine. Applies to obligation or security of the United States, foreign obligation or security, coin or bar stamped at any mint in the United States, money order issued by the Postal Service, domestic or foreign stamp, or seal of any department or agency of the United States. Includes passing, selling, attempting to pass or sell, or bringing into the United States any of the above falsely made articles. Also, making, selling, or possessing any plates or stones (or any other thing or instrument) used for printing counterfeit obligations or securities of the United States, foreign obligations or securities, Government transportation requests, or postal stamp; or knowingly and intentionally trafficking in falsified labels affixed to phono records, motion pictures, or audio visual works (for example, 18 U.S.C. §§ 471, 473, 477, 479, 481, 485, 487, 501, 507, 509, 513(b), 2318, and 2320).

**Courts** — *See* "Appeals, U.S. Court of" and "District court, U.S." Pursuant to Article III of the Constitution, judicial power is vested in the following Federal Courts: The U.S. Supreme Court, the U.S. Court of Appeals for the District of Columbia, and the U.S. district court for the District of Columbia.

**Criminal career** — the longitudinal sequence of crimes committed by an individual offender.

**Criminal history category** — under the Federal sentencing guidelines, a quantification of the defendant's prior criminal record and the defendant's propensity to recidivate. Guideline criminal history categories range from Category I (primarily first-time offenders) to Category VI (career criminals).

**Custom laws** — violations regarding taxes which are payable upon goods and merchandise imported or exported. Includes the duties, toll, tribute, or tariff payable upon merchandise exported or imported. **Deadly or dangerous weapon** — an instrument capable of inflicting death or serious bodily injury.

**Declination** — the decision by a prosecutor not to file a case in a matter received for investigation. In this *Compendium*, immediate declinations (i.e., where less than 1 hour of time is spent on a case) are excluded.

**Defendant** — the party against whom relief or recovery is sought in an action or suit, or the accused in a criminal case.

**Departure** — under the Federal sentencing guidelines, the term used to describe a sentence imposed outside the applicable guideline sentencing range. A court may depart when it finds an aggravating or mitigating circumstance of a kind, or to a degree, not adequately taken into consideration by the Sentencing Commission in formulating the guidelines that should result in a sentence different from that described (18 U.S.C. § 3553(b); U.S.S.G. § 5K2.0). (*See also,* "Substantial assistance.")

**Deportation** or **Treaty Transfer** the act of expelling a foreigner from a country, usually to the country of origin due to the commission of a crimeo or prior criminal record

**Deposit bond** — an agreement made by a defendant as a condition of his or her release that requires the defendant to post a fraction of the bail before he or she is released.

**Detainer** — a notification sent by a prosecutor, judge, or other official (e.g., law enforcement officer) advising a prison official that a prisoner is wanted to answer criminal charges and requesting continued detention of the prisoner or notification of the prisoner's impending release.

**Detention** — the legally authorized confinement of persons after arrest, whether before or during prosecution. Only those persons held 2 or more days are classified as detained in this *Compendium*.

**Dismissal** — termination of a case before trial or other final judgment

(including nolle prosequi and deferred prosecution).

**Disposition** — the decision made on a case brought before a criminal court.

**Distribution** — delivery (other than by administering or dispensing) of a controlled substance (21 U.S.C. § 802(6)). The term "controlled substance" means any drug or other substance, or immediate precursor, included in schedule I, II, III, IV, or V of part B of subchapter I of Chapter 13 (title 21). The term does not include distilled spirits, wine, malt beverages, or tobacco, as those terms are defined or used in subtitle E of the Internal Revenue Code of 1986.

**District court, U.S.** — trial courts with general Federal jurisdiction over cases involving Federal laws or offenses and actions between citizens of different States.

**District of Columbia** — the jurisdiction of the U.S. district court for the District of Columbia. This *Compendium* includes Federal offenses prosecuted in U.S. district courts, and except for tables based on data from the Bureau of Prisons, excludes violations of the District of Columbia Code and cases prosecuted in the District of Columbia Superior Court.

Drug offenses — offenses under a Federal or State laws prohibiting the manufacture, import, export, distribution, or dispensing of a controlled substance (or counterfeit substance), or the possession of a controlled substance (or a counterfeit substance) with intent to manufacture, import, export, distribute, or dispense. Also using any communication facilities which causes or facilitates a felony under title 21, or furnishing of fraudulent or false information concerning prescriptions as well as any other unspecified drug-related offense. (See also, "Distribution," "Possession," and "Trafficking.")

**Dual and Successive Prosecution Policy ("Petite Policy")** — Prosecutoral guidelines used to determine whether to bring a federal prosecution based on substantially the same act(s) or transactions involved in a prior state or Federal proceeding. *See Rinaldi v. United States*, 434 U.S. 22, 27, (1977); *Petite v. United States*, 361 U.S. 529 (1960).

Embezzlement — the fraudulent appropriation of property by a person to whom such property has been lawfully entrusted. Includes offenses committed by bank officers or employees; officers or employees of the Postal Service; officers of lending, credit, or insurance institutions; any officer or employee of a corporation or association engaged in commerce as a common carrier; court officers of the U.S. courts; or officers or employees of the United States. Also, stealing from employment and training funds, programs receiving Federal funds, and Indian tribal organizations; or selling, conveying, or disposing of any money, property, records, or thing of value to the United States or any department thereof without authority (for example, 15 U.S.C. § 645(c); 18 U.S.C. §§ 153, 334, 642-57, 665(a)(b), 666(b), 1163, 1709, 1711, 1956, and 1957; 25 U.S.C. § 450(d); 29 U.S.C. § 502(b); and 42 U.S.C. §§ 1760, 2971, and 3220(b)).

**Environmental offenses** — violations of Federal law enacted to protect the environment, such as the Clean Air Act (42 U.S.C. §§ 7401-7491), and the Clean Water Act (33 U.S.C. §§ 1251-1376). Environmental protection laws protect the safety and well-being of communities from excessive and unnecessary emission of environmental pollutants.

**Escape** — departing or attempting to depart from the custody of a correctional institution; a judicial, correctional, or law enforcement officer; or a hospital where one is committed for drug abuse and drug dependency problems. Knowingly advising, aiding, assisting, or procuring the escape or attempted escape of any person from a correctional facility, an officer, or the above-mentioned hospital as well as concealing an escapee. Providing or attempting to provide to an inmate in prison a prohibited object; or making, possessing, obtaining, or attempting to make or obtain a prohibited object (as defined in 18 U.S.C. § 1791 (d)(1)(A)). Instigating, assisting, attempting to cause, or causing any mutiny or riot at any Federal penal, detention, or correctional facility, or conveying into any of these institutions any dangerous instrumentalities (*for example*, 18 U.S.C. §§ 751(a)(b), 752(a), 753, 755-56, 1071, 1073, 1791(a)(c), (d)(1)(A), 1792, 3146(a)(b)(d), 3147 and 3615; 28 U.S.C. § 1826; 42 U.S.C. §§ 261 and 3425; and 50 U.S.C § 823).

**Exclusion** — the rule that evidence secured by illegal means and in bad faith cannot be introduced in a criminal trial.

**Expiration of sentence** — the completion of an offender's prison sentence by standard means (see Releases from prison).

**Explosives** — violations of Federal law involving importation, manufacture, distribution, and storage of explosive material. Includes unlawful receipt, possession or transportation of explosives without a license (18 U.S.C. § 842(a)), where prohibited by law (18 U.S.C. § 842(c), or using explosives during commission of a felony (18 U.S.C. § 844(h)). Also includes violations relating to dealing in stolen explosives (18 U.S.C. § 842(h)), using mail or other form of communication to threaten an individual with explosives (18 U.S.C. § 844(e), and possessing explosive materials at an airport (18 U.S.C. § 844(g), and 49A U.S.C. §§ 1804 and 1809). (See also, "Arson" and 18 U.S.C. §§ 842(e)(g)(i)(k); and § 844(b).)

**Failure to appear** — willful absence from any court appointment.

**Felony** — a criminal offense punishable by death or imprisonment for a term exceeding 1 year. According to 18 U.S.C. § 3559, felonies are classified into 5 grades based on maximum terms of imprisonment: Class A felony, if the maximum term is life imprisonment, or if the maximum penalty is death; Class B, if 25 years or more; Class C, if less than 25 years, but 10 years or more; Class D, if less than 10 years, but five or more years; and Class E, if less than 5 years, but more than 1.

**Filing** — the initiation of a criminal case in U.S. district court by formal submission to the court of a charging document alleging that one or more named persons have committed one or more specified offenses. In this *Compendium*, each defendant in a case is counted separately, and only the most serious alleged offense is considered.

**Financial conditions** — monetary conditions upon which release of a defendant before trial is contingent. Includes deposit bond, surety bond, and collateral bond. (*See also*, "Specific definitions.")

**Fine** — a monetary penalty imposed as punishment for an offense.

**First release** — in this *Compendium*, prisoners who are released from the Bureau of Prisons for the first time after their commitment by a U.S. district court (that is, excludes offenders who are returned to prison after their first release to supervision).

Food and drug violations - violations of the Federal Food, Drug, and Cosmetic Act such as regulations for clean and sanitary movement of animals (21 U.S.C. § 134(b)), adulteration or misbranding of any food or drug (21 U.S.C. § 331(a)), failure to transmit information about prescription drugs (21 U.S.C. § 331(o)), and intent to defraud and distribute adulterated material (21 U.S.C. § 676). (See also, 18 U.S.C. § 1365(b); 21 U.S.C. §§ 17, 22, 63, 115, 122, 126, 134(d), 142, 144, 151, 153, 155, 158, 201, 205, 209, 210, 212, 331(b)-(g), 331(i)-(n)(p)(t), 333(a), 458(a), 459, 460(a)-(d), 461(a), 463, 466, 610(a)(c), 611(a), 620, 642, 1037, 1041(a), and 1175.)

**Forgery** — falsely making or materially altering a document with the intent to defraud. Includes such falsification with intent to pass off as genuine any of the following: U.S. Postal Service

money order; postmarking stamp or impression; obligation or security of the United States; foreign obligation, security, or bank note; contractors' bond, bid, or public record; deed; power of attorney; letters patent; seal of a court or any department or agency of the U.S. Government; the signature of a judge or court officer; ships' papers; documents on entry of vessels; customs matters; coin or bar; and so forth. Also includes making, possessing, selling, or printing plates or stones for counterfeiting obligations or securities, and detaching, altering, or defacing any official, device, mark or certificate (for example, 18 U.S.C. §§ 483, 493, 495, 497, 503, 505, 510(a)(b), and 511; 19 U.S.C. § 1436; and 21 U.S.C. §§ 458(b)(c)).

Fraud — unlawfully depriving a person of his or her property or legal rights through intentional misrepresentation of fact or deceit other than forgery or counterfeiting. Includes violations of statutes pertaining to lending and credit institutions, the Postal Service, interstate wire, radio, television, computer, credit card, veterans benefits, allotments, bankruptcy, marketing agreements, commodity credit, the Securities and Exchange Commission, railroad retirement, unemployment, Social Security, food stamp, false personation, citizenship, passports, conspiracy, and claims and statements, excluding tax fraud. The category excludes fraud involving tax violations that are shown in a separate category under "Public-order, other offenses." (See also, specific offenses in this glossary for citations.)

Fraudulent property offenses — *see* "Property offenses, fraudulent."

**Fugitive** — a person convicted or accused of a crime who hides from law enforcement or flees across jurisdictional lines to avoid arrest or punishment.

**Fugitive investigation** — a fugitive investigation is initiated upon receipt of a warrant typically involving persons violating conditions of probation, parole, or bond release, as well as escaped prisoners. The U.S. Marshals Service has administrative responsibility for all Federal fugitive investigations.

**Gambling** — the Federal offense of transporting, manufacturing, selling, possessing, or using any gambling device in the District of Columbia or any possession of the United States or within Indian country or the special maritime and territorial jurisdiction of the United States as defined in 18 U.S.C. § 7. Includes transporting gambling devices in the jurisdiction of the United States (except under authority of the Federal Trade Commission or any State that has a law providing for their exemption from these provisions), transmitting wagering information in interstate or foreign commerce, interstate transporting of wagering paraphernalia, importing or transporting lottery tickets, or mailing lottery tickets or related matter (for example, 15 U.S.C. §§ 1173 and 1175; and 18 U.S.C. §§ 1082(a), 1084, 1302, 1956, and 1962).

Good-time — time credited toward early release to an offender for good behavior in imprisonment. Under the 1984 Sentencing Reform Act, two classes of prisoners are ineligible to receive good-time credits: (1) misdemeanants serving a term of imprisonment of 1 year or less; and (2) felons serving life sentences. All other Federal prisoners receive a flat allocation of 54 days per year of sentence served; credit for a partial year remaining at the end of the sentence is prorated. The annual allotment does not change according to the length of time a Federal inmate already has spent in prison (18 U.S.C. § 3624(b)).

**Guideline sentencing range** under the Federal sentencing guidelines, the range of imprisonment corresponding to the applicable guideline offense level and criminal history category. The guideline offense level incorporates any minimum terms of imprisonment required by statute as well as the statutory maximum term of imprisonment, where applicable.

**Guilty plea** — a plea in response to formal charges admitting that the

defendant committed offenses as charged. In this *Compendium*, this category also includes pleas of nolo contendere.

**Hispanic** — ethnic category based on classification by reporting agency. Hispanic persons may be of any race.

**Home detention** — a form of confinement and supervision either as a substitute for imprisonment or as a condition of probation that restricts the defendant to his place of residence continuously (except for authorized absences) and enforced by appropriate means of surveillance by the probation office. Under the Federal sentencing guidelines, home detention may be a substitute for imprisonment on a day to day basis for defendants with a guideline maximum sentence of less than 16 months imprisonment. (*See also*, U.S.S.G. § 5C1.1.)

Homicide --- see "Murder."

Immigration offenses — offenses involving illegal entrance into the United States, illegally reentering after being deported, willfully failing to deport when so ordered, willfully remaining beyond days allowed on conditional permit, or falsely representing oneself to be a citizen of the United States. Includes violations relating to provisions for special agricultural workers and to those relating to limitations on immigrant status (such as employment). Also includes bringing in or harboring any aliens not duly admitted by an immigration officer (for example, 8 U.S.C. §§ 1160, 1252(d), 1255, 1282(a), 1286, 1324-25, and 1326(a)).

**Incarceration** — any sentence of confinement, including prison, jail, and other residential placements.

Indeterminate sentence — a prison sentence whose maximum or minimum term is not specifically established at the time of sentencing (18 U.S.C. §§ 4205(b)(1)(2)).

**Indictment** — the formal charging of the defendant with a particular crime by a grand jury. In the Federal system, a defendant may waive indictment and be proceeded against through an information. (See also, Fed. R. Crim. P. 7(b).)

**Information** — the formal accusation charging the defendant with a particular crime but brought by the U.S. attorney rather than by the grand jury.

**Infraction** — an offense for which the maximum term of imprisonment is 5 days or less, or where no imprisonment is authorized, according to 18 U.S.C. § 3559.

**Initial appearance/hearing** — the first appearance of a criminal defendant before a judge or a magistrate.

**Instant offense** — the offense of conviction, and all relevant conduct under U.S.S.G § 1B1.3.

**Intermittent confinement** — a form of commitment, in a prison or jail, either as a substitute for imprisonment or as a condition of probation. Under the Federal sentencing guidelines, intermittent confinement may be a substitute for imprisonment (each 24 hours of intermittent confinement is credited as 1 day of incarceration) for defendants with a guideline maximum of less than 16 months imprisonment. (*See also*, U.S.S.G. § 5C1.1.)

**Jail credit** — the number of days deducted from an offender's sentence for time spent in custody prior to being sentenced to prison.

Jurisdictional offenses — acts that are Federal crimes because of the place in which they occur (such as on an aircraft, on Federal land or property) and for certain crimes on Indian reservations or at sea, but which cannot be classified in a more specific substantive category.

**Juvenile** — a person who has not attained the age of 18 years; or for the purposes of a juvenile delinquency hearing, a person who has not attained the age of 21 years (18 U.S.C. § 5031).

**Juvenile delinquency** — a violation of Federal law committed by a person prior to the age of 18 years which would have been a crime if committed by an adult (18 U.S.C. § 5031).

Kidnaping — unlawfully seizing any person as defined in 18 U.S.C. § 1201 for ransom or reward, except in the case of a minor by a parent. Includes receiving, possessing, or disposing of any money or other property that has been delivered as ransom or reward in connection with a kidnaping as well as conspiring to kidnap. Also, includes kidnaping or attempting to kidnap any Government official, the President of the United States, the President-elect, the Vice President, any foreign official, any official guest, or any internationally protected person. (See also, 18 U.S.C. § 351(b); and hostage taking as defined in 18 U.S.C. § 1203.)

Labor law violations — violations of, for example, the Fair Labor Standards Act of 1938 and the Taft-Hartley Act, which govern a broad spectrum of activities relating to labor-management relations (*for example,* 29 U.S.C. §§ 186(a), 461(a), 463, 1021(b), 1022, 1023(b)(d), 1024(a)(c), 1027, 1111(a)(b), 1112(c), 1811, 1816, 1821 and 1851).

Larceny — the act of taking and carrying away any personal property of another with intent to steal or convert it to one's own use or gain. Includes stealing, possessing or illegally selling or disposing of anything of value to the United States or any of its departments or agencies; or stealing from a bank, the Postal Service, or any interstate or foreign shipments by carrier. Also encompasses receiving or possessing stolen property or pirate property; and stealing or obtaining by fraud any funds, assets, or that belong to, or are entrusted to, the custody of an Indian tribal organization (for example, 18 U.S.C. §§ 641, 659, 661-62, 667, 1168(a), 1704, 1707, and 2113(b)). (This offense category excludes the transportation of stolen property.)

**Liquor violations** — violations of Internal Revenue Service laws on liquor, as well as violations of liquor laws not cited under these laws, such as dispensing or unlawfully

possessing intoxicants in Indian country; transporting intoxicating liquors into any State, territory, district, or possession where sale is prohibited; shipping packages containing unmarked and unlabeled intoxicants; shipping liquor by C.O.D.; knowingly delivering a liquor shipment to someone other than to whom it has been consigned; and violating in any way the Federal Alcohol Administration Act (for example, 18 U.S.C. §§ 1154, 1156, 1263 and 1265; 26 U.S.C. §§ 5113, 5171(c), 5179, 5214, 5222, 5291, 5301(b), 5601, 5603(a), 5604, 5606, 5608(a), 5661(a), 5662, 5672, 5681(a)(c), 5683, 5685(b) and 5687; and 27 U.S.C. §§ 203, 205(f), 206(b) and 208(a)).

Magistrates (U.S.) (Federal) — judicial officers appointed by judges of Federal district courts having many but not all of the powers of a judge. Magistrates are designated to hear a wide variety of motions and other pretrial matters in both criminal and civil cases. With consent of the parties, they may conduct civil or misdemeanor criminal trials. Magistrates, however, may not preside over felony trials or over jury selection in felony cases.

Mailing or transportation of obscene materials — a violation of Federal law relating to knowingly using the mail for mailing obscene or crimeinciting matter, as defined in 18 U.S.C. § 1461 and 39 U.S.C. § 3001(e). Also includes transporting for sale or distribution, importing, or transporting any obscene matter in interstate or foreign commerce. (*See also*, 18 U.S.C. §§ 1462-63.)

Major offense (while on conditional release) — allegation, arrest, or conviction of a crime for which the minimum sentence is incarceration for over 90 days or greater than 1 year on probation. (See also, PACTS Statistical Reporting Guide, Version 1.0, Administrative Office of the U.S. Courts.)

**Mandatory sentences** — a sentence that includes a minimum term of imprisonment that the sentencing court is statutorily required to impose barring the government's motion of substantial assistance. See, for example, 18 U.S.C. §§ 841 and 960, which provide for mandatory sentences ranging from 5 years imprisonment to life imprisonment depending on the quantity of drugs involved.

#### Mandatory sentencing enhance-

ment — a form of mandatory sentence in which the minimum term of imprisonment is to be imposed consecutive to any other term of imprisonment imposed. See, for example, 18 U.S.C. § 924(c), which provides for a 5-year to lifetime enhancement for the use of a firearm during the commission of a crime; 18 U.S.C. § 844(h), which provides for a 5-year enhancement for use of firearms or explosives during the commission of a crime; and 18 U.S.C. § 929 which provides for a 5-year enhancement for the use of armor-piercing ammunition during the commission of a crime.

**Mandatory release** — the release of an inmate from prison after confinement for a time period equal to his or her full sentence minus statutory good-time, if any. Federal prisoners released on mandatory release may still be subject to a period of postrelease community supervision.

**Material witness** — a person with significant information about the subject matter of a criminal prosecution necessary to resolve the matter.

**Matter** — in this *Compendium*, a potential case under review by a U.S. attorney on which more than 1 hour is expended.

**Matters concluded** — in this *Compendium*, matters about which a final decision has been reached by a U.S. attorney. Specifically includes matters filed as cases, matters declined after investigation, matters referred for disposition by U.S. magistrates, and matters otherwise terminated without reaching court.

**Migratory birds offenses** — violations of acts relating to birds which move from one place to another in season. Includes taking, killing, or possessing migratory birds, or any part, nest, or egg thereof, in violation of Federal regulations or the transportation laws of the State, territory, or district from which the bird was taken. Also, misuse or non-use of a migratory-bird hunting and conservation stamp (*for example,* 16 U.S.C. §§ 690(g), 701, 703, 704-6, 707(b), 708, 711, and 718(a)(e)(g)).

Minor offense (while on conditional release) — conviction of a crime for which the maximum sentence is incarceration for 90 days or less, probation of 1 year or less, or a fine of \$500 or less. (See also, PACTS Statistical Reporting Guide, Version 1.0, Administrative Office of the U.S. Courts.)

Misdemeanor — a criminal offense punishable by a jail term not exceeding 1 year and any offense specifically defined as a misdemeanor by the Administrative Office of the U.S. Courts for the purposes of data collection. According to 18 U.S.C. § 3559, misdemeanors are classified in 3 letter grades, based on the maximum terms of imprisonment: Class A, if 1 year or less, but more than 6 months; Class B, if 6 months or less, but more than 30 days; and Class C, 30 days or less, but more than 5 days. (This category includes offenses previously called minor offenses that were reclassified under the Federal Magistrate Act of 1979.)

**Mistrial** — the termination of a trial before its normal conclusion because of a procedural error, statements by a witness, judge or attorney which prejudice a jury, a deadlock by a jury without reaching a verdict after lengthy deliberation (a "hung" jury), or the failure to complete a trial within the time set by the court.

**Mixed sentence** — a sentence requiring the convicted offender to serve a term of imprisonment, followed by a term of probation. Unless otherwise noted, offenders receiving mixed sentences are included in both incarceration and probation categories.

Most serious offense — in this *Compendium*, the offense with the greatest

potential sentence; or with respect to tables describing Federal prisoners, the offense with the greatest imposed sentence (*for example*, prison data in Chapter 6).

**Motor carrier violations** — violations of the Federal statutes relating to the Motor Carrier Act, which regulates (routes, rates) of motor carriers of freight and passengers in interstate commerce. The Act is administered by the Interstate Commerce Commission (*for example*, 15 U.S.C. §§ 1984, 1986, 1988 and 1990; 49 U.S.C. §§ 117(a), 301(f), 303(f), 322(a)(d), 411, 526, 917(f), 1021(b)(f), 11703, 11903(a), 11904, 11907, 11909(a), 11909(c), 11910, 11913, and 11914; and 49A U.S.C. § 120).

**Motor vehicle theft** — interstate or foreign transporting, receiving, concealing, storing, bartering, selling, or disposing of any stolen motor vehicle or aircraft (*for example,* 18 U.S.C. §§ 2119, 2313, and 2322; and 49A U.S.C. § 1472(i)).

Murder — the unlawful killing of a human being with malice aforethought, either express or implied. Nonnegligent manslaughter is the unlawful killing of a human being without malice. This offense covers committing or attempting to commit murder (first or second degree) or voluntary manslaughter within the special maritime and territorial jurisdiction of the United States (18 U.S.C. § 7). Includes killing or attempting to kill any Government official, the President of the United States, the President-elect, the Vice President, any officers and employees of the United States, any foreign officials, any official guests, or any internationally protected persons. As applied to the owner or charterer of any steamboat or vessel, knowingly and willfully causing or allowing fraud, neglect, misconduct, or violation of any law resulting in loss of life (18 U.S.C. §§ 113(a), 115(a), 1111-13, 1115, 1117, 1512(a)(1), 1751(a), and 2332(b)).

**National defense violations** — violations of the national defense laws on the Military Selective Service Act, the Defense Production Act of 1950, the Economic Stabilization Act of 1970 (which includes prices, rents, and wages), the Subversive Activities Control Act, alien registration, treason (including espionage, sabotage, sedition, and the Smith Act of 1940); also violations relating to energy facilities, curfew and restricted areas, exportation of war materials, trading with an enemy, illegal use of uniform and any other violations of the Federal statutes concerning national defense (for example, 8 U.S.C. §§ 1304(e) and 1306(b)(d); 10 U.S.C. §§ 976 and 2408; 18 U.S.C. §§ 703, 705, 711, 713, 792, 794, 797, 799, 953, 961, 965, 967, 970, 1366(a), 1382, 2152, 2153(b), 2154(b), 2155(b), 2156(b), 2382, 2384, 2386, 2388(a)(c), and 2390; 22 U.S.C. §§ 253, 286, 447, 447(c), 450, 455, 612, 614(b)(f), 617, 1178(c), 1182, 1199, 1978(c), 2778(b), 4198, 4202 and 5113(c); 42 U.S.C. §§ 2274(b), 2276, 2278(b) and 2384(b); and 50A U.S.C. §§ 2, 3(a)(c), 16, 167, 210, 322, 324, 326, 328, 421(a)(c), 462, 468(b), 643(a), 781, 783(b)(d), 789, 794, 797, 851, 1152, 1705, 1436(e), 1809(c), 2062, 2071(b), 2073, 2405(a)(b), and 2410(b)).

Negligent manslaughter — causing the death of another, within the special maritime and territorial jurisdiction of the United States as defined in 18 U.S.C. § 7, by wanton or reckless disregard for human life. Also negligent manslaughter of any Government official, the President of the United States, the President-elect, the Vice President, any officers and employees of the United States, any foreign officials, any official guests, or any internationally protected persons. This offense category also includes misconduct, negligence, or inattention to duties by ship officers on a steamboat or vessel resulting in death to any person (18 U.S.C. § 1112).

**New law** — In this *Compendium* defendants convicted and sentenced pursuant to the Sentencing Reform Act of 1984. (*See also* "Old law.")

**Nolle prosequi** — Latin for "we shall no longer prosecute," the statement is an admission by the prosecutor that the charges cannot be proved or that evidence has demonstrated the defendant's innocence.

**Nolo contendere** — defendant's plea in a criminal case indicating that he or she will not contest charges, but not admitting or denying guilt.

**Non-citizen** — a person who is without U.S. citizenship, including legal aliens (*for example*, resident aliens, tourists, and refugees/asylees) and illegal aliens.

**Non-jury trial** — a trial in which the judge alone decides factual as well as legal questions, and makes the final judgment.

**Nonviolent sex offenses** — transporting, coercing, or enticing any individual (including minors) to go from one place to another in interstate or foreign commerce, in the District of Columbia, or in any territory or possession of the United States with the intent and purpose to engage in prostitution, or any sexual activity for which any person can be charged with a criminal offense (8 U.S.C. § 1328 and 18 U.S.C. §§ 1460, 1466, 2251-52, 2257, 2421 and 2423).

**Not convicted** — acquittal by bench or jury trial, mistrial, and dismissal (including nolle prosequi and deferred prosecution).

**Not guilty** — plea entered by the accused to a criminal charge. If the defendant refuses to plead, the court will enter a plea of not guilty. Also the form of a verdict in a criminal trial where the jury acquits the defendant.

**Offense** — violation of U.S. criminal law. In this *Compendium*, where more than 1 offense is charged, the offense with the greatest potential penalty is reported.

**Offense level** — under the Federal sentencing guidelines, a quantification of the relative seriousness of the offense of conviction and any offensespecific aggravating or mitigating factors. Guideline offense levels range from level 1 (the least serious offense) to level 43 (the most serious offense).

**Old law** — in this *Compendium*, defendants convicted and sentenced pursuant to laws applicable before the Sentencing Reform Act of 1984. (*See also,* "New law.")

Parole — period of supervision after release from custody before the expiration of sentence. The U.S. Parole Commission is empowered to grant. modify or revoke the parole of all Federal offenders. Pursuant to the Sentencing Reform Act of 1984, parole was abolished and defendants are reauired to serve the imposed sentence (less 54 days per year good-time for sentences greater than 1 year, but not life imprisonment), followed by a term of supervised release. Because of the number of Federal inmates sentenced under pre-Sentencing Reform provisions, parole is being phased out.

**Perjury** — a false material declaration under oath in any proceeding before or ancillary to any court or grand jury of the United States. Includes knowingly or willfully giving false evidence or swearing to false statements under oath or by any means procuring or instigating any person to commit perjury. This offense also includes any officers and employees of the Government listed under 13 U.S.C. §§ 21-25 who willfully or knowingly furnish, or cause to be furnished, any false information or statement (for example, 2 U.S.C. § 192; 13 U.S.C. § 213; 15 U.S.C. § 2614; 18 U.S.C. §§ 401, 402, 1504, 1506, 1508, 1510, 1512(b), 1513, and 1622; 28 U.S.C. § 1866(g); 42 U.S.C. § 5411; 43 U.S.C. § 104; and 49A U.S.C. §§ 1472 (m)(o)).

**Personal recognizance** — pretrial release condition in which the defendant promises to appear at trial and no financial conditions are required to be met.

**Petty offense** — a Class B misdemeanor, a Class C misdemeanor, or an infraction with fines as specified in 18 U.S.C. §§ 3571. (*See also*, "Misdemeanor" and "Infraction.") **Plea bargaining** — practice whereby a defendant in a criminal proceeding agrees to plead guilty to a charge in exchange for the prosecution's cooperation in securing a more lenient sentence or some other mitigation.

**Pornographic** — that which is of or pertaining to obscene literature; obscene, licentious. Material is pornographic or obscene if the average person, applying contemporary community standards, would find that the work taken as a whole appeals to the prurient interest; and if it depicts in a patently offensive way sexual conduct; and if the work taken as a whole lacks serious literary, artistic, political, or scientific value. (*See* Milla v. California, 113 U.S. 15 (1973).)

Possession — offense involving the possession of a controlled substance, acquiring a controlled substance by misrepresentation or fraud, attempting or conspiring to possess, or simple possession of a controlled substance in schedules I-V (as defined by 21 U.S.C. § 812). Includes possession of a controlled substance in schedule I or II, or a narcotic drug in schedule III or IV on board a vessel of the United States or vessels within custom waters of the United States, or by any citizen of the United States on board a vessel. Also, possessing any punch, die, plate, stone, or any other thing designed to reproduce the label upon any drug or container is an offense under this category. Distributing a small amount of marijuana for no remuneration is treated as simple possession and, therefore, is included in this offense category (for example, 21 U.S.C. §§ 829 (a)(b)(c), 841(a)(b)(d)(g), 842(a)(c), 843(a), 844(a), 846, 955, and 962).

**Postal laws** — offenses relating to the mail; pertaining to the post office.

**Presentence Investigation Report** (**PSR**) — following a presentence investigation, a report to the court prepared by the probation officer before the imposition of sentence, as required by law; unless the court finds that there is information in the record sufficient to enable the meaningful exercise of sentencing authority pursuant to 18 U.S.C. § 3553, and the court explains this finding on the record.

**Presentment** — an accusation initiated by the grand jury itself, and in effect, an instruction that an indictment be drawn.

**Pretrial diversion** — an agreement to defer (and possibly drop) prosecution conditioned on the defendant's good behavior and/or participation in programs (such as job training, counseling, education) during a stated period.

**Pretrial release** — the release of a defendant from custody, for all or part of the time, before or during prosecution. The defendant may be released either on personal recognizance or unsecured bond or on financial conditions. The category includes defendants released within 2 days after arrest and defendants who were initially detained but subsequently released after raising bail or having release conditions changed at a subsequent hearing.

**Pretrial revocation** — the decision to detain a defendant on pretrial release for violating conditions of release or committing a new crime.

**Preventive detention** — the detention of a defendant awaiting trial for the purpose of preventing further misconduct.

**Probation** — sentence imposed for commission of a crime whereby the convicted criminal offender is released into the community under the supervision of a probation officer in lieu of incarceration. An act of clemency available only to those found eligible by the court, probation offers a chance for reform and rehabilitation for the defendant. For this purpose, the defendant must agree to specified standards of conduct; violation of such standards subjects his liberty to revocation.

**Procedural termination** — a judgment based on the methods and mechanics of the legal process, including all the rules and laws governing that process. Procedural law is distinguished from "substantive" law, which involves the statutes and legal precedents upon which cases are tried and judgments made. See also, "Administrative case closure" and "Terminated on the merits".

**Property offenses, fraudulent** — property offenses involving the elements of deceit or intentional misrepresentation. Specifically includes embezzlement, fraud (excluding tax fraud), forgery, and counterfeiting.

Property offenses, non-fraudulent — violent offenses against property: burglary, larceny, motor vehicle theft, arson, transportation of stolen property, and other property offenses (destruction of property and trespassing). These offenses are termed "non-fraudulent" only for the purpose of distinguishing them from the category "Property offenses, fraudulent," above.

Property offenses, other — offenses that involve the destruction of property moving in interstate or foreign commerce in the possession of a common or contract carrier. Includes the malicious destruction of Government property, or injury to U.S. postal property such as mailboxes or mailbags. Trespassing on timber and Government lands is also included in this category of offenses (for example, 2 U.S.C. § 167(c)(g); 15 U.S.C. § 1281; 16 U.S.C. §§ 3, 45(d), 114, 121, 123, 152, 430(q), 433, 470, 478, 481, 551, and 605; 18 U.S.C. §§ 1164, 1361-62, 1364, 1852, 1854, 1856, 1858, 1860, 1863, 1864(c), and 2071(b); 40 U.S.C. §§ 193 (h)(q)(r)(s); 43 U.S.C. § 316; and 47 U.S.C. §§ 13 and 22).

# Public-order offenses,

**non-regulatory** — offenses concerning weapons; immigration; tax law violations (tax fraud); bribery; perjury; national defense; escape; racketeering and extortion; gambling; liquor; mailing or transporting of obscene materials; traffic; migratory birds; conspiracy, aiding and abetting, and jurisdictional offenses; and "other public-order offenses." These offenses are termed "non-regulatory" only for the purpose of distinguishing them from the category "Public-order offenses, regulatory" below.

Public-order offenses, other — violations of laws pertaining to bigamy, disorderly conduct on the U.S. Capitol grounds, civil disorder, and travel to incite to riot (*for example*, 18 U.S.C. §§ 228, 231, 1367, and 1385; 40 U.S.C. §§ 193(b)(d)(g)(o)(p); and 47 U.S.C. §§ 223(a)(b)). Included in "Public-order offenses, non-regulatory."

#### Public-order offenses,

**regulatory** — violations of regulatory laws and regulations in agriculture, antitrust, labor law, food and drug, motor carrier, and other regulatory offenses that are not specifically listed in the category "Public-order offenses, non-regulatory."

Racketeering and extortion — racketeering is demanding, soliciting, or receiving anything of value from the owner, proprietor or other person having a financial interest in a business, by means of a threat or promise, either express or implied. Extortion is the obtaining of money or property from another, without his consent, induced by the wrongful use of force or fear. This offense code covers using interstate or foreign commerce or any facility in interstate or foreign commerce to aid racketeering enterprises such as arson, bribery, gambling, liguor, narcotics, prostitution, and extortionate credit transactions; obtaining property or money from another, with his or her consent induced by actual or threatened force; violence, blackmail, or committing unlawful interference with employment or business; transmitting by interstate commerce or through the mail any threat to injure the property, the person, or the reputation of the addressee or of another; or kidnaping any person with intent to extort. Applies to officers or employees of the United States, or anyone representing himself or herself as such (for example, 18 U.S.C. §§ 831, 872, 874, 875(b)(d), 877, 878(b), 892, 894, 1365(d), 1952-53, 1955-60, 1962-63).

#### Release

**Extraordinary release** — unusual methods of prisoners exiting prison, such as death, commutation, and transfer to another facility.

**Standard release** — the usual way prisoners exit prison, including full-term sentence expirations, expirations with good time, mandatory releases, and releases to parole.

**Remand** — to send back. The act of an appellate court in sending a case back to the lower court for further action.

**Remove** — transfer from Federal court (usually to a State court).

**Restitution** — the action of restoring or giving back something to its proper owner, or making reparations to one for loss or injury previously inflicted.

**Reversal** — the act of an appellate court annulling a judgment of a lower court because of an error.

**Revocation** — termination of a probation, parole, or mandatory release order because of either a rule violation or a new offense, and forcing the offender to begin or continue serving his or her sentence.

**Robbery** — taking anything of value from the person or presence of another by force or by intimidation, within the special maritime and territorial jurisdiction of the United States (18 U.S.C. §§ 7). Includes robbery of bank property, U.S. postal property, or personal property of the United States. Also, assaulting or putting the life of any person in jeopardy by the use of a dangerous weapon while committing or attempting to commit such robbery (*for example*, 18 U.S.C. §§ 1661, 1991, 2112, 2113(c) (d), 2114, 2116, and 2118(a)).

**Rule 20 transfer** — upon petition by a defendant, a transfer of proceedings to the district in which the defendant is arrested, when the defendant is arrested, held, or present in a district other than that in which an indictment or information is pending against him. In this case, the defendant may state

in writing a wish to plead guilty or nolo contendere, to waive trial in the district in which the indictment or information is pending, and to consent to the disposition of the case in the district in which the defendant was arrested (Fed. R. Crim. P. 20).

**Rule 40 transfer** — upon petition by the U.S. attorney, commitment to another district; transfer proceedings of a defendant arrested in a district for an alleged offense committed in the another district (Fed. R. Crim. P. 40).

Sentence — sanction imposed on a convicted offender. For sentences to incarceration, the maximum time the offender may be held in custody is reported. (*See also*, "Split sentence," "Mixed sentence," "Indeterminate sentence," and "Mandatory sentence.")

Sentencing Guidelines (Federal) guidelines established by the United States Sentencing Commission to be followed by the Federal courts in the sentencing of those convicted of Federal offenses. Established pursuant to the Sentencing Reform Act of 1984, the sentencing guidelines prescribe a range of sentences for each class of convicted persons as determined by categories of offense behavior and offender characteristics.

**Sexual abuse** — rape, assault with intent to commit rape, and carnal knowledge of a female under 16 who is not one's wife, within the territorial and special maritime jurisdictions of the United States as defined in 18 U.S.C. § 7 (*for example,* 22D U.S.C. § 2801). Also includes cases of sexual abuse, including of a minor (18 U.S.C. §§ 2241(a) (c), 2242(2)(B), and 2243) and in Federal prisons (18 U.S.C. § 2244(a)).

**Shock incarceration** — an intense confinement program, consisting of a highly regimented schedule that provides the strict discipline, physical training, hard labor, drill, and ceremony characteristic of military basic training.

Special maritime and territorial jurisdiction — areas of Federal jurisdiction outside the jurisdiction of any State, including (1) the high seas, Great Lakes, and connecting waterways; (2) Federal lands; and (3) U.S.-owned aircraft in flight over the high seas (18 U.S.C. § 7).

**Split sentence** — *See*, "Mixed sentence."

**Stale** — the case/matter is too old to support successful prosecution.

**Substantial assistance** — a form of cooperation with the government in which the defendant provides the government with information, testimony, or other assistance relating to the criminal activities of other persons in exchange for a sentence reduction. Substantial assistance provides the only mechanism for judges to impose a sentence below an applicable mandatory sentence (U.S.S.G. 5K1.1 as codified at 18 U.S.C. § 3553(e)).

**Supervised release** — under the Sentencing Reform Act of 1984, a form of post-imprisonment supervision to be imposed by the court as a part of the sentence of imprisonment at the time of initial sentencing. Unlike parole, a term of supervised release does not replace a portion of the sentence of imprisonment, but rather is an order of supervision in addition to any term of imprisonment imposed by the court (compare also with probation).

**Surety bond** — an agreement by the defendant as a condition of his or her release that requires a third party (usually a bail bondsman) to promise to pay the full bail amount in the event that the defendant fails to appear.

**Suspect** — a person who is under investigation or interrogation as a likely perpetrator of a specific criminal offense.

**Tax law violations** — tax fraud offenses such as income tax evasion and fraud; counterfeiting any stamps with intent to defraud the collection or payment of tax; willfully failing to collect or pay tax; failure to obey summons to produce any papers concerning taxes; failing to furnish receipts for employees of tax withheld; failing to furnish information relating to certain trusts, annuity, and bond purchase plans; putting fraudulent or false statements on tax returns; and not obtaining a license for a business that makes a profit from foreign items. Also included in this offense category are violations of excise and wagering tax laws and any other laws listed below from the Internal Revenue Service Code (for example, 26 U.S.C. §§ 3402, 4412, 5751, 5762(a1), 6047(a)(c), 6331, 6420(e2), 6674, 7121, 7201, 7203(c), 7204, 7206(a)(c), 7208(a)(c), 7210, 7213(b), (d), 7214(b), 7216, 7232, 7513, 7602, and 7604(b)).

**Technical violation** — failure to comply with any of the conditions of pretrial release, probation, or parole, excluding alleged new criminal activity. May result in revocation of release status. Examples of conditions that may be imposed and then violated include remaining within a specified jurisdiction or appearing at specified intervals for drug tests.

**Terminated on the merits** — a judgment made after consideration of the substantive as distinguished from procedural issues in a case. See also, "Procedural termination".

**Termination** — at the pretrial services stage: execution of sentence, acquittal, dismissal, diversion, or fugitive status; in the U.S. district court: conviction, acquittal, or dismissal; and at probation or supervised release: the removal of a person from supervision either for successful completion of the term of supervision or as the result of a revocation.

Threats against the President knowingly and willfully depositing in the mail, at any post office, or by any letter carrier a letter, paper, writing, print, missive, or document containing any threat to take the life of or to inflict bodily harm upon the President, Vice President, or any other officer in order of succession to the Presidency. Knowingly and willfully making such threats in any way to the abovenamed people (18 U.S.C. § 871). **Time served** — the portion of the imposed sentence that was spent in prison, from the prisoner's arrival into jurisdiction of the Bureau of Prisons until release from prison, plus any jail time served and credited. For prisoners serving concurrent sentences, time served may exceed the longest single sentence imposed.

**Traffic offenses** — driving while intoxicated, or any moving or parking violations on Federal lands (*for example,* 40 U.S.C. § 212(b)).

Trafficking — knowingly and intentionally importing or exporting any controlled substance in schedule I, II, III, IV, or V (as defined by 21 U.S.C. § 812). Includes manufacturing, distributing, dispensing, selling, or possessing with intent to manufacture, distribute, or sell a controlled substance or a counterfeit substance; exporting any controlled substance in schedules I-V; manufacturing or distributing a controlled substance in schedule I or II for purposes of unlawful importation: or making or distributing any punch, die, plate, stone, or any other thing designed to reproduce the label upon any drug or container. or removing or obliterating the label or symbol of any drug or container. Also includes knowingly opening, maintaining or managing any place for the purpose of manufacturing, distributing, or using any controlled substance (for example, 19 U.S.C. § 1590; 21 U.S.C. §§ 333(e), 825(a)-(d), 830(a), 841(a)-(b)(d)(e)(g), 842(a), 843(a)(b),845, 846, 848, 854, 856, 858, 859(a)(b), 860(a), 861(c)(f), 952(a)(b), 953(a)(e), 957, 959, 960(a)(b)(d), 961, 962, and 963; and 46A U.S.C. §§ 1903(g) and (j)).

**Transportation** — violations of the Federal statutes relating to the Motor Carrier Act, which regulates (routes, rates) motor carriers of freight and passengers in interstate commerce.

#### Transportation of stolen property — transporting, selling, or receiving stolen goods, stolen securities, stolen moneys, stolen cattle, fraudulent State tax stamps, or articles used in coun-

terfeiting, if the above articles or

goods involve or constitute interstate or foreign commerce (18 U.S.C. §§ 2315, 2317).

**Trial conviction** — conviction by judge or jury after trial.

True bill — an indictment.

**United States** — includes the outlying territories (Guam, Puerto Rico, Northern Marianas Islands, and the U.S. Virgin Islands) and the territory occupied by the 50 States and the District of Columbia.

**U.S. attorneys** — all United States attorneys. Prosecutorial data in this *Compendium* come from the Central System and Central Charge Files of the Executive Office for U.S. Attorneys.

**Unsecured bond** — an agreement by the defendant as a condition of his or her release in which the defendant agrees to pay full bond amount in the event of nonappearance at trial, but is not required to post security as a condition to release.

Violation (of pretrial release, probation, or parole) — allegation of a new crime or a technical violation while on pretrial release, probation, or parole.

Violent offenses — threatening, attempting, or actually using physical force against a person. Includes murder, negligent manslaughter, assault, robbery, sexual abuse, kidnaping, and threats against the President. (*See also*, specific offenses for citations.)

**Warrant** — an order (writ) of a court that directs a law enforcement officer to arrest and bring a person before the judge, such as those charged with a crime, escaped Federal prisoners, or probation, parole, or bond default violators.

Warrant clearance or execution refers to the closing of a fugitive investigation. Warrants can be cleared or executed in many ways, such as with the arrest or surrender of a fugitive, dismissed by the court, or when a detainer is lodged against a fugitive already in custody (see Detainer). **Warrant initiation** — refers to the opening of a fugitive investigation upon receipt of a warrant.

Weapons violations — violations of any of the provisions of 18 U.S.C. §§ 922 and 923 concerning the manufacturing, importing, possessing, receiving, and licensing of firearms and ammunition. Includes manufacturing, selling, possessing, or transporting (within any territory or possession of the United States, within Indian country, or within the special maritime and territorial jurisdiction of the United States) (18 U.S.C. §§ 7) any switchblade knife; or making, receiving, possessing, or transporting a firearm not registered in the National Firearms Registration Transfer Record. Also, engaging in importing, manufacturing, or dealing in firearms if not registered with the secretary in the Internal Revenue Service District in which the business is conducted or not having paid a special occupational tax. In addition, this code covers cases where in a crime of violence or drug trafficking enhanced punishment is handed down when committed with a deadly weapon

(for example, 15 U.S.C. § 1242; 18 U.S.C. §§ 922(a)(c)(e)(g)(i)(k)(m)(n) (q), 923, 924(a)(c)(f)(h) and 930; 26 U.S.C. §§ 5801, 5811, 5821, 5841, 5843, 5851, and 5861(b)(d)(h)(j)(l); 40 U.S.C. § 193f(a); and 49A U.S.C. § 1472(q)).

**Wildlife offenses** — violations of Federal law enacted to protect endangered or threatened species, as well as migratory birds. The Endangered Species Act (16 U.S.C. §1531(b)) makes it unlawful for any person to take, import, sell or ship endangered or threatened wildlife, and the Migratory Bird Treaty Act (16 U.S.C. §§ 703) protects migratory birds. The Lacey Act (16 U.S.C. § 3372) prohibits the trade in illegally taken fish and wildlife.