

**Bureau of Justice Statistics** 

# National Census of Victim Service Providers: Data, Resources, and Implications for Practitioners

Rachel E. Morgan, PhD | BJ S Project Manager Ashley Russell, PhD | OVC Performance Management Coordinator

March 8, 2023



## **Opening Remarks**



**Kristina Rose** Director Office for Victims of Crime

## Alex Piquero, PhD

Director Bureau of Justice Statistics







## Webinar Agenda

- Presentation
  - BJS and OVC Partnership
  - Goals and importance of BJS' Victim Services Statistical Research Program (VSSRP)
  - National *Census* of Victim Service Providers (NCVSP)
    - 2017 NCVSP interactive maps demonstration
    - Update on 2023 NCVSP
  - Implications and uses for victim service providers (VSP) field and practitioners
- Q&A





## **BJS & OVC Partnership**

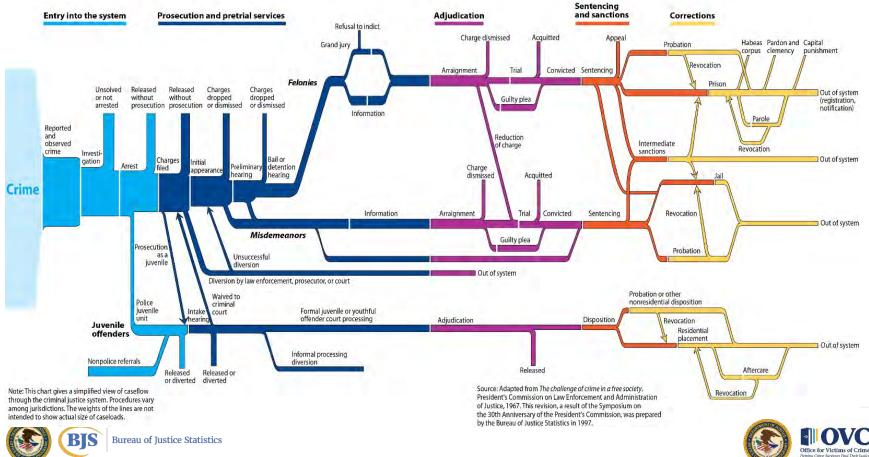
## The Bureau of Justice Statistics

- The Bureau of Justice Statistics (BJS) is one of 13 principal statistical agencies housed in the U.S. government. Each of these 13 agencies has statistical activities as their core mission.
- BJS's mission is to collect, analyze, publish, and disseminate information on crime, criminal offenders, victims of crime, and the operation of justice systems at all levels of government.
- BJS also provides financial and technical support to state, local, and tribal governments to improve both their statistical capabilities and the quality and utility of their criminal history records.





## **BJS and the Criminal Justice System**



## The Office for Victims of Crime

- The Victims of Crime Act (VOCA) created by Congress in 1984 to provide federal support to state and local programs that assist victims of crime. VOCA uses non taxpayer money from the Crime Victims Fund (CVF) for programs that serve victims of crime, including state -formula victim assistance and compensation grants.
- VOCA created the Crime Victims Fund a special fund within the Treasury consisting of non -tax revenue (mostly fines, penalties, and bond forfeitures from convicted federal criminals).

(See: <u>https://ovc.ojp.gov/about/crime -victims -fund</u>.)

 Creation of the Office for Victims of Crime – the passage of VOCA also created the Office for Victims of Crime (OVC), which are charged with administering the Crime Victims Fund.





## What does OVC do?

- With CVF funding, OVC manages-
  - State formula grants to victim assistance and compensation programs.
  - Discretionary grant programs that provide direct services, training and technical assistance, and implement national -scope demonstration projects.
  - The largest anti-trafficking portfolio across the federal government.
  - A dedicated Tribal Set-Aside funding stream to enhance victim services for AI/AN communities.
  - Partnerships with dozens of federal agencies to support their crime victim service efforts.
  - Training and technical assistance to build the capacity of the victim services field.





## **BJS & OVC Partnership Goals**

- 1. Establish and strengthen data collections on VSPs
- 2. Expand knowledge of VSPs across the criminal justice system
- 3. Collect data on victimization and the use of VSPs through the National Crime Victimization Survey (NCVS)





Overarching goals and importance of BJS' Victim Services Statistical Research Program

## Victim Services Statistical Research Program (VSSRP)

- Build knowledge about victim service provisions across the criminal justice system
- Improve understanding of help-seeking and access to services among victims of crime and abuse
- To date, the VSSRP includes 2 data collections specifically focused on gathering information directly from VSPs
  - 2017 National *Census* of Victim Service Providers (NCVSP)
  - 2019 National *Survey* of Victim Service Providers (NSVSP)





## Value of collecting data from VSPs

• Multiple perspectives on victim service provision are critical to understanding whether the field can meet victims' needs.

Victims can tell us if they needed, accessed, or received services.

<u>Victim service providers</u> can provide information about who they serve, who they weren't able to serve, and whether VSPs are sufficiently staffed, funded, trained, and resourced to meet victims' needs.

The Census and Survey of VSPs provide the first ever national data on the VSP field!





## Victim Services Statistical Research Program

#### **Victim Perspective**

VSSRP

National Crime Victimization Survey

#### **Current Items**

 Did you (or someone in your household) receive any help or advice from any office or agency—other than the police—that deals with victims of crime?

Was that a government or private agency?

#### **Testing New Items**

- Informal help seeking
- Whether victims do or do not receive formal services
- Types of services received (e.g., hotline, legal services, or housing)
- How satisfied victims were with services received
- Why services were not received for those who sought but did not receive services
- Reasons for not seeking services when the victim wanted services

#### **Victim Service Provider Perspective**

National Census of Victim Service NCX Providers

#### **Brief Survey for All VSPs**

- Type of VSP
- Services provided
  Funding of VSPs
- Funding of VSPS

National Survey of Victim Service Providers

#### **Detailed Survey for a Sample of VSPs**

- Victims served and victim characteristics
- Services provided by VSPs
- Referrals to VSPs
- Staffing at VSPs

#### Items on Other BJS Surveys

- Census of State and Local Law Enforcement Agencies (CSLLEA)
- National Survey of Prosecutors (NSP)
- National Survey of Tribal Court Systems (NSTCS)
- Census of Medical Examiners and Coroners (ME/C) Offices
- Census of State and Federal Adult Correctional Facilities (CCF)





of Vi Prov

NO YOF

### Providers

2017 National *Census*of Victim Service Providers

## **2017 NCVSP**

- Developed a roster of all VSPs across the country
- Conducted a pilot test to determine the quality of the roster and test survey instrument
- From October 2016 July 2017, conducted a census of the field to examine basic characteristics of VSPs
- Cleaned the roster (deleted duplicate organizations, organizations not providing services, missing data on key census items)
- Final product was a comprehensive, up-to-date, and descriptive roster of VSPs that could serve as a sampling frame for future VSP surveys





## **2017 NCVSP**

- BJS published Victim Service Providers in the United States, 2017 analyzing the census data, which includes
  - Number of VSPs by type of organization
  - Map of VSPs by location
  - Map of VSPs per 100,000 residents
- Data file and codebook archived through the National Archive of Criminal Justice Data for public download (study # 37518)
  - <u>https://www.icpsr.umich.edu/NACJD</u>

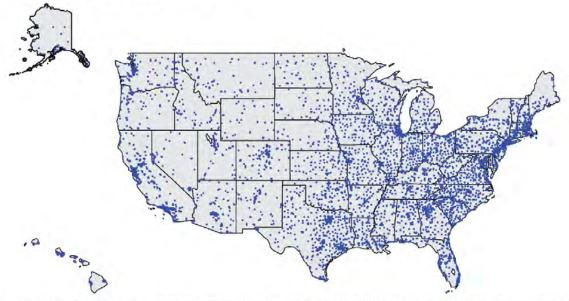
viders in the	NC	CJ 2526
viders in the		
er Warnken, J.D., L.L.M., BIS and OVC	C Visiting F	ellow
TABLE 1 Victim service providers, by type of organizatio 2017		
Type of organization	Number	Perce
		100
		45.1
		43.4
		15.5
Othera	1,191	9.8
	358	2.9
Tribalb	262	21
University or college campus/educational	245	2.0
Informal	179	1.5
		1.1
		1.7
District of Columbia. Excludes VSPs within the U.S. military.		
<sup>a</sup> Includes juvenile justice facilities, offender co	ustody and su	pervisio
organizations, social services, and other gove	rnmental age	ncies.
organizations, advocacy programs, coalitions, social services, and d		
	teer, grassme	ats
or survivor networks: or other programs not fi	ormally part o	fa
		vidare
		inicia)
<sup>e</sup> Includes non-responding VSPs that could no		ed based
	onnur of Victo	m Consis
Providers, 2017.	and a second second	
About 2% of VSPs were located	in tribal	
	ar arreat	
or college campuses or in other of	ducationa	1
institutions.		
	TABLE 1      Victim service providers, by typ 2017      Total      Total      Resource of caustization      Total      Proceeding of this based      Governmental      Brancotori officits based      Governmental      Proceeding of the second	Utclim service providers, by type of organ 2017        Total      Number Total        Total      12139        Rescutz's office      12239        Rescutz's office      2220        Law enforcement agency      1380        Cheel      1,191        Hospital/medicalemengency      333        Unknown      121        Mark of the state state of the





# Nearly a quarter (23%) of VSPs were in the four largest states (California, Texas, Florida, and New York)

Victim service providers, by location, 2017



Note: Includes victim service providers (VSPs) in the 50 states and the District of Columbia. Excludes VSPs within the U.S. military. See appendix table 1 for estimates.

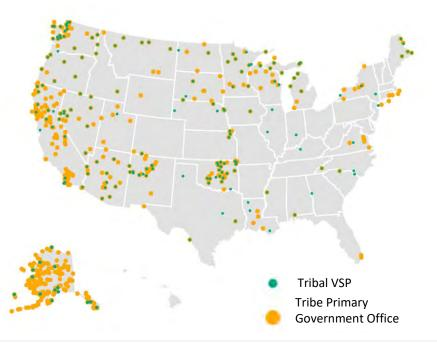
Source: Bureau of Justice Statistics, National Census of Victim Service Providers, 2017.





## VSP collections offer new perspectives on services for hard-to-reach victim populations

• This example shows tribal VSPs mapped with federally recognized tribes at the county level.

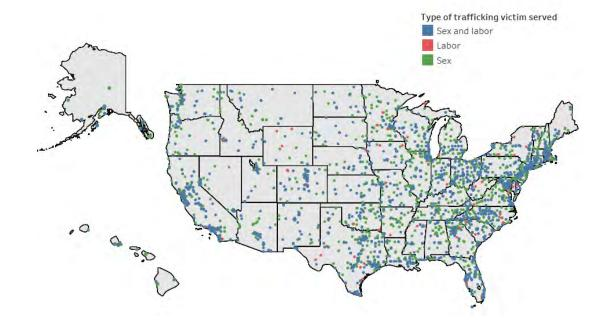






## VSP collections offer new perspectives on services for hard-to-reach victim populations

 This example shows VSPs that reported they served at least one victim of sex and labor, labor only, or sex only trafficking.







# Demonstration of 2017 NCVSP interactive maps

## 2023 NCVSP

## **2023 NCVSP**

- Cooperative agreement with project team consisting of -
  - Justice Research and Statistics Association (JRSA)
  - Westat
  - National Association for Victim Assistance (NOVA)
- Project kickoff in February 2022



NATIONAL CENSUS OF VICTIM SERVICE PROVIDERS





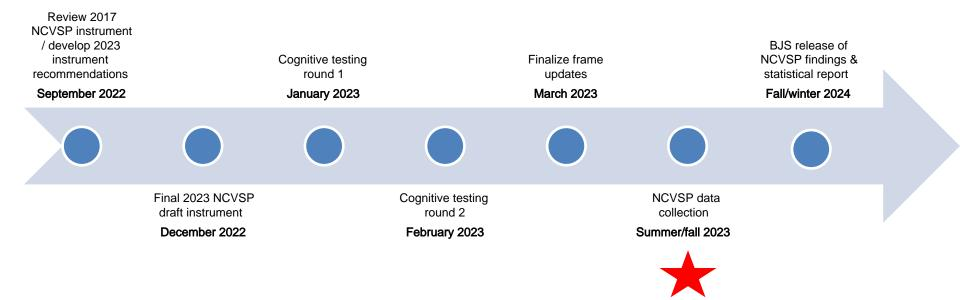
## BJS Goals for the 2023 NCVSP

- 1. Refresh and build upon the 2017 NCVSP frame
  - We know there have been significant changes in VSP operations during these years
  - We will build on the strong foundation created with the first administration
- 2. Improve what did not work as intended, while maintaining comparability between 2017 to 2023 Census
  - We will focus on revising the survey items with low quality data and poor item performance
- 3. Produce a high quality and accurate frame that can be used to sample VSPs in the next NSVSP





## 2023 NCVSP Project Timeline







## For more NCVSP information and updates

- Victim Services Statistical Research Program page <u>https://bjs.ojp.gov/programs/vssrp</u>
- Subscribe to JustStats
  <u>https://bjs.ojp.gov/subscribe</u>
- 2017 Census Data File and Documentation (study # 37518) <u>https://icpsr.umich.edu/NACJD</u>

\*We encourage your organization to complete the 2023 NCVSP when you are contacted by our project team later this year!





Implications and uses for VSP field and practitioners

## Implications for the Field

- <u>Census Data</u> can be used as a tool by organizations to better understand:
  - Where service providers are located and gaps in service providers within the state, by type of provider
    - Are there areas in the state that lack victim service providers in general or specific types of providers?
  - Distribution of victims seeking services and general information on types of victims served
    - How does this align with other crime and victimization rates in your area?
  - Distribution of services in your local area
    - Potential for partnerships with other organizations to increase referrals to meet the needs of victims.
- Data driven decision making
  - In addition to the census data, there are several publications and resources that BJS provides based off the census and other data that can help support your organization to make data driven decisions in programming and in funding
- OVC Grant Funding Distribution
  - With the updated Census data, OVC can get a better understanding of how much of the VSP field is accessing funding and where there are gaps to be filled.





## Participate in the 2023 Census!

- The Census data is only as good as the information we are able to collect from the field
- Make sure to opt in to the OVC Directory
  - The Directory of Crime Victim Services helps users locate victim services in the United States and other countries





# Thank you!

#### Rachel E. Morgan, PhD | BJS Project Manager <u>Rachel.Morgan@usdoj.gov</u>

Ashley Russell, PhD | OVC Performance Management Coordinator <u>Ashley.R.Ellis@usdoj.gov</u>



810 Seventh Street, NW, Washington, DC 20531 | Phone: +1 (202) 307-0765 | bjs.ojp.gov

# **Q&A Session**

## Please type your questions into <u>Q&A</u> selecting <u>All Panelists</u>



